Leeway Inc.

New Haven, CT

Connecticut Dept of Mental Health and Addiction Services
Provider Quality Dashboard

Reporting Period: July 2017 - September 2017 (Data as of Dec 13, 2017)

Provider Activity





Clients by Level of Care

Program Type	Level of Care Type	#	%
Mental Health			
	Case Management	34	100.0%

Consumer Satisfaction Survey (Based on 33 FY17 Surveys)



Client Demographics

Age	#	%	Sta	te Avg	Gender	7	ė o	6	State Avg
18-25	3	9%		11%	Male	2	659	6	58%
26-34	6	18%		22%	Female 📙	13	359	6	41%
35-44	1	3%	•	19%	Transgender				0%
45-54	10	29%		22%					
55-64	10	29%		19%					
65+	4	12%		6%	Race	7	£ 0	6	State Avg
					Black/African American	2:	2 659	6	1 6%
Ethnicity	#	%	State	e Avg	White/Caucasian 📙 📗	!	269	6	▼ 65%
Non-Hispanic	30	88%	_	74%	Other		3 99	6	13%
Hisp-Puerto Rican	2	6%		13%	Am. Indian/Native Alaskan				1%
Hispanic-Mexican	1	3%		1%	Asian				1%
Hispanic-Other	1	3%		7%	Multiple Races				1%
	1	3 /0			Hawaiian/Other Pacific Islander				0%
Hispanic-Cuban				0%	Unknown				3%
Unknown				6%					
Unique Clients									

451 Putnm Next Stp Dv 2 931555

Leeway Inc.

Mental Health - Case Management - Supportive Housing - Development

Connecticut Dept of Mental Health and Addiction Services Program Quality Dashboard

Reporting Period: July 2017 - September 2017 (Data as of Dec 13, 2017)

Program Activity

Measure	Actual	1 Yr Ago	Variance %	
Unique Clients	16	18	-11%	•
Admits	-	1	-100%	•
Discharges	-	2	-100%	•
Service Hours	255	502	-49%	•

Recovery

1	Clients Receiving Services		16	100%	90%	89%	10%	
		Actual % vs Goal %	Actual	Actual %	Goal %	State Avg	Actual vs Goal	
	Service Utilization							
√	Stable Living Situation		16	100%	85%	89%	15%	^
	National Recovery Measures (NOMS)	Actual % vs Goal %	Actual	Actual %	Goal %	State Avg	Actual vs Goal	

Data Submission Quality

Data Entry	Actual	State Avg
√ Valid NOMS Data	100%	99%
On-Time Periodic	Actual	State Avg
√ 6 Month Updates	93%	79%

	Jul	Aug	Sep	% Months Submitted							
Admissions				0%							
Discharges				0%							
Services				100%							
	1 or more Records Submitted to DMHAS										



^{*} State Avg based on 53 Active Supportive Housing – Development Programs

Leeway Welton 552

Leeway Inc.

Mental Health - Case Management - Supportive Housing - Development

Connecticut Dept of Mental Health and Addiction Services Program Quality Dashboard

Reporting Period: July 2017 - September 2017 (Data as of Dec 13, 2017)

Program Activity

Measure	Actual	1 Yr Ago	Variance %
Unique Clients	4	5	-20% ▼
Admits	-	-	
Discharges	-	-	
Service Hours	106	150	-30% ▼

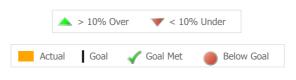
Recovery

1	Clients Receiving Services		4	100%	90%	89%	10%
		Actual % vs Goal %	Actual	Actual %	Goal %	State Avg	Actual vs Goal
	Service Utilization						
\	Stable Living Situation		4	100%	85%	89%	15%
	National Recovery Measures (NOMS)	Actual % vs Goal %	Actual	Actual %	Goal %	State Avg	Actual vs Goal

Data Submission Quality

Data Entry	Actual	State Avg
√ Valid NOMS Data	100%	99%
On-Time Periodic	Actual	State Avg
6 Month Updates	100%	79%

	J	ul Aug	j Sep	% Months Submitted						
Admissions				0%						
Discharges				0%						
Services				100%						
	1 or more Records Submitted to DMHAS									



^{*} State Avg based on 53 Active Supportive Housing – Development Programs

Next Steps SupportiveHsg931551

Leeway Inc.

Mental Health - Case Management - Supportive Housing - Development

Connecticut Dept of Mental Health and Addiction Services Program Quality Dashboard

Reporting Period: July 2017 - September 2017 (Data as of Dec 13, 2017)

Program Activity

Measure	Actual	1 Yr Ago	Variance %	
Unique Clients	9	8	13%	•
Admits	-	1	-100%	•
Discharges	-	-		
Service Hours	118	118	0%	

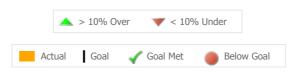
Recovery

	National Recovery Measures (NOMS)	Actual % vs Goal %	Actual	Actual %	Goal %	State Avg	Actual vs Goal	
\	Stable Living Situation		9	100%	85%	89%	15%	4
	Service Utilization							
		Actual % vs Goal %	Actual	Actual %	Goal %	State Avg	Actual vs Goal	
	Clients Receiving Services		9	100%	90%	89%	10%	

Data Submission Quality

	Data Entry	Actual	State Avg
V	Valid NOMS Data	100%	99%
	On-Time Periodic	Actual	State Avg
	6 Month Updates	100%	79%

	Ju	l Aug	Sep	% Months Submitted	
Admissions				0%	
Discharges				0%	
Services				100%	
1 or more Records Submitted to DMHAS					



^{*} State Avg based on 53 Active Supportive Housing – Development Programs

Pilots Housing CaseMgmt931-290

Leeway Inc.

Mental Health - Case Management - Supportive Housing - Scattered Site

Connecticut Dept of Mental Health and Addiction Services Program Quality Dashboard

Reporting Period: July 2017 - September 2017 (Data as of Dec 13, 2017)

Program Activity

Measure	Actual	1 Yr Ago	Variance %
Unique Clients	5	5	0%
Admits	-	-	
Discharges	-	-	
Service Hours	36	89	-59%

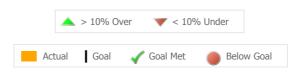
Recovery

1	Clients Receiving Services		5	100%	90%	92%	10%	
		Actual % vs Goal %	Actual	Actual %	Goal %	State Avg	Actual vs Goal	
	Service Utilization							
√	Stable Living Situation		5	100%	85%	87%	15%	_
	National Recovery Measures (NOMS)	Actual % vs Goal %	Actual	Actual %	Goal %	State Avg	Actual vs Goal	

Data Submission Quality

Data Entry	Actual	State Avg
Valid NOMS Data	100%	99%
On-Time Periodic	Actual	State Avg
6 Month Updates	100%	86%

	Jul	Aug	Sep	% Months Submitted	
Admissions				0%	
Discharges				0%	
Services				100%	
	1 or mo	ore Recor	ds Subr	mitted to DMHAS	



^{*} State Avg based on 69 Active Supportive Housing – Scattered Site Programs