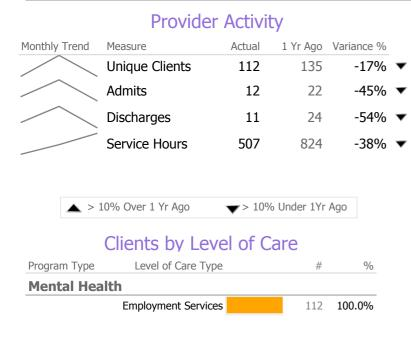
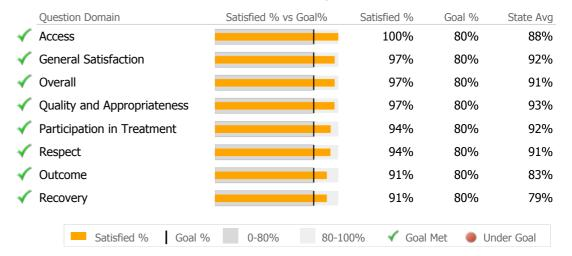
Kuhn Employment Opportunities Inc. Meriden, CT

Reporting Period: July 2017 - September 2017 (Data as of Dec 13, 2017)



Consumer Satisfaction Survey (Based on 33 FY17 Surveys)



Client Demographics

Age	#	%	State Avg	Gender	#	%	State Avg
18-25	3	3%	11%	Male 🔜	63	56%	58%
26-34	21	19%	22%	Female	49	44%	41%
35-44	27	24%	19%	Transgender			0%
45-54	28	25%	22%				
55-64	28	25%	19%				
65+	4	4%	6%	Race	#	%	State Avg
				White/Caucasian	89	79%	▲ 65%
Ethnicity	#	%	State Avg	Black/African American	18	16%	16%
Non-Hispanic	104	93%	▲ 74%	Other	3	3%	13%
Unknown	4	4%	6%	Asian	2	2%	1%
Hispanic-Other	2	2%	7%	Am. Indian/Native Alaskan			1%
Hisp-Puerto Rican	2	2%	▼ 13%	Multiple Races			1%
	2	270		Hawaiian/Other Pacific Islander			0%
Hispanic-Cuban			0%	Unknown			3%
Hispanic-Mexican			1%				
	Unique C	lients	State Avg	▲ > 10% Over State Avg ▼	> 10% L	nder S	tate Avg

Supported Employment 370270

Kuhn Employment Opportunities Inc.

Mental Health - Employment Services - Employment Services

Connecticut Dept of Mental Health and Addiction Services

Program Quality Dashboard

Reporting Period: July 2017 - September 2017 (Data as of Dec 13, 2017)

Program Activity

Measure	Actual	1 Yr Ago	Variance %	
Unique Clients	100	126	-21%	•
Admits	11	21	-48%	▼
Discharges	11	24	-54%	▼
Service Hours	453	777	-42%	•

Data Submission Quality

	Data Entry	Actual	State Avg
\checkmark	Valid NOMS Data	100%	96%
	On-Time Periodic	Actual	State Avg
\checkmark	6 Month Updates	100%	95%
v			

Data Submitted to DMHAS by Month

	Jui	Aug	Sep	% Months Submitted				
Admission	5			100%				
Discharge	6			100%				
Services				100%				
	1 or more Records Submitted to DMHAS							

Recovery

National Recovery Measures (NOMS)	Actual % vs Goal %	Actual	Actual %	Goal %	State Avg	Actual vs Goal
Employed		32	32%	35%	44%	-3%
Service Utilization						
	Actual % vs Goal %	Actual	Actual %	Goal %	State Avg	Actual vs Goal
Clients Receiving Services		67	75%	90%	94%	-15%

	> 10% 0	ver 🔻 < 100	% Under	
Actual	Goal	🞻 Goal Met	Belov	w Goal

* State Avg based on 41 Active Employment Services Programs

Voc Mentor Program 307-272

Kuhn Employment Opportunities Inc.

Mental Health - Employment Services - Employment Services

Connecticut Dept of Mental Health and Addiction Services

Program Quality Dashboard

Reporting Period: July 2017 - September 2017 (Data as of Dec 13, 2017)

Program Activity

Measure	Actual	1 Yr Ago	Variance %	
Unique Clients	12	10	20% 🔺	
Admits	1	1	0%	
Discharges	-	-		
Service Hours	55	47	16% 🔺	

Recovery

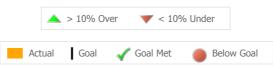
	National Recovery Measures (NOMS)	Actual % vs Goal %	Actual	Actual %	Goal %	State Avg	Actual vs Goal	
\checkmark	Employed		12	100%	35%	44%	65%	
	Service Utilization							
		Actual % vs Goal %	Actual	Actual %	Goal %	State Avg	Actual vs Goal	
\checkmark	Clients Receiving Services		12	100%	90%	94%	10%	

Data Submission Quality

	Data Entry	Actual	State Avg
\checkmark	Valid NOMS Data	100%	96%
	On-Time Periodic	Actual	State Avg
	6 Month Updates	0%	95%

Data Submitted to Sep DMHAS by Month





* State Avg based on 41 Active Employment Services Programs