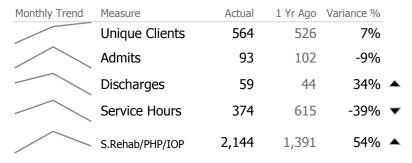
Connecticut Dept of Mental Health and Addiction Services Provider Quality Dashboard

Reporting Period: July 2017 - September 2017 (Data as of Dec 13, 2017)

Provider Activity





Clients by Level of Care

Program Type	Level of Care Type	#	%
Mental Heal	th		
	Social Rehabilitation	475	80.8%
	Case Management	28	4.8%
Addiction			
	Outpatient	59	10.0%
	IOP	26	4.4%

Consumer Satisfaction Survey (Based on 107 FY17 Surveys)



Client Demographics

Age	#	%	State Avg	Gender	#	%	State Avg
18-25	34	6%	11%	Male	346	62%	58%
26-34	93	17%	22%	Female 🔀	214	38%	41%
35-44	86	16%	19%	Transgender			0%
45-54	167	30%	22%				
55-64	146	26%	19%				
65+	27	5%	6%	Race	#	%	State Avg
				Black/African American	227	40%	16%
Ethnicity	#	%	State Avg	White/Caucasian 📙 📗	189	34%	▼ 65%
Non-Hispanic	362	64%	74%	Other	90	16%	13%
Hisp-Puerto Rican	72	13%	13%	Unknown	39	7%	3%
Hispanic-Other	69	12%	7%	Multiple Races	9	2%	1%
Unknown	42	7%	6%	Am. Indian/Native Alaskan	6	1%	1%
•				Asian	2	0%	1%
Hispanic-Mexican	14	2%	1%	Hawaiian/Other Pacific Islander	2	0%	0%
Hispanic-Cuban	5	1%	0%				
	Unique C	lients	State Avg	▲ > 10% Over State Avg	′ > 10% L	Jnder S	tate Avg

Early Intervention 291

Family and Childrens Agency Inc

Addiction - Outpatient - Standard Outpatient

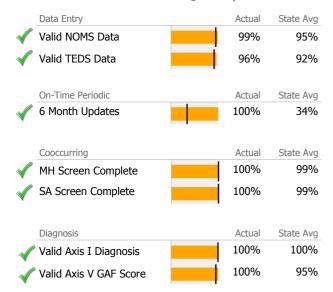
Connecticut Dept of Mental Health and Addiction Services Program Quality Dashboard

Reporting Period: July 2017 - September 2017 (Data as of Dec 13, 2017)

Program Activity

Measure	Actual	1 Yr Ago	Variance %	
Unique Clients	59	51	16%	•
Admits	23	22	5%	
Discharges	32	20	60%	•
Service Hours	258	330	-22%	•

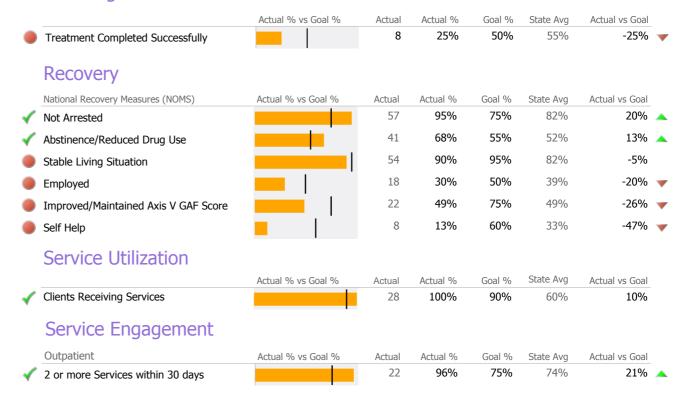
Data Submission Quality



Data Submitted to DMHAS by Month

	Jul	Aug	Sep	% Months Submitted
Admissions				100%
Discharges				100%
Services				100%
	1 or mo	re Recor	ds Subr	mitted to DMHAS

Discharge Outcomes





^{*} State Avg based on 113 Active Standard Outpatient Programs

Hmls Outrch/CM 105294

Family and Childrens Agency Inc

Mental Health - Case Management - Outreach & Engagement

Connecticut Dept of Mental Health and Addiction Services Program Quality Dashboard

Reporting Period: July 2017 - September 2017 (Data as of Dec 13, 2017)

Program Activity

Measure	Actual	1 Yr Ago	Variance %	
Unique Clients	19	25	-24%	•
Admits	5	8	-38%	•
Discharges	5	9	-44%	•
Service Hours	23	62	-63%	•

Service Engagement



Data Submitted to DMHAS by Month

	Jul	Aug	Sep	% Months Submitted
Admissions				67%
Discharges				100%
Services				100%
	1 or mo	ore Recor	ds Subr	mitted to DMHAS



^{*} State Avg based on 39 Active Outreach & Engagement Programs

Next Step Supportive Hsg105551

Family and Childrens Agency Inc

Mental Health - Case Management - Supportive Housing - Scattered Site

Connecticut Dept of Mental Health and Addiction Services
Program Quality Dashboard

Reporting Period: July 2017 - September 2017 (Data as of Dec 13, 2017)

Program Activity

Measure	Actual	1 Yr Ago	Variance %	
Unique Clients	9	11	-18%	\blacksquare
Admits	-	-		
Discharges	2	-		
Service Hours	27	58	-55%	•

Recovery

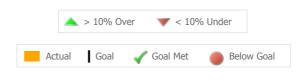
\checkmark	Clients Receiving Services		7	100%	90%	92%	10%
		Actual % vs Goal %	Actual	Actual %	Goal %	State Avg	Actual vs Goal
	Service Utilization						
√	Stable Living Situation		8	89%	85%	87%	4%
	National Recovery Measures (NOMS)	Actual % vs Goal %	Actual	Actual %	Goal %	State Avg	Actual vs Goal

Data Submission Quality

Data Entry	Actual	State Avg
√ Valid NOMS Data	100%	99%
On-Time Periodic	Actual	State Avg
√ 6 Month Updates	100%	86%

Data Submitted to DMHAS by Month

	Jul	Aug	Sep	% Months Submitted
Admissions				0%
Discharges				67%
Services				100%
	1 or r	more Reco	rds Sub	mitted to DMHAS



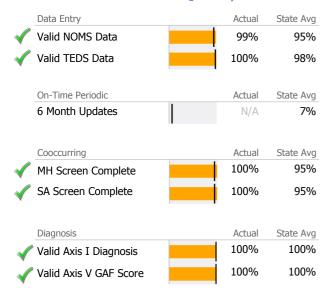
^{*} State Avg based on 69 Active Supportive Housing – Scattered Site Programs

Reporting Period: July 2017 - September 2017 (Data as of Dec 13, 2017)

Program Activity

Measure	Actual	1 Yr Ago	Variance %	
Unique Clients	26	23	13%	_
Admits	14	11	27%	•
Discharges	18	15	20%	•
Service Hours	66	165	-60%	•
Social Rehab/PHP/IOP Davs	235	262	-10%	

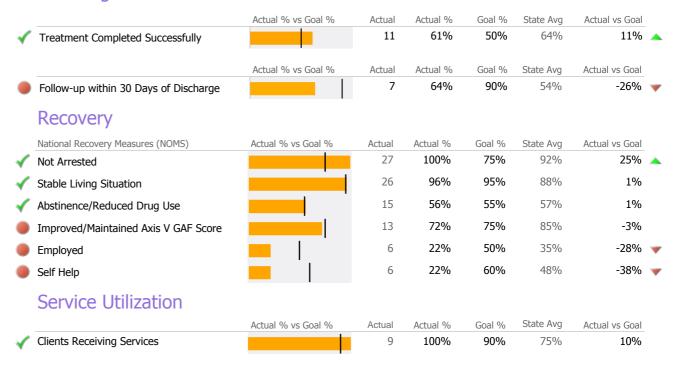
Data Submission Quality



Data Submitted to DMHAS by Month

		Jul	Aug	Sep	% Months Submitted
Admissions	6				67%
Discharges	;				100%
Services					100%
	:	1 or m	ore Recor	ds Subr	mitted to DMHAS

Discharge Outcomes





^{*} State Avg based on 50 Active Standard IOP Programs

Social Rehab 105-284

Family and Childrens Agency Inc

Mental Health - Social Rehabilitation - Social Rehabilitation

Connecticut Dept of Mental Health and Addiction Services Program Quality Dashboard

Reporting Period: July 2017 - September 2017 (Data as of Dec 13, 2017)

Program Activity

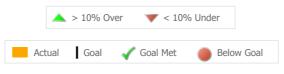
Measure	Actual	1 Yr Ago	Variance %	
Unique Clients	475	446	7%	
Admits	51	61	-16%	•
Discharges	2	-		
Service Hours	-	-		
Social Rehab/PHP/IOP Days	1,909	1,129	69%	•

Service Utilization



Data Submitted to DMHAS by Month

		Jul	Aug	Sep	% Months Submitted		
Admissions	5				100%		
Discharges	6				67%		
Services					100%		
		1 or more Records Submitted to DMHAS					



^{*} State Avg based on 36 Active Social Rehabilitation Programs