Connecticut Dept of Mental Health and Addiction Services
Provider Quality Dashboard

Reporting Period: July 2017 - September 2017 (Data as of Dec 13, 2017)

Provider Activity





Clients by Level of Care

Program Type	Level of Care Type	#	%
Mental Health			
	Employment Services	52	64.2%
	Education Support	29	35.8%

Consumer Satisfaction Survey (Based on 67 FY17 Surveys)



Client Demographics

Age	#	%	State Avg	Gender	#	%	State Avg
18-25	18	25%	11%	Male	50	68%	58%
26-34	17	23%	22%	Female 📙	23	32%	41%
35-44	16	22%	19%	Transgender			0%
45-54	14	19%	22%				
55-64	8	11%	19%				
65+			6%	Race	#	%	State Avg
				White/Caucasian	28	38%	▼ 65%
Ethnicity	#	%	State Avg	Black/African American 📙	24	33%	1 6%
Non-Hispanic	53	73%	74%	Other 📙	19	26%	13 %
Hisp-Puerto Rican	17	23%	13%	Asian	1	1%	1%
Hispanic-Other	3	4%	7%	Hawaiian/Other Pacific Islander	1	1%	0%
Hispanic-Cuban			0%	Am. Indian/Native Alaskan			1%
·				Multiple Races			1%
Hispanic-Mexican			1%	Unknown			3%
Unknown			6%				
	Unique (Clients	State Avg	▲ > 10% Over State Avg	> 10% \	Inder St	tate Avg

Easter Seals Capital Region Eastern CT

Easter Seals of Greater Hrtfd Rehab Center Inc.

Mental Health - Employment Services - Employment Services

Connecticut Dept of Mental Health and Addiction Services Program Quality Dashboard

Reporting Period: July 2017 - September 2017 (Data as of Dec 13, 2017)

Program Activity

Measure	Actual	1 Yr Ago	Variance %	
Unique Clients	52	49	6%	
Admits	14	13	8%	
Discharges	11	4	175% 🔺	
Service Hours	521	422	23% 🔺	

Recovery

National Recovery Measures (NOMS)	Actual % vs Goal %	Actual	Actual %	Goal %	State Avg	Actual vs Goal
Employed		23	44%	35%	44%	9%
Service Utilization						
	Actual % vs Goal %	Actual	Actual %	Goal %	State Avg	Actual vs Goal
Clients Receiving Services		40	98%	90%	94%	8%

Data Submission Quality

Data Entry	Actual	State Avg
√ Valid NOMS Data	100%	96%
On-Time Periodic	Actual	State Avg
6 Month Updates	100%	95%

Data Submitted to DMHAS by Month

		Jul	Aug	Sep	% Months Submitted	
Admission	S				100%	
Discharges	5				100%	
Services					33%	
	1 or more Records Submitted to DMHAS					



^{*} State Avg based on 41 Active Employment Services Programs

Supported Education 609272

Easter Seals of Greater Hrtfd Rehab Center Inc.

Mental Health - Education Support - Education Support

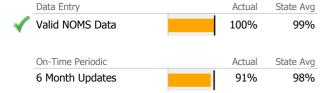
Connecticut Dept of Mental Health and Addiction Services Program Quality Dashboard

Reporting Period: July 2017 - September 2017 (Data as of Dec 13, 2017)

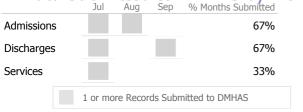
Program Activity

Measure	Actual	1 Yr Ago	Variance %	
Unique Clients	29	25	16%	•
Admits	6	4	50%	•
Discharges	4	2	100%	•
Service Hours	513	381	35%	•

Data Submission Quality

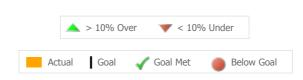


Data Submitted to DMHAS by Month



Recovery





^{*} State Avg based on 5 Active Education Support Programs