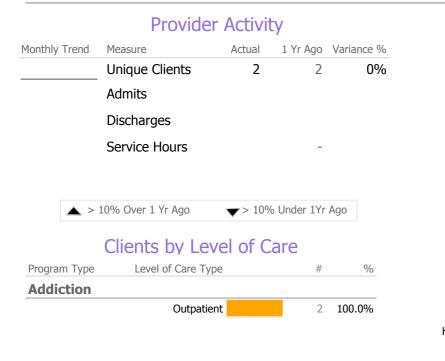

Catholic Charities - of Hartford Hartford, CT

Connecticut Dept of Mental Health and Addiction Services Provider Quality Dashboard

Reporting Period: July 2017 - September 2017 (Data as of Dec 13, 2017)



Client Demographics



Survey Data Not Available

Reporting Period: July 2017 - September 2017 (Data as of Dec 13, 2017)

Program Activity

Measure	Actual	1 Yr Ago	Variance %
Unique Clients	2	2	0%
Admits	-	-	
Discharges	-	-	

Data Submission Quality

Data Entry		Actual	State Avg
Valid NOMS Data		N/A	95%
Valid TEDS Data	Í	N/A	92%
On-Time Periodic		Actual	State Avg
6 Month Updates		0%	34%
Cooccurring		Actual	State Avg
MH Screen Complete		N/A	99%
SA Screen Complete		N/A	99%

Diagnosis	Actual	State Avg
🞻 Valid Axis I Diagnosis	100%	100%
🗸 Valid Axis V GAF Score	100%	95%

Data Submitted to DMHAS by Month

	Jul	Aug	Sep	% Months Submitted
Admissions				0%
Discharges				0%

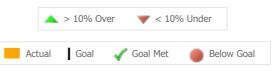
1 or more Records Submitted to DMHAS

Discharge Outcomes

	Actual % vs Goal %	Actual	Actual %	Goal %	State Avg	Actual vs Goal
Treatment Completed Successfully		N/A	N/A	50%	55%	N/A
Recovery						
National Recovery Measures (NOMS)	Actual % vs Goal %	Actual	Actual %	Goal %	State Avg	Actual vs Goal
Employed		0	0%	50%	39%	-50% 🔻
Abstinence/Reduced Drug Use		0	0%	55%	52%	-55% 🔻
Self Help		0	0%	60%	33%	-60% 🔻
Improved/Maintained Axis V GAF Score		0	0%	75%	49%	-75% 🔻
Not Arrested		0	0%	75%	82%	-75% 🔻
Stable Living Situation		0	0%	95%	82%	-95% 🔻

Service Engagement

Outpatient	Actual % vs Goal %	Actual	Actual %	Goal %	State Avg	Actual vs Goal
2 or more Services within 30	days	0	0%	75%	74%	-75% 🔻



* State Avg based on 113 Active Standard Outpatient Programs