Catholic Charities of Fairfield County Inc.

Bridgeport, CT

Connecticut Dept of Mental Health and Addiction Services Provider Quality Dashboard

Reporting Period: July 2017 - September 2017 (Data as of Dec 13, 2017)

Provider Activity





> 10% Under 1Yr Ago

▲ > 10% Over 1 Yr Ago



Consumer Satisfaction Survey (Based on 210 FY17 Surveys)



Client Demographics

Age	#	%	State Avg	Gender	#	%	State Avg		
18-25	28	5%	11%	Male	303	57%	58%		
26-34	52	10%	▼ 22%	Female	225	43%	41%		
35-44	93	18%	19%	Transgender			0%		
45-54	149	29%	22%						
55-64	152	29%	19%						
65+	48	9%	6%	Race	#	%	State Avg		
				White/Caucasian	379	72%	65%		
Ethnicity	#	%	State Avg	Black/African American	95	18%	16%		
Non-Hispanic	458	87%	▲ 74%	Other <mark>I</mark>	37	7%	13%		
Hisp-Puerto Rican	34	6%	13%	Asian	10	2%	1%		
Hispanic-Other	28	5%	7%	Unknown	4	1%	3%		
Unknown	4	1%	6%	Am. Indian/Native Alaskan	3	1%	1%		
•				Multiple Races			1%		
Hispanic-Cuban	3	1%	0%	Hawaiian/Other Pacific Islander			0%		
Hispanic-Mexican	1	0%	1%	'					
☐ Unique Clients									

CCR/FUSE

Catholic Charities of Fairfield County Inc.

Mental Health - Case Management - Supportive Housing - Development

Connecticut Dept of Mental Health and Addiction Services Program Quality Dashboard

Reporting Period: July 2017 - September 2017 (Data as of Dec 13, 2017)

Program Activity

Measure	Actual	1 Yr Ago	Variance %
Unique Clients	10		
Admits	-	-	
Discharges	-	-	
Service Hours	105	_	

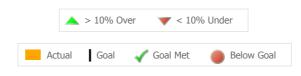
Recovery

	National Recovery Measures (NOMS)	Actual % vs Goal %	Actual	Actual %	Goal %	State Avg	Actual vs Goal
√	Stable Living Situation		10	100%	85%	89%	15%
	Service Utilization						
		Actual % vs Goal %	Actual	Actual %	Goal %	State Avg	Actual vs Goal
1	Clients Receiving Services		10	100%	90%	89%	10%

Data Submission Quality

Data Entry	Actual	State Avg
Valid NOMS Data	N/A	99%
On-Time Periodic	Actual	State Avg
6 Month Updates	N/A	79%

		Jul	Aug	Sep	% Months Submitted	
Admissions	5				0%	
Discharges	6				0%	
Services					100%	
		1 or mo	ore Recor	ds Subr	mitted to DMHAS	



^{*} State Avg based on 53 Active Supportive Housing – Development Programs

Community Support 502285

Catholic Charities of Fairfield County Inc.

Mental Health - Community Support - CSP

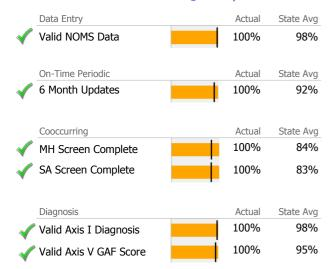
Connecticut Dept of Mental Health and Addiction Services Program Quality Dashboard

Reporting Period: July 2017 - September 2017 (Data as of Dec 13, 2017)

Program Activity

Measure	Actual	1 Yr Ago	Variance %	
Unique Clients	137	121	13%	•
Admits	10	11	-9%	
Discharges	10	22	-55%	•
Service Hours	1,352	1,188	14%	•

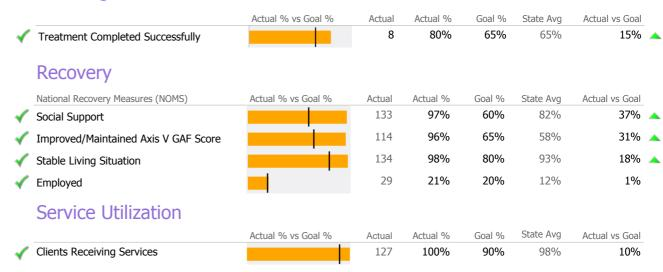
Data Submission Quality



Data Submitted to DMHAS by Month

	Ju			% Months Submitted	110		
Admissions				100%			
Discharges				100%			
Services				100%			
1 or more Records Submitted to DMHAS							

Discharge Outcomes





^{*} State Avg based on 48 Active CSP Programs

Conger House Next Step502562

Catholic Charities of Fairfield County Inc.

Mental Health - Case Management - Supportive Housing - Development

Connecticut Dept of Mental Health and Addiction Services Program Quality Dashboard

Reporting Period: July 2017 - September 2017 (Data as of Dec 13, 2017)

Program Activity

Measure	Actual	1 Yr Ago	Variance %	
Unique Clients	15	13	15%	•
Admits	-	1	-100%	•
Discharges	2	-		
Service Hours	260	419	-38%	•

Recovery

	National Recovery Measures (NOMS)	Actual % vs Goal %	Actual	Actual %	Goal %	State Avg	Actual vs Goal	
√	Stable Living Situation		15	100%	85%	89%	15%	_
	Service Utilization							
		Actual % vs Goal %	Actual	Actual %	Goal %	State Avg	Actual vs Goal	
	Clients Receiving Services		13	100%	90%	89%	10%	

Data Submission Quality

Data Entry	Actual	State Avg
√ Valid NOMS Data	100%	99%
On-Time Periodic	Actual	State Avg
√ 6 Month Updates	100%	79%

		Jul	Aug	Sep	% Months Submitted			
Admissions	5				0%			
Discharges	5				67%			
Services					100%			
		1 or more Records Submitted to DMHAS						



^{*} State Avg based on 53 Active Supportive Housing – Development Programs

FUSE 502557

Catholic Charities of Fairfield County Inc.

Mental Health - Case Management - Supportive Housing - Scattered Site

Connecticut Dept of Mental Health and Addiction Services
Program Quality Dashboard

Reporting Period: July 2017 - September 2017 (Data as of Dec 13, 2017)

Program Activity

Measure	Actual	1 Yr Ago	Variance %	
Unique Clients	33	35	-6%	
Admits	-	4	-100%	•
Discharges	1	5	-80%	•
Service Hours	404	750	-46%	•

Recovery

	Clients Receiving Services		32	100%	90%	92%	10%
		Actual % vs Goal %	Actual	Actual %	Goal %	State Avg	Actual vs Goal
	Service Utilization						
\	Stable Living Situation		30	91%	85%	87%	6%
	National Recovery Measures (NOMS)	Actual % vs Goal %	Actual	Actual %	Goal %	State Avg	Actual vs Goal

Data Submission Quality

Data Entry	Д	ctual	State Avg
Valid NOMS Data	10	00%	99%
On-Time Periodic	Д	ctual	State Avg
6 Month Updates		97%	86%

	Jul	Aug	Sep	% Months Submitted		
Admissions				0%		
Discharges				33%		
Services				100%		
1 or more Records Submitted to DMHAS						



^{*} State Avg based on 69 Active Supportive Housing – Scattered Site Programs

Grass Plain St. HOT 502-294

Catholic Charities of Fairfield County Inc.

Mental Health - Case Management - Outreach & Engagement

Connecticut Dept of Mental Health and Addiction Services Program Quality Dashboard

Reporting Period: July 2017 - September 2017 (Data as of Dec 13, 2017)

Program Activity

Measure	Actual	1 Yr Ago	Variance %	
Unique Clients	49	33	48%	•
Admits	7	9	-22%	•
Discharges	11	4	175%	•
Service Hours	118	111	6%	

Service Engagement



		Jul	Aug	Sep	% Months Submitted			
Admissions	;				100%			
Discharges					67%			
Services					100%			
		1 or more Records Submitted to DMHAS						



^{*} State Avg based on 39 Active Outreach & Engagement Programs

HUD BOS - 134

Catholic Charities of Fairfield County Inc.

Mental Health - Case Management - Supportive Housing - Scattered Site

Connecticut Dept of Mental Health and Addiction Services
Program Quality Dashboard

Reporting Period: July 2017 - September 2017 (Data as of Dec 13, 2017)

Program Activity

Measure	Actual	1 Yr Ago	Variance %
Unique Clients	9		
Admits	2	-	
Discharges	1	-	
Service Hours	46	_	

Recovery

National Recovery Measures (NOMS)	Actual % vs Goal %	Actual	Actual %	Goal %	State Avg	Actual vs Goal	
Stable Living Situation		3	33%	85%	87%	-52%	1
Service Utilization							
	Actual % vs Goal %	Actual	Actual %	Goal %	State Avg	Actual vs Goal	
Clients Receiving Services		8	100%	90%	92%	10%	

Data Submission Quality

Data Entry	Actual	State Avg
√ Valid NOMS Data	100%	99%
On-Time Periodic	Actual	State Avg
6 Month Updates	100%	86%

Data Submitted to DMHAS by Month Submitted Month Submitted





^{*} State Avg based on 69 Active Supportive Housing – Scattered Site Programs

New Heights Soc Re 502-280

Catholic Charities of Fairfield County Inc.

Mental Health - Social Rehabilitation - Social Rehabilitation

Connecticut Dept of Mental Health and Addiction Services Program Quality Dashboard

Reporting Period: July 2017 - September 2017 (Data as of Dec 13, 2017)

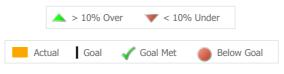
Program Activity

Measure	Actual	1 Yr Ago	Variance %	
Unique Clients	275	252	9%	
Admits	20	15	33%	•
Discharges	42	27	56%	•
Service Hours	-	-		
Social Rehab/PHP/IOP Days	2,029	1,840	10%	

Service Utilization



Jul	Aug	Sep	% Months Submitted			
			100%			
			33%			
			100%			
1 or more Records Submitted to DMHAS						



^{*} State Avg based on 36 Active Social Rehabilitation Programs

Next Steps Supportive Hsg, Bridgeport

Catholic Charities of Fairfield County Inc.

Mental Health - Case Management - Supportive Housing - Development

Connecticut Dept of Mental Health and Addiction Services Program Quality Dashboard

Reporting Period: July 2017 - September 2017 (Data as of Dec 13, 2017)

Program Activity

Measure	Actual	1 Yr Ago	Variance %	
Unique Clients	14	15	-7%	
Admits	-	2	-100%	•
Discharges	-	-		
Service Hours	248	195	28%	•

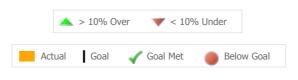
Recovery

	National Recovery Measures (NOMS)	Actual % vs Goal %	Actual	Actual %	Goal %	State Avg	Actual vs Goal
1	Stable Living Situation		14	100%	85%	89%	15%
	Service Utilization						
		Actual % vs Goal %	Actual	Actual %	Goal %	State Avg	Actual vs Goal
	Clients Receiving Services		14	100%	90%	89%	10%

Data Submission Quality

Data Entry	Actual	State Avg
Valid NOMS Data	98%	99%
On-Time Periodic	Actual	State Avg
6 Month Updates	100%	79%

		Jul	Aug	Sep	% Months Submitted
Admissions	;				0%
Discharges					0%
Services					100%
	1	or mo	re Recor	ds Subr	nitted to DMHAS



^{*} State Avg based on 53 Active Supportive Housing – Development Programs

PATH - CM - Outreach and Eng

Catholic Charities of Fairfield County Inc.

Mental Health - Case Management - Outreach & Engagement

Connecticut Dept of Mental Health and Addiction Services Program Quality Dashboard

Reporting Period: July 2017 - September 2017 (Data as of Dec 13, 2017)

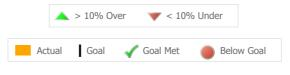
Program Activity

Measure	Actual	1 Yr Ago	Variance %
Unique Clients	62	67	-7%
Admits	15	9	67% 🔺
Discharges	6	13	-54% ▼
Service Hours	130	176	-26% ▼

Service Engagement

Home	eless Outreach	Actual % vs Goal %	Actual	Actual %	Goal %	State Avg	Actual vs Goal	
✓ at least	ast 1 Service within 180 days		14	93%	50%	92%	43%	_

		Jul	Aug	Sep	% Months Submitted
Admissions					100%
Discharges					100%
Services					100%
	1	or mo	re Recor	ds Subr	nitted to DMHAS



^{*} State Avg based on 39 Active Outreach & Engagement Programs

PILOTS Scattered Site 502-553

Catholic Charities of Fairfield County Inc.

Mental Health - Case Management - Supportive Housing - Scattered Site

Connecticut Dept of Mental Health and Addiction Services Program Quality Dashboard

Reporting Period: July 2017 - September 2017 (Data as of Dec 13, 2017)

Program Activity

Measure	Actual	1 Yr Ago	Variance %
Unique Clients	7	7	0%
Admits	-	-	
Discharges	-	-	
Service Hours	114	119	-4%

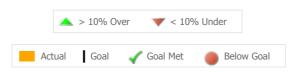
Recovery

Clients Receiving Services		7	100%	90%	92%	10%
	Actual % vs Goal %	Actual	Actual %	Goal %	State Avg	Actual vs Goal
Service Utilization						
Stable Living Situation		7	100%	85%	87%	15%
National Recovery Measures (NOMS)	Actual % vs Goal %	Actual	Actual %	Goal %	State Avg	Actual vs Goal

Data Submission Quality

Data Entry	Actual	State Avg
Valid NOMS Data	100%	99%
On-Time Periodic	Actual	State Avg
6 Month Updates	86%	86%

	Jul	Aug	Sep	% Months Submitted
Admissions				0%
Discharges				0%
Services				100%
	1 or mo	ore Recor	ds Subr	nitted to DMHAS



^{*} State Avg based on 69 Active Supportive Housing – Scattered Site Programs