Reporting Period: July 2017 - September 2017 (Data as of Dec 13, 2017)

Provider Activity





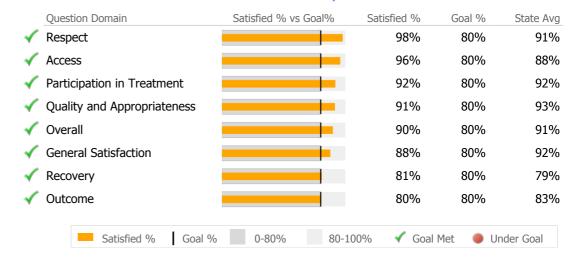
Clients by Level of Care

Program Type Level of Care Type # %

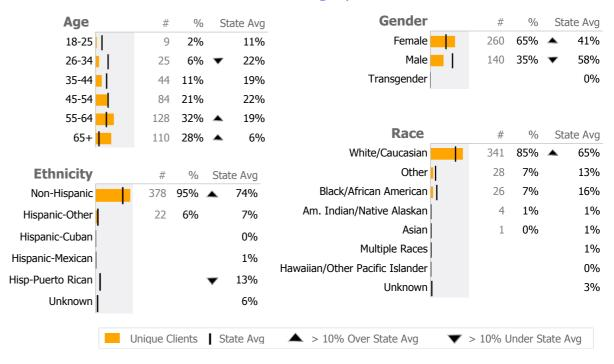
Mental Health

Outpatient 400 100.0%

Consumer Satisfaction Survey (Based on 49 FY17 Surveys)



Client Demographics



326 Washington St. OP 401-210

Backus Hospital

Mental Health - Outpatient - Standard Outpatient

Connecticut Dept of Mental Health and Addiction Services Program Quality Dashboard

Reporting Period: July 2017 - September 2017 (Data as of Dec 13, 2017)

Program Activity

Measure	Actual	1 Yr Ago	Variance %	
Unique Clients	400	403	-1%	
Admits	20	1	1900%	•
Discharges	20	15	33%	•
Service Hours	568	910	-38%	•

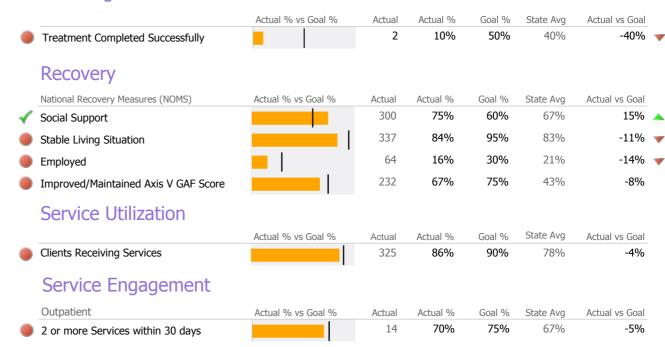
Data Submission Quality

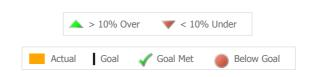
	C	- /	
Data Entry		Actual	State Avg
Valid NOMS Data		89%	93%
On-Time Periodic		Actual	State Avg
6 Month Updates		31%	70%
Cooccurring		Actual	State Avg
✓ MH Screen Complete		100%	84%
SA Screen Complete		100%	81%
Diagnosis		Actual	State Avg
√ Valid Axis I Diagnosis		100%	96%
√ Valid Axis V GAF Score		100%	88%

Data Submitted to DMHAS by Month

	Jul	Aug	Sep	% Months Submitted			
Admissions				100%			
Discharges				33%			
Services				100%			
	1 or more Records Submitted to DMHAS						

Discharge Outcomes





^{*} State Avg based on 93 Active Standard Outpatient Programs