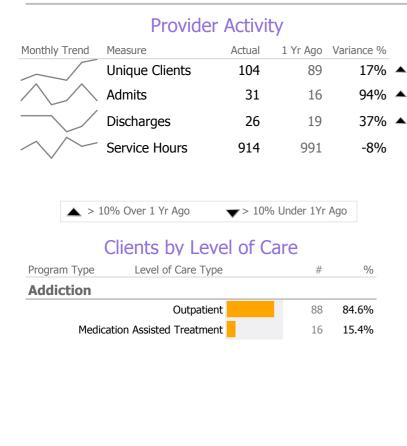
Reporting Period: July 2017 - December 2017 (Data as of Mar 21, 2018)



Consumer Satisfaction Survey (Based on 70 FY17 Surveys)



Client Demographics

Age 18-25 || 26-34 || 35-44 || 45-54 || 55-64 || 65+ ||

Ethnicity Non-Hispanic Hispanic-Other Hisp-Puerto Rican

Unknown

Hispanic-Cuban Hispanic-Mexican

	#	%	Si	tate Avg	Gender		#	%	Sta	ate Avg
	3	3%		12%	Female		62	60%	۸	41%
	10	10%	\mathbf{v}	23%	Male		42	40%	▼	59%
	13	13%		20%	Transgender					0%
	21	20%		22%						
	37	36%		18%						
	20	19%		6%	Race		#	%	Sta	ate Avg
					White/Caucasian		89	86%		65%
	#	%	Sta	te Avg	Asian)	5	5%		1%
	98	94%		74%	Other	I	5	5%		13%
•	3	3%		7%	Black/African American		3	3%	▼	16%
	2	2%	•	13%	Am. Indian/Native Alaskan		1	1%		1%
	1	1%		6%	Multiple Races		1	1%		1%
	1	170			Hawaiian/Other Pacific Islander					0%
				0%	Unknown					3%
				1%		-				
l	Jnique C	lients	St	tate Avg	🔺 > 10% Over State Avg	$\mathbf{\nabla}$	> 10% U	nder S	tate A	Avg

Bettors Choice OP Gam 423740

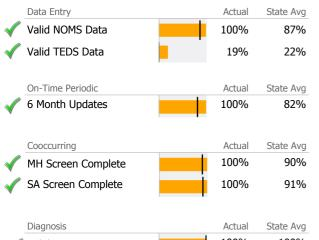
United Community and Family Services Addiction - Outpatient - Gambling Outpatient

Reporting Period: July 2017 - December 2017 (Data as of Mar 21, 2018)

Program Activity

Measure	Actual	1 Yr Ago	Variance %	
Unique Clients	88	89	-1%	
Admits	19	16	19%	
Discharges	21	19	11%	
Service Hours	814	991	-18%	▼

Data Submission Quality

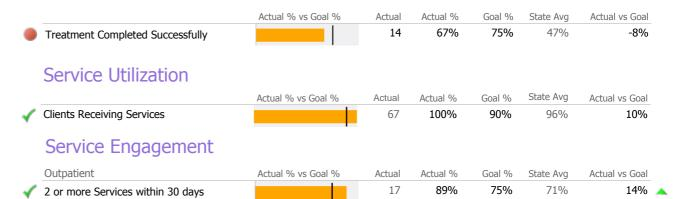


🞻 Valid Axis I Diagnosis	100%	100%
Valid Axis V GAF Score	100%	99%

Data Submitted to DMHAS by Month

		Jul	Aug	Sep	Oct	Nov	Dec	% Months Submitted
Admissions								100%
Discharge	5							100%
Services								100%
		1 or mo	ore Recor	ds Subr	nitted to	DMHAS		

Discharge Outcomes



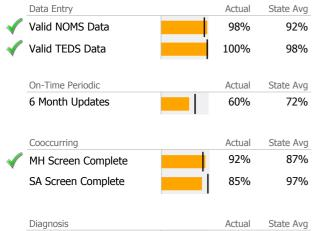
* State Avg based on 8 Active Gambling Outpatient Programs

 ^{▲ &}gt; 10% Over
▼ < 10% Under
▲ Actual
▲ Goal
▲ Goal Met
● Below Goal

Program Activity

Measure	Actual	1 Yr Ago	Variance %
Unique Clients	16		
Admits	12	-	
Discharges	5	-	
Service Hours	100	-	

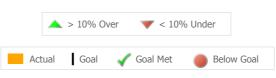
Data Submission Quality



🞻 Valid Axis I Diagnosis		100%	35%
Valid Axis V GAF Score	ļ	100%	22%

Data Submitted to DMHAS by Month

	Jui	Aug	Sep	UCL	INOV	Dec	% Months Submitted
Admissions							100%
Discharges							33%
Services							0%
	1 or more Records Submitted to DMHAS						



* State Avg based on 5 Active Buprenorphine Maintenance Programs