St. Vincent DePaul Place Middletown Inc.

Middletown, CT

Connecticut Dept of Mental Health and Addiction Services
Provider Quality Dashboard

Reporting Period: July 2017 - December 2017 (Data as of Mar 21, 2018)

Provider Activity





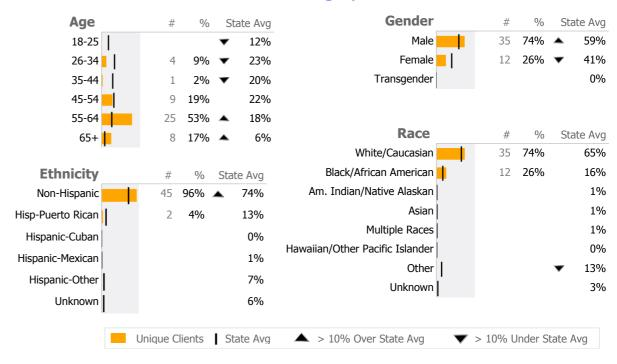
Clients by Level of Care

| Program Type | Level of Care Type | # | % |
|----------------------|--------------------|----|--------|
| Mental Health | | | |
| | Case Management | 47 | 100.0% |

Consumer Satisfaction Survey (Based on 55 FY17 Surveys)



Client Demographics



Liberty Commons 314290

St. Vincent DePaul Place Middletown Inc.

Mental Health - Case Management - Supportive Housing - Development

Connecticut Dept of Mental Health and Addiction Services Program Quality Dashboard

Reporting Period: July 2017 - December 2017 (Data as of Mar 21, 2018)

Program Activity

| Measure | Actual | 1 Yr Ago | Variance % |
|----------------|--------|----------|---------------|
| Unique Clients | 22 | 22 | 0% |
| Admits | 1 | 1 | 0% |
| Discharges | 3 | 1 | 200% 🔺 |
| Service Hours | 795 | 898 | -12% v |

Recovery

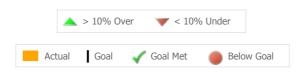
| | National Recovery Measures (NOMS) | Actual % vs Goal % | Actual | Actual % | Goal % | State Avg | Actual vs Goal |
|----------|-----------------------------------|--------------------|--------|----------|--------|-----------|----------------|
| \ | Stable Living Situation | | 21 | 95% | 85% | 90% | 10% |
| | Service Utilization | | | | | | |
| | | Actual % vs Goal % | Actual | Actual % | Goal % | State Avg | Actual vs Goal |
| | Clients Receiving Services | | 20 | 100% | 90% | 93% | 10% |

Data Submission Quality

| Data Entry | Actual | State Avg |
|-------------------|--------|-----------|
| ✓ Valid NOMS Data | 99% | 98% |
| On-Time Periodic | Actual | State Avg |
| 6 Month Updates | 100% | 81% |

Data Submitted to DMHAS by Month

| | Jul | Aug | Sep | Oct | Nov | | % Months Submitted |
|------------|---------|-----------|---------|-----------|-------|---|--------------------|
| Admissions | | | | | | | 17% |
| Discharges | | | | | | | 50% |
| Services | | | | | | | 100% |
| | 1 or mo | re Record | ls Subm | nitted to | DMHAS | 5 | |



^{*} State Avg based on 52 Active Supportive Housing – Development Programs

Next Step Supportive Hsg314551

St. Vincent DePaul Place Middletown Inc.

Mental Health - Case Management - Supportive Housing - Scattered Site

Connecticut Dept of Mental Health and Addiction Services
Program Quality Dashboard

Reporting Period: July 2017 - December 2017 (Data as of Mar 21, 2018)

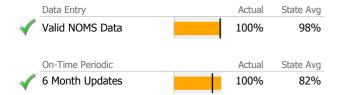
Program Activity

| Measure | Actual | 1 Yr Ago | Variance % | |
|----------------|--------|----------|------------|----------------|
| Unique Clients | 25 | 29 | -14% | \blacksquare |
| Admits | - | 2 | -100% | • |
| Discharges | - | - | | |
| Service Hours | 1,516 | 1,821 | -17% | • |

Recovery

| 1 | Clients Receiving Services | | 25 | 100% | 90% | 94% | 10% | |
|---|-----------------------------------|--------------------|--------|----------|--------|-----------|----------------|---|
| | | Actual % vs Goal % | Actual | Actual % | Goal % | State Avg | Actual vs Goal | |
| | Service Utilization | | | | | | | |
| 1 | Stable Living Situation | | 25 | 100% | 85% | 86% | 15% | _ |
| | National Recovery Measures (NOMS) | Actual % vs Goal % | Actual | Actual % | Goal % | State Avg | Actual vs Goal | |

Data Submission Quality



Data Submitted to DMHAS by Month

| Data | Jul | Aug | Sep | Oct | Nov | Dec | % Months Submitted |
|------------|---------|-----|-----|-----|-----|-----|--------------------|
| Admissions | | | | | | | 0% |
| Discharges | | | | | | | 0% |
| Services | | | | | | | 100% |
| | 1 or mo | | | | | | |



^{*} State Avg based on 71 Active Supportive Housing – Scattered Site Programs