Positive DirectionsThe Center for Prev and Recov

Westport, CT

Connecticut Dept of Mental Health and Addiction Services Provider Quality Dashboard

Gender

Male

Female

Race

Other

Asian

Unknown

State Avg

State Avg

65%

13%

1%

1%

16%

1%

0%

3%

59%

41%

0%

71%

%

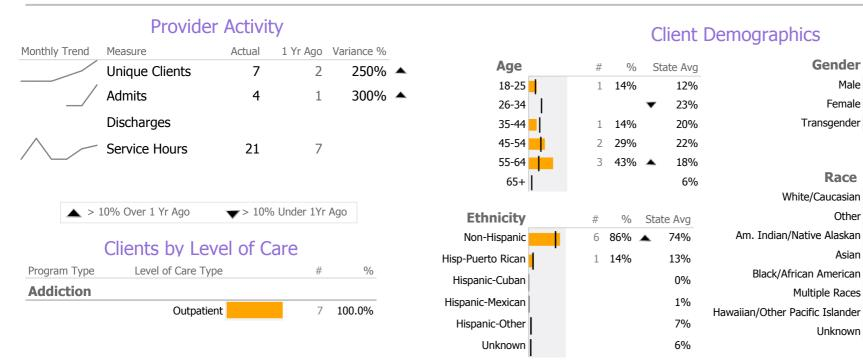
86%

1 14%

▼ > 10% Under State Avg

2 29%

Reporting Period: July 2017 - December 2017 (Data as of Mar 21, 2018)



Survey Data Not Available

▲ > 10% Over State Avg

Unique Clients State Avg

420 Post Road SA OP 790200

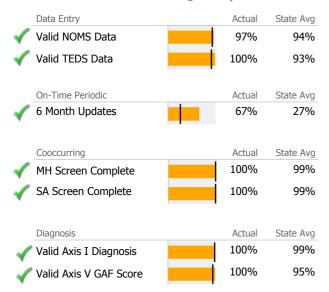
Positive DirectionsThe Center for Prev and Recov Addiction - Outpatient - Standard Outpatient Connecticut Dept of Mental Health and Addiction Services Program Quality Dashboard

Reporting Period: July 2017 - December 2017 (Data as of Mar 21, 2018)

Program Activity

Measure	Actual	1 Yr Ago	Variance %	
Unique Clients	7	2	250%	•
Admits	4	1	300%	•
Discharges	-	-		
Service Hours	21	7		

Data Submission Quality

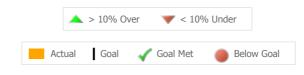


Discharge Outcomes

	Actual % vs Goal %	Actual	Actual %	Goal %	State Avg	Actual vs Goal	
Treatment Completed Successfully		N/A	N/A	50%	51%	N/A	
Recovery							
National Recovery Measures (NOMS)	Actual % vs Goal %	Actual	Actual %	Goal %	State Avg	Actual vs Goal	
Employed		6	86%	50%	41%	36%	_
Not Arrested		7	100%	75%	84%	25%	_
Stable Living Situation		7	100%	95%	83%	5%	
Abstinence/Reduced Drug Use		4	57%	55%	54%	2%	
Self Help		4	57%	60%	33%	-3%	
Improved/Maintained Axis V GAF Score	· 1	0	0%	75%	53%	-75%	_
Service Utilization							
	Actual % vs Goal %	Actual	Actual %	Goal %	State Avg	Actual vs Goal	
Clients Receiving Services		5	71%	90%	69%	-19%	
Service Engagement							
Outpatient	Actual % vs Goal %	Actual	Actual %	Goal %	State Avg	Actual vs Goal	
2 or more Services within 30 days		0	0%	75%	71%	-75%	_







^{*} State Avg based on 113 Active Standard Outpatient Programs