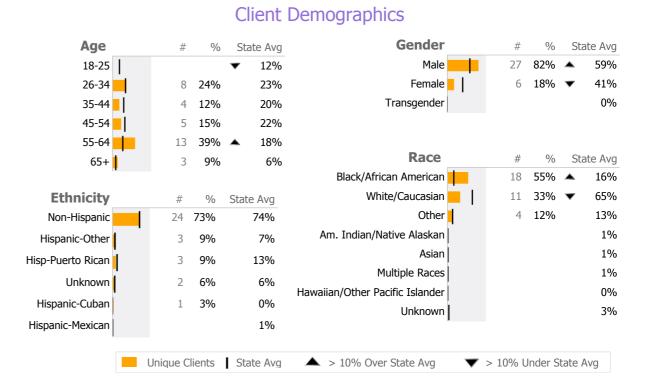
Pacific House (formerly Shelter for the Homeless)

Stamford, CT

Connecticut Dept of Mental Health and Addiction Services Provider Quality Dashboard

Reporting Period: July 2017 - December 2017 (Data as of Mar 21, 2018)

Provider Activity Monthly Trend Measure Actual 1 Yr Ago Variance % **Unique Clients** 33 8 313% 250% 🔺 Admits 21 6 Discharges 18 Service Hours 248 168% 🔺 **Bed Days** 1,330 497 > 10% Under 1Yr Ago > 10% Over 1 Yr Ago Clients by Level of Care Program Type Level of Care Type % **Mental Health** Case Management 17 50.0% **Residential Services** 17 50.0%



Survey Data Not Available

ODFC

Pacific House (formerly Shelter for the Homeless)

Mental Health - Case Management - Supportive Housing - Scattered Site

Connecticut Dept of Mental Health and Addiction Services Program Quality Dashboard

Reporting Period: July 2017 - December 2017 (Data as of Mar 21, 2018)

Program Activity

Measure	Actual	1 Yr Ago	Variance %	
Unique Clients	13	5	160%	•
Admits	8	4	100%	•
Discharges	7	-		
Service Hours	29	-		

Recovery

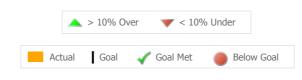
	National Recovery Measures (NOMS)	Actual % vs Goal %	Actual	Actual %	Goal %	State Avg	Actual vs Goal	
	Stable Living Situation		4	20%	85%	86%	-65%	1
	Service Utilization							
		Actual % vs Goal %	Actual	Actual %	Goal %	State Avg	Actual vs Goal	
1	Clients Receiving Services		13	100%	90%	94%	10%	

Data Submission Quality

Data Entry	Actual	State Avg
Valid NOMS Data	80%	98%
On-Time Periodic	Actual	State Avg
6 Month Updates	67%	82%

Data Submitted to DMHAS by Month

	Jul	Aug	Sep	Oct	Nov	Dec	% Months Submitted
Admissions							17%
Discharges							33%
Services							33%
	1 or mo	re Record	ds Subn	nitted to	DMHAS		



^{*} State Avg based on 71 Active Supportive Housing – Scattered Site Programs

Parkview South

Pacific House (formerly Shelter for the Homeless)
Mental Health - Residential Services - Transitional

Connecticut Dept of Mental Health and Addiction Services Program Quality Dashboard

Reporting Period: July 2017 - December 2017 (Data as of Mar 21, 2018)

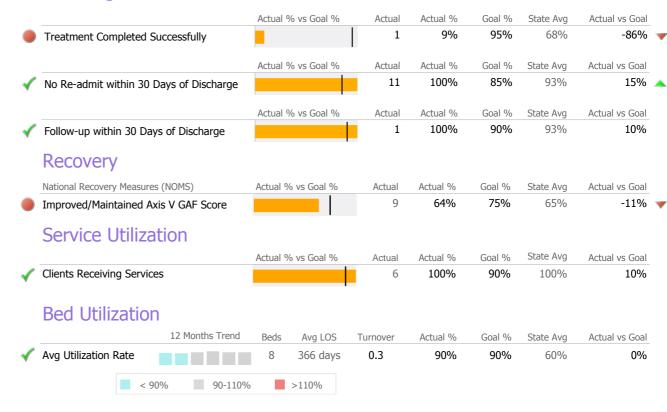
Program Activity

Measure	Actual	1 Yr Ago	Variance %	
Unique Clients	17	4	325%	•
Admits	10	2	400%	•
Discharges	11	-		
Service Hours	220	-		
Bed Days	1,330	497	168%	•


Data Submission Quality

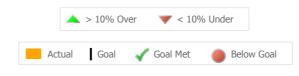
Data Entry	Actual	State Avg
Valid NOMS Data	85%	96%
On-Time Periodic	Actual	State Avg
6 Month Updates	0%	33%
Cooccurring	Actual	State Avg
MH Screen Complete	0%	70%
SA Screen Complete	0%	68%
Diagnosis	Actual	State Avg
Valid Axis I Diagnosis	94%	98%
Valid Axis V GAF Score	88%	93%

Discharge Outcomes









^{*} State Avg based on 9 Active Transitional Programs

Rapid Re-Housing Program - 250

Pacific House (formerly Shelter for the Homeless)

Mental Health - Case Management - Supportive Housing - Scattered Site

Connecticut Dept of Mental Health and Addiction Services Program Quality Dashboard

Reporting Period: July 2017 - December 2017 (Data as of Mar 21, 2018)

0%

90%

94%

N/A 🤝

Program Activity

Measure	Actual	1 Yr Ago	Variance %
Unique Clients	4		
Admits	3	-	
Discharges	-	-	
Sarvica Hours	_		

Recovery

Clients Receiving Services

National Recovery Measures (NOMS)	Actual % vs Goal %	Actual	Actual %	Goal %	State Avg	Actual vs Goal	
✓ Stable Living Situation		4	100%	85%	86%	15%	_
Service Utilization							
	Actual % vs Goal %	Actual	Actual %	Goal %	State Avg	Actual vs Goal	

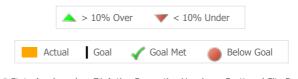
0

Data Submission Quality

Data Entry	Actual	State Avg
Valid NOMS Data	93%	98%
On-Time Periodic	Actual	State Avg
6 Month Updates	0%	82%

Data Submitted to DMHAS by Month

Jul	Aug	Sep	Oct		Dec	% Months Submitted
						33%
						0%
						0%
1 or mo	ore Record	ls Subi	mitted to	DMHA	S	
	Jul	Jul Aug	Jul Aug Sep	Jul Aug Sep Oct	Jul Aug Sep Oct Nov	Jul Aug Sep Oct Nov Dec



^{*} State Avg based on 71 Active Supportive Housing – Scattered Site Programs