Office of Forensic Evaluation

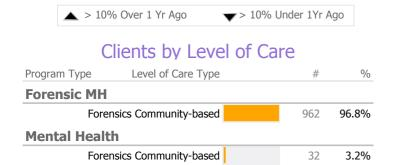
Middletown, CT

Connecticut Dept of Mental Health and Addiction Services Provider Quality Dashboard

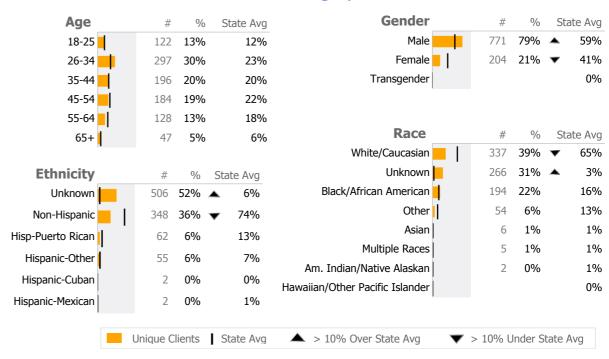
Reporting Period: July 2017 - December 2017 (Data as of Mar 21, 2018)

Provider Activity

Measure	Actual	1 Yr Ago	Variance %	
Unique Clients	975	995	-2%	
Admits	484	551	-12%	•
Discharges	488	535	-9%	
Service Hours		-		
	Unique Clients Admits Discharges	Unique Clients 975 Admits 484 Discharges 488	Unique Clients 975 995 Admits 484 551 Discharges 488 535	Unique Clients 975 995 -2% Admits 484 551 -12% Discharges 488 535 -9%



Client Demographics



Survey Data Not Available

OFE - Bridgeport

Office of Forensic Evaluation

Forensic MH - Forensics Community-based - Office of Forensic Evaluation

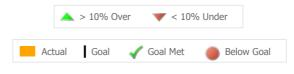
Connecticut Dept of Mental Health and Addiction Services Program Quality Dashboard

Reporting Period: July 2017 - December 2017 (Data as of Mar 21, 2018)

Program Activity

Measure	Actual	1 Yr Ago	Variance %	
Unique Clients	170	212	-20%	•
Admits	154	184	-16%	•
Discharges	140	191	-27%	•

Data	Jul	Aug	Sep	Oct	Nov	Dec	% Months Submitted
Admissions							100%
Discharges							100%
1 or more Records Submitted to DMHAS							



^{*} State Avg based on 7 Active Office of Forensic Evaluation Programs

OFE - Bridgeport2

Office of Forensic Evaluation

Mental Health - Forensics Community-based - Office of Forensic Evaluation

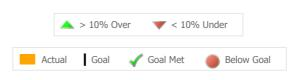
Connecticut Dept of Mental Health and Addiction Services
Program Quality Dashboard

Reporting Period: July 2017 - December 2017 (Data as of Mar 21, 2018)

Program Activity

Measure	Actual	1 Yr Ago	Variance %	
Unique Clients	10	3	233%	•
Admits	10	3	233%	•
Discharges	10	3	233%	•

Data	Jubili	ILLCU	CO				IOHUH
	Jul	Aug	Sep	Oct	Nov	Dec	% Months Submitted
Admissions							67%
Discharges							100%
1 or more Records Submitted to DMHAS							



^{*} State Avg based on 0 Active Office of Forensic Evaluation Programs

OFE - Bridgeport3

Office of Forensic Evaluation

Mental Health - Forensics Community-based - Office of Forensic Evaluation

Connecticut Dept of Mental Health and Addiction Services
Program Quality Dashboard

Reporting Period: July 2017 - December 2017 (Data as of Mar 21, 2018)

Program Activity

Measure	Actual	1 Yr Ago	Variance %
Unique Clients	0		
Admits	-	-	
Discharges	-	-	

Data Submitted to DMHAS by Month

Jul Aug Sep Oct Nov Dec % Months Submitted

Admissions 0%

0%

Discharges

1 or more Records Submitted to DMHAS



^{*} State Avg based on 0 Active Office of Forensic Evaluation Programs

OFE - Central Ops

Office of Forensic Evaluation

Forensic MH - Forensics Community-based - Office of Forensic Evaluation

Connecticut Dept of Mental Health and Addiction Services
Program Quality Dashboard

Reporting Period: July 2017 - December 2017 (Data as of Mar 21, 2018)

Program Activity

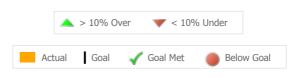
Measure	Actual	1 Yr Ago	Variance %
Unique Clients	2	2	0%
Admits	-	-	
Discharges	-	-	

Data Submitted to DMHAS by Month

Jul Aug Sep Oct Nov Dec % Months Submitted

Admissions 0%

Discharges 0%



^{*} State Avg based on 7 Active Office of Forensic Evaluation Programs

OFE - Central Ops 3

Office of Forensic Evaluation

Mental Health - Forensics Community-based - Office of Forensic Evaluation

Connecticut Dept of Mental Health and Addiction Services
Program Quality Dashboard

Reporting Period: July 2017 - December 2017 (Data as of Mar 21, 2018)

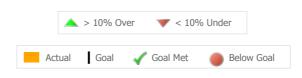
Program Activity

Measure	Actual	1 Yr Ago	Variance %
Unique Clients	0		
Admits	-	-	
Discharges	-	-	

Data Submitted to DMHAS by Month

Jul Aug Sep Oct Nov Dec % Months Submitted

Admissions 0%
Discharges 0%



^{*} State Avg based on 0 Active Office of Forensic Evaluation Programs

OFE - Central Ops2

Office of Forensic Evaluation

Mental Health - Forensics Community-based - Office of Forensic Evaluation

Connecticut Dept of Mental Health and Addiction Services
Program Quality Dashboard

Reporting Period: July 2017 - December 2017 (Data as of Mar 21, 2018)

Program Activity


Measure	Actual	1 Yr Ago	Variance %
Unique Clients	0		
Admits	-	-	
Discharges	-	-	

Data Submitted to DMHAS by Month

Jul Aug Sep Oct Nov Dec % Months Submitted

Oct Nov Dec % Months Submitted

Admissions 0% Discharges 0%



^{*} State Avg based on 0 Active Office of Forensic Evaluation Programs

Reporting Period: July 2017 - December 2017 (Data as of Mar 21, 2018)

Program Activity

Measure	Actual	1 Yr Ago	Variance %
Unique Clients	278	261	7%
Admits	145	149	-3%
Discharges	162	151	7%

Data	Jubili	ILLEU	w	וויוט		Dy I'	IOHUH	
	Jul	Aug	Sep	Oct	Nov	Dec	% Months Submitt	ed
Admissions							100	%
Discharges							100	%
1 or more Records Submitted to DMHAS								



^{*} State Avg based on 7 Active Office of Forensic Evaluation Programs

OFE - Hartford2

Office of Forensic Evaluation

Mental Health - Forensics Community-based - Office of Forensic Evaluation

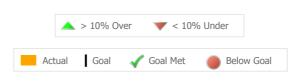
Connecticut Dept of Mental Health and Addiction Services
Program Quality Dashboard

Reporting Period: July 2017 - December 2017 (Data as of Mar 21, 2018)

Program Activity

Measure	Actual	1 Yr Ago	Variance %	
Unique Clients	18	11	64%	•
Admits	11	7	57%	•
Discharges	9	5	80%	•

Data	Jubiji						
	Jul	Aug	Sep	Oct	Nov	Dec	% Months Submitted
Admissions							83%
Discharges							83%
	1 or mo	ore Record	ds Sub	mitted to	DMHA	S	



^{*} State Avg based on 0 Active Office of Forensic Evaluation Programs

OFE - Hartford3

Office of Forensic Evaluation

Mental Health - Forensics Community-based - Office of Forensic Evaluation

Connecticut Dept of Mental Health and Addiction Services
Program Quality Dashboard

Reporting Period: July 2017 - December 2017 (Data as of Mar 21, 2018)

Program Activity

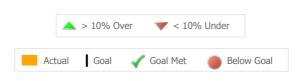
Measure	Actual	1 Yr Ago	Variance %	
Unique Clients	3	2	50%	•
Admits	-	-		
Discharges	1	1	0%	

Data Submitted to DMHAS by Month

Jul Aug Sep Oct Nov Dec % Months Submitted

Admissions 0%

Discharges 17%



^{*} State Avg based on 0 Active Office of Forensic Evaluation Programs

Office of Forensic Evaluation

Forensic MH - Forensics Community-based - Office of Forensic Evaluation

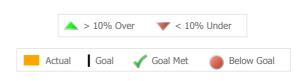
Connecticut Dept of Mental Health and Addiction Services
Program Quality Dashboard

Reporting Period: July 2017 - December 2017 (Data as of Mar 21, 2018)

Program Activity

Measure	Actual	1 Yr Ago	Variance %	
Unique Clients	467	487	-4%	
Admits	84	119	-29%	•
Discharges	80	100	-20%	•

	Data	Jul	Aug	Sep	Oct	Nov	Dec	% Months Submitted
Adn	nissions							100%
Disc	charges							100%
		1 or mo	ore Record	ls Sub	mitted t	o DMHA	S	



^{*} State Avg based on 7 Active Office of Forensic Evaluation Programs

OFE - New Haven2

Office of Forensic Evaluation

Mental Health - Forensics Community-based - Office of Forensic Evaluation

Connecticut Dept of Mental Health and Addiction Services
Program Quality Dashboard

Reporting Period: July 2017 - December 2017 (Data as of Mar 21, 2018)

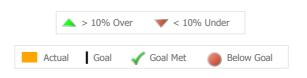
Program Activity

Measure	Actual	1 Yr Ago	Variance %
Unique Clients	0		
Admits	-	-	
Discharges	-	-	

Data Submitted to DMHAS by Month

Jul Aug Sep Oct Nov Dec % Months Submitted

Admissions 0%
Discharges 0%



^{*} State Avg based on 0 Active Office of Forensic Evaluation Programs

OFE - New Haven3

Office of Forensic Evaluation

Mental Health - Forensics Community-based - Office of Forensic Evaluation

Connecticut Dept of Mental Health and Addiction Services Program Quality Dashboard

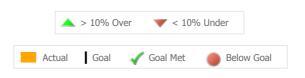
Reporting Period: July 2017 - December 2017 (Data as of Mar 21, 2018)

Program Activity

Measure	Actual	1 Yr Ago	Variance %
Unique Clients	0		
Admits	-	-	
Discharges	-	-	

Data Submitted to DMHAS by Month
Jul Aug Sep Oct Nov Dec % Months Submitted

Admissions 0% Discharges 0%



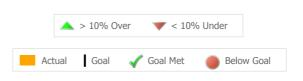
^{*} State Avg based on 0 Active Office of Forensic Evaluation Programs

Reporting Period: July 2017 - December 2017 (Data as of Mar 21, 2018)

Program Activity

Measure	Actual	1 Yr Ago	Variance %
Unique Clients	97	96	1%
Admits	79	85	-7%
Discharges	84	80	5%

Data	Jubili	ILLEU	w	וויוט		Dy I'	TOTILLI
	Jul	Aug	Sep	Oct	Nov	Dec	% Months Submitted
Admissions							100%
Discharges							100%
	1 or mo	re Record	ls Sub	mitted t	o DMHA	S	



^{*} State Avg based on 7 Active Office of Forensic Evaluation Programs

Reporting Period: July 2017 - December 2017 (Data as of Mar 21, 2018)

Program Activity


Measure	Actual	1 Yr Ago	Variance %	
Unique Clients	2	4	-50%	•
Admits	1	3	-67%	•
Discharges	1	4	-75%	•

Data Submitted to DMHAS by Month

Jul Aug Sep Oct Nov Dec % Months Submitted

Admissions 17%

Discharges 17%



^{*} State Avg based on 0 Active Office of Forensic Evaluation Programs

OFE - Norwich 3

Office of Forensic Evaluation

Mental Health - Forensics Community-based - Office of Forensic Evaluation

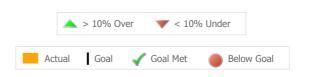
Connecticut Dept of Mental Health and Addiction Services
Program Quality Dashboard

Reporting Period: July 2017 - December 2017 (Data as of Mar 21, 2018)

Program Activity

Measure	Actual	1 Yr Ago	Variance %	
Unique Clients	1	1	0%	
Admits	-	1	-100%	•
Discharges	1	-		





^{*} State Avg based on 0 Active Office of Forensic Evaluation Programs