Natchaug Hospital

Mansfield Center, CT

Connecticut Dept of Mental Health and Addiction Services
Provider Quality Dashboard

Reporting Period: July 2017 - December 2017 (Data as of Mar 21, 2018)

Provider Activity

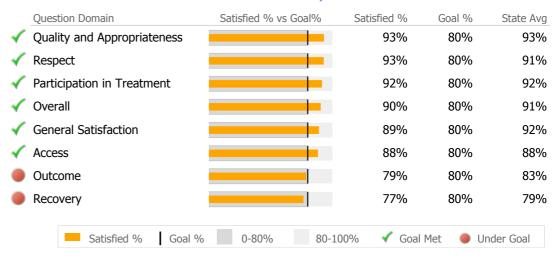




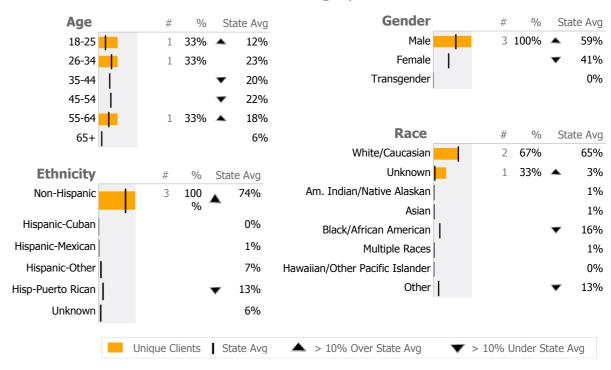
Clients by Level of Care

Program Type	Level of Care Type	#	%
Mental Health	1		
	Inpatient Services	3	100.0%

Consumer Satisfaction Survey (Based on 168 FY17 Surveys)



Client Demographics



189 Storrs Rd. AIP 849-110

Natchaug Hospital

Mental Health - Inpatient Services - Acute Psychiatric

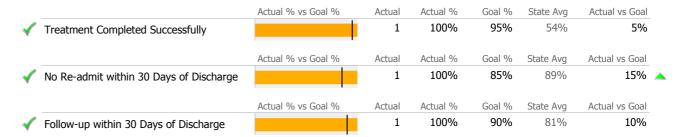
Connecticut Dept of Mental Health and Addiction Services Program Quality Dashboard

Reporting Period: July 2017 - December 2017 (Data as of Mar 21, 2018)

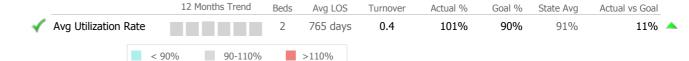
Program Activity

Measure	Actual	1 Yr Ago	Variance %	
Unique Clients	3	3	0%	
Admits	-	1	-100%	•
Discharges	1	1	0%	
Bed Days	372	409	-9%	

Discharge Outcomes



Bed Utilization



Data Submitted to DMHAS by Month

	Jul	Aug	Sep	Oct	Nov	Dec	% Months Submitted
Admissions							0%
Discharges							17%
	1 or mo	re Recoi	rds Subn	nitted to	DMHAS		



^{*} State Avg based on 29 Active Acute Psychiatric Programs

23 Hour Obs Flex Bed 704602

Natchaug Hospital

Addiction - Inpatient Services - Observation Bed

Connecticut Dept of Mental Health and Addiction Services Program Quality Dashboard

Reporting Period: July 2017 - December 2017 (Data as of Mar 21, 2018)

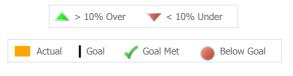
Program Activity

Measure	Actual	1 Yr Ago	Variance %
Unique Clients	0		
Admits	-	-	
Discharges	_	_	

Data Submission Quality

Data Entry	Actual	State Avg
Valid NOMS Data	N/A	NaN
Valid TEDS Data	N/A	NaN
On-Time Periodic	Actual	State Avg
6 Month Updates	N/A	N/A
Cooccurring	Actual	State Avg
MH Screen Complete	N/A	N/A
SA Screen Complete	N/A	N/A

Data Submitted to DMHAS by Month
Jul Aug Sep Oct Nov Dec % Months Submitted Admissions 0% 0% Discharges 1 or more Records Submitted to DMHAS



^{*} State Avg based on 0 Active Observation Bed Programs

Intermediate Care Contract

Natchaug Hospital

Mental Health - Inpatient Services - Acute Pyschiatric - Intermediate

Connecticut Dept of Mental Health and Addiction Services Program Quality Dashboard

Reporting Period: July 2017 - December 2017 (Data as of Mar 21, 2018)

Program Activity

Measure	Actual	1 Yr Ago	Variance %	
Unique Clients	0	16		\blacktriangledown
Admits	-	19	-100%	•
Discharges	-	20	-100%	•

Data Submission Quality

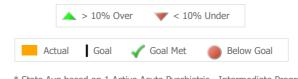
Data Entry	Actual	State Avg
Valid NOMS Data	N/A	NaN
On-Time Periodic	Actual	State Avg
6 Month Updates	N/A	N/A
Cooccurring	Actual	State Avg
MH Screen Complete	N/A	0%
SA Screen Complete	N/A	0%

Discharge Outcomes

Avg Utilization Rate		3	N/A	N/A	0%	90%	47%	-90%	
12 M	onths Trend	Beds	Avg LOS	Turnover	Actual %	Goal %	State Avg	Actual vs Goal	
Bed Utilization									
Improved/Maintained Axis V GA	F Score			N/A	N/A	95%	100%	-95%	_
National Recovery Measures (NOMS)	Actual %	% vs Goal %	Actual	Actual %	Goal %	State Avg	Actual vs Goal	
Recovery									
Follow-up within 30 Days of Dis	scharge			N/A	N/A	90%	84%	N/A	
		Actual 9	% vs Goal %	Actual	Actual %	Goal %	State Avg	Actual vs Goal	
No Re-admit within 30 Days of	Discharge			N/A	N/A	85%	96%	N/A	
		Actual %	% vs Goal %	Actual	Actual %	Goal %	State Avg	Actual vs Goal	
Treatment Completed Successf	ully			N/A	N/A	95%	100%	N/A	
		Actual 9	% vs Goal %	Actual	Actual %	Goal %	State Avg	Actual vs Goal	

Data Submitted to DMHAS by Month

Data	Jul	Aug		Oct	Nov	Dec	% Months Submitted
Admissions							0%
Discharges							0%
	1 or mo	re Record	ls Sub	mitted to	DMHA	S	



^{*} State Avg based on 1 Active Acute Pyschiatric - Intermediate Programs