#### Leeway Inc.

New Haven, CT

Connecticut Dept of Mental Health and Addiction Services Provider Quality Dashboard

Reporting Period: July 2017 - December 2017 (Data as of Mar 21, 2018)

# **Provider Activity**





### Clients by Level of Care

Program Type  Mental Health	Level of Care Type	π	
Picital ficaldi	Case Management	35	100.0%

#### Consumer Satisfaction Survey (Based on 33 FY17 Surveys)



#### Client Demographics

Age	#	%	State Avg	Gender	#	%	State Avg
18-25	3	9%	12%	Male	23	66%	59%
26-34	6	17%	23%	Female 📙	12	34%	41%
35-44	1	3%	<b>▼</b> 20%	Transgender			0%
45-54	10	29%	22%				
55-64	11	31%	<b>18%</b>				
65+	4	11%	6%	Race	#	%	State Avg
				Black/African American	22	63%	<b>16%</b>
<b>Ethnicity</b>	#	%	State Avg	White/Caucasian	10	29%	<b>▼</b> 65%
Non-Hispanic	31	89%	<b>1</b> 74%	Other <mark>I</mark>	3	9%	13%
Hisp-Puerto Rican	2	6%	13%	Am. Indian/Native Alaskan			1%
Hispanic-Mexican	1	3%	1%	Asian			1%
Hispanic-Other	1	3%	7%	Multiple Races			1%
•		370		Hawaiian/Other Pacific Islander			0%
Hispanic-Cuban			0%	Unknown			3%
Unknown			6%				
,							
	Unique C	Clients	State Avg	▲ > 10% Over State Avg	> 10% U	Inder S	tate Avg

#### 451 Putnm Next Stp Dv 2 931555

Leeway Inc.

Mental Health - Case Management - Supportive Housing - Development

Connecticut Dept of Mental Health and Addiction Services Program Quality Dashboard

Reporting Period: July 2017 - December 2017 (Data as of Mar 21, 2018)

# **Program Activity**

Measure	Actual	1 Yr Ago	Variance %	
Unique Clients	17	19	-11%	•
Admits	1	2	-50%	•
Discharges	2	4	-50%	•
Service Hours	614	774	-21%	•

### Recovery

	National Recovery Measures (NOMS)	Actual % vs Goal %	Actual	Actual %	Goal %	State Avg	Actual vs Goal	
1	Stable Living Situation		17	100%	85%	90%	15%	4
	Service Utilization							
		Actual % vs Goal %	Actual	Actual %	Goal %	State Avg	Actual vs Goal	
1	Clients Receiving Services		15	100%	90%	93%	10%	

#### **Data Submission Quality**

Data Entry	Д	ctual State	Avg
√ Valid NOMS Data	1	00% 9	8%
On-Time Periodic	A	ctual State	Avg
√ 6 Month Updates	1	00% 8	1%





<sup>\*</sup> State Avg based on 52 Active Supportive Housing – Development Programs

#### **Leeway Welton 552**

Leeway Inc.

Mental Health - Case Management - Supportive Housing - Development

# Connecticut Dept of Mental Health and Addiction Services Program Quality Dashboard

Reporting Period: July 2017 - December 2017 (Data as of Mar 21, 2018)

# **Program Activity**

Measure	Actual	1 Yr Ago	Variance %
Unique Clients	5	5	0%
Admits	1	-	
Discharges	-	-	
Service Hours	253	196	29% 🔺

# Recovery

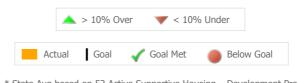
	National Recovery Measures (NOMS)	Actual % vs Goal %	Actual	Actual %	Goal %	State Avg	Actual vs Goal
$\checkmark$	Stable Living Situation		5	100%	85%	90%	15%
	Service Utilization						
		Actual % vs Goal %	Actual	Actual %	Goal %	State Avg	Actual vs Goal
1	Clients Receiving Services		5	100%	90%	93%	10%

#### **Data Submission Quality**

6 Month Updates	75%	81%
On-Time Periodic	Actual	State Avg
Valid NOMS Data	100%	98%
Data Entry	Actual	State Avg

Data Submitted to DMHAS by Month

	Jul	Aug	Sep	Oct	Nov	Dec	% Months Submitted
Admissions							17%
Discharges							0%
Services							100%
	1 or mo	ore Record	s Subr	mitted to	DMHAS		



<sup>\*</sup> State Avg based on 52 Active Supportive Housing – Development Programs

#### **Next Steps SupportiveHsg931551**

Leeway Inc.

Mental Health - Case Management - Supportive Housing - Development

Connecticut Dept of Mental Health and Addiction Services Program Quality Dashboard

Reporting Period: July 2017 - December 2017 (Data as of Mar 21, 2018)

# **Program Activity**

Measure	Actual	1 Yr Ago	Variance %	
Unique Clients	9	8	13%	•
Admits	-	1	-100%	•
Discharges	1	-		
Service Hours	239	203	18%	•

#### Recovery




#### **Data Submission Quality**



#### Data Submitted to DMHAS by Month

Data	Jul	Aug	Sep	Oct	Nov	Dec	% Months Submitted
Admissions							0%
Discharges							17%
Services							100%
	1 or mo	ore Record	ls Subm	itted to	DMHAS		



<sup>\*</sup> State Avg based on 52 Active Supportive Housing – Development Programs

#### **Pilots Housing CaseMgmt931-290**

Leeway Inc.

Mental Health - Case Management - Supportive Housing - Scattered Site

Connecticut Dept of Mental Health and Addiction Services Program Quality Dashboard

Reporting Period: July 2017 - December 2017 (Data as of Mar 21, 2018)

100%

90%

94%

10%

# **Program Activity**

Measure	Actual	1 Yr Ago	Variance %
Unique Clients	5	5	0%
Admits	-	-	
Discharges	-	-	
Service Hours	95	162	-41% 🔻

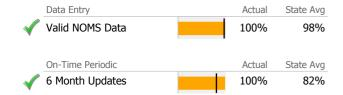
# Recovery

Clients Receiving Services

	National Recovery Measures (NOMS)	Actual % vs Goal %	Actual	Actual %	Goal %	State Avg	Actual vs Goal	
1	Stable Living Situation		5	100%	85%	86%	15%	_
	Service Utilization							
		Actual % vs Goal %	Actual	Actual %	Goal %	State Avg	Actual vs Goal	

5

#### **Data Submission Quality**



#### Data Submitted to DMHAS by Month

Data	Jul	Aug	Sep	Oct	Nov	Dec	% Months Submitted
Admissions							0%
Discharges							0%
Services							100%
	1 or more Records Submitted to DMHAS						



<sup>\*</sup> State Avg based on 71 Active Supportive Housing – Scattered Site Programs