Kuhn Employment Opportunities Inc.


Meriden, CT

Connecticut Dept of Mental Health and Addiction Services Provider Quality Dashboard

Reporting Period: July 2017 - December 2017 (Data as of Mar 21, 2018)

Provider Activity

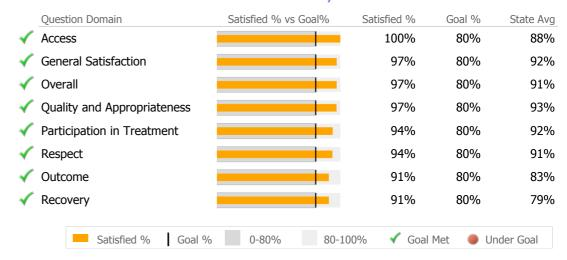




Clients by Level of Care

Program Type	Level of Care Type	#	%
Mental Health			
	Employment Services	119	100.0%

Consumer Satisfaction Survey (Based on 33 FY17 Surveys)



Client Demographics

Age	#	%	State Avg	Gender	#	%	State Avg
18-25	3	3%	12%	Male Male	65	55%	59%
26-34	23	19%	23%	Female	54	45%	41%
35-44	28	24%	20%	Transgender			0%
45-54	29	25%	22%				
55-64	31	26%	18%				
65+	4	3%	6%	Race	#	%	State Avg
				White/Caucasian	95	80%	▲ 65%
Ethnicity	#	%	State Avg	Black/African American	19	16%	16%
Non-Hispanic	111	93%	▲ 74%	Other	3	3%	13%
Unknown	4	3%	6%	Asian	2	2%	1%
Hispanic-Other	2	2%	7%	Am. Indian/Native Alaskan			1%
Hisp-Puerto Rican	2	2%	▼ 13%	Multiple Races			1%
·	_	270	•	Hawaiian/Other Pacific Islander			0%
Hispanic-Cuban			0%	Unknown			3%
Hispanic-Mexican			1%				
	Unique	Clients	State Avg	▲ > 10% Over State Avg	> 10% (Inder S	tate Avg

Supported Employment 370270

Kuhn Employment Opportunities Inc.

Mental Health - Employment Services - Employment Services

Connecticut Dept of Mental Health and Addiction Services Program Quality Dashboard

Reporting Period: July 2017 - December 2017 (Data as of Mar 21, 2018)

Program Activity

Measure	Actual	1 Yr Ago	Variance %	
Unique Clients	107	142	-25%	•
Admits	18	37	-51%	•
Discharges	19	55	-65%	•
Service Hours	1,011	1,412	-28%	•

Recovery

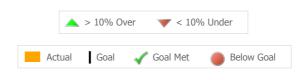
	National Recovery Measures (NOMS)	Actual % vs Goal %	Actual	Actual %	Goal %	State Avg	Actual vs Goal
√	Employed		41	38%	35%	45%	3%
	Service Utilization						
		Actual % vs Goal %	Actual	Actual %	Goal %	State Avg	Actual vs Goal
	Clients Receiving Services		72	82%	90%	96%	-8%

Data Submission Quality

Data Entry	Actual	State Avg
√ Valid NOMS Data	100%	97%
On-Time Periodic	Actual	State Avg
6 Month Updates	100%	92%

Data Submitted to DMHAS by Month

	Ju	l Aug		Oct	Nov	Dec	% Months Submitted
Admissions							100%
Discharges							100%
Services							100%
	1 or	more Rec	ords Sub	omitted t	o DMHA	S	



^{*} State Avg based on 41 Active Employment Services Programs

Voc Mentor Program 307-272

Kuhn Employment Opportunities Inc.

Mental Health - Employment Services - Employment Services

Connecticut Dept of Mental Health and Addiction Services Program Quality Dashboard

Reporting Period: July 2017 - December 2017 (Data as of Mar 21, 2018)

Program Activity

Measure	Actual	1 Yr Ago	Variance %	
Unique Clients	13	11	18%	•
Admits	2	2	0%	
Discharges	1	-		
Service Hours	109	111	-2%	

Recovery

	National Recovery Measures (NOMS)	Actual % vs Goal %	Actual	Actual %	Goal %	State Avg	Actual vs Goal	
\checkmark	Employed		13	100%	35%	45%	65%	^
	Service Utilization							
		Actual % vs Goal %	Actual	Actual %	Goal %	State Avg	Actual vs Goal	
	Clients Receiving Services		12	100%	90%	96%	10%	

Data Submission Quality

Data Entry	Ac	tual	State Avg
Valid NOMS Data	10	0%	97%
On-Time Periodic	Ac	tual	State Avg
6 Month Updates	10	0%	92%

Data Submitted to DMHAS by Month

