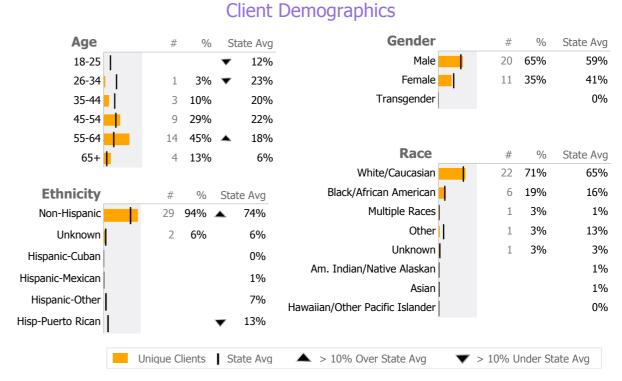
### **Homes with Hope (formerly Interfaith Housing)**

Unknown, NA

Connecticut Dept of Mental Health and Addiction Services Provider Quality Dashboard

Reporting Period: July 2017 - December 2017 (Data as of Mar 21, 2018)

#### **Provider Activity** Monthly Trend Measure Actual 1 Yr Ago Variance % **Unique Clients** 31 31 0% **-100%** ▼ Admits Discharges Service Hours 33% 🔺 137 103 > 10% Over 1 Yr Ago > 10% Under 1Yr Ago Clients by Level of Care Program Type Level of Care Type % **Mental Health** Case Management 31 100.0%



Survey Data Not Available

#### **Next Step Dev Fair St126550**

Homes with Hope (formerly Interfaith Housing)

Mental Health - Case Management - Supportive Housing - Development

Connecticut Dept of Mental Health and Addiction Services Program Quality Dashboard

Reporting Period: July 2017 - December 2017 (Data as of Mar 21, 2018)

# **Program Activity**

| Measure        | Actual | 1 Yr Ago | Variance % |
|----------------|--------|----------|------------|
| Unique Clients | 5      | 5        | 0%         |
| Admits         | -      | -        |            |
| Discharges     | -      | -        |            |
| Service Hours  | _      | _        |            |

## Recovery

| National Recovery Measures (NOMS) | Actual % vs Goal % | Actual | Actual % | Goal % | State Avg | Actual vs Goal |
|-----------------------------------|--------------------|--------|----------|--------|-----------|----------------|
| Stable Living Situation           |                    | 0      | 0%       | 85%    | 90%       | -85%           |

#### Service Utilization

|                            | Actual % vs Goal % | Actual | Actual % | Goal % | State Avg | Actual vs Goal |
|----------------------------|--------------------|--------|----------|--------|-----------|----------------|
| Clients Receiving Services |                    | 0      | 0%       | 90%    | 93%       | N/A 🤻          |

# **Data Submission Quality**

| Data Entry       | Actual | State Avg |
|------------------|--------|-----------|
| Valid NOMS Data  | N/A    | 98%       |
| On-Time Periodic | Actual | State Avg |
| 6 Month Updates  | 0%     | 81%       |

|            | Jul     | Aug      | Sep     | Oct       | Nov   | Dec | % Months Submitted |
|------------|---------|----------|---------|-----------|-------|-----|--------------------|
| Admissions |         |          |         |           |       |     | 0%                 |
| Discharges |         |          |         |           |       |     | 0%                 |
| Services   |         |          |         |           |       |     | 0%                 |
|            | 1 or mo | re Recor | ds Subm | nitted to | DMHAS |     |                    |



<sup>\*</sup> State Avg based on 52 Active Supportive Housing – Development Programs

### **Next Step Dev. Hales Court, Westport**

Homes with Hope (formerly Interfaith Housing)

Mental Health - Case Management - Supportive Housing - Development

Connecticut Dept of Mental Health and Addiction Services Program Quality Dashboard

Reporting Period: July 2017 - December 2017 (Data as of Mar 21, 2018)

# **Program Activity**

| Measure        | Actual | 1 Yr Ago | Variance % |
|----------------|--------|----------|------------|
| Unique Clients | 11     | 11       | 0%         |
| Admits         | -      | -        |            |
| Discharges     | -      | -        |            |
| Service Hours  | _      | _        |            |

# Recovery

| National Recovery Measures (NOMS) | Actual % vs Goal % | Actual | Actual % | Goal % | State Avg | Actual vs Goal |   |
|-----------------------------------|--------------------|--------|----------|--------|-----------|----------------|---|
| Stable Living Situation           |                    | 0      | 0%       | 85%    | 90%       | -85%           | _ |
| Service Utilization               |                    |        |          |        |           |                |   |
|                                   | Actual % vs Goal % | Actual | Actual % | Goal % | State Avg | Actual vs Goal |   |
| Clients Receiving Services        |                    | 0      | 0%       | 90%    | 93%       | N/A            |   |

## **Data Submission Quality**

| Data Entry       | Actual | State Avg |
|------------------|--------|-----------|
| Valid NOMS Data  | N/A    | 98%       |
| On-Time Periodic | Actual | State Avg |
| 6 Month Updates  | 0%     | 81%       |

| Data       | Jul     | Aug       |         | Oct       | Nov   | Dec | % Months Submitted |
|------------|---------|-----------|---------|-----------|-------|-----|--------------------|
| Admissions |         |           |         |           |       |     | 0%                 |
| Discharges |         |           |         |           |       |     | 0%                 |
| Services   |         |           |         |           |       |     | 0%                 |
|            | 1 or mo | re Record | ds Subn | nitted to | DMHAS | 5   |                    |



### **Next Steps SupportiveHsg126551**

Homes with Hope (formerly Interfaith Housing)

Mental Health - Case Management - Supportive Housing - Development

Connecticut Dept of Mental Health and Addiction Services Program Quality Dashboard

Reporting Period: July 2017 - December 2017 (Data as of Mar 21, 2018)

# **Program Activity**

| Measure        | Actual | 1 Yr Ago | Variance % |   |
|----------------|--------|----------|------------|---|
| Unique Clients | 15     | 15       | 0%         |   |
| Admits         | -      | 1        | -100%      | • |
| Discharges     | -      | -        |            |   |
| Service Hours  | 137    | 103      | 33%        | • |

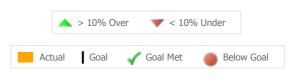
# Recovery

| National Recovery Measures (NOMS) | Actual % vs Goal % | Actual | Actual % | Goal % | State Avg | Actual vs Goal |          |
|-----------------------------------|--------------------|--------|----------|--------|-----------|----------------|----------|
| Stable Living Situation           |                    | 9      | 60%      | 85%    | 90%       | -25%           | <b>V</b> |
| Service Utilization               |                    |        |          |        |           |                |          |
|                                   | Actual % vs Goal % | Actual | Actual % | Goal % | State Avg | Actual vs Goal |          |
| Clients Receiving Services        |                    | 9      | 60%      | 90%    | 93%       | -30%           | _        |

### **Data Submission Quality**

| Data Entry       | Actual | State Avg |
|------------------|--------|-----------|
| Valid NOMS Data  | 96%    | 98%       |
| On-Time Periodic | Actual | State Avg |
| 6 Month Updates  | 60%    | 81%       |

| Data       | Jul                                  | Aug | Sep | Oct | Nov | Dec | % Months Submitted |
|------------|--------------------------------------|-----|-----|-----|-----|-----|--------------------|
| Admissions |                                      |     |     |     |     |     | 0%                 |
| Discharges |                                      |     |     |     |     |     | 0%                 |
| Services   |                                      |     |     |     |     |     | 100%               |
|            | 1 or more Records Submitted to DMHAS |     |     |     |     |     |                    |



<sup>\*</sup> State Avg based on 52 Active Supportive Housing – Development Programs

### **Permanent Supportive Housing**

Homes with Hope (formerly Interfaith Housing)

Mental Health - Case Management - Supportive Housing - Scattered Site

Connecticut Dept of Mental Health and Addiction Services Program Quality Dashboard

Reporting Period: July 2017 - December 2017 (Data as of Mar 21, 2018)

N/A

90%

94%

N/A 🔻

# **Program Activity**

| Measure        | Actual | 1 Yr Ago | Variance % |
|----------------|--------|----------|------------|
| Unique Clients | 0      |          |            |
| Admits         | -      | -        |            |
| Discharges     | -      | -        |            |
| Service Hours  | _      | _        |            |

# Recovery

Clients Receiving Services

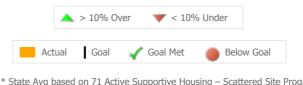
| National Recovery Measures (NOMS) | Actual % vs Goal % | Actual | Actual % | Goal % | State Avg | Actual vs Goal |   |
|-----------------------------------|--------------------|--------|----------|--------|-----------|----------------|---|
| Stable Living Situation           |                    | N/A    | N/A      | 85%    | 86%       | -85%           | , |
| Service Utilization               |                    |        |          |        |           |                |   |
|                                   | Actual % vs Goal % | Actual | Actual % | Goal % | State Avg | Actual vs Goal |   |

N/A

### **Data Submission Quality**

| Data Entry       | Actual | State Avg |
|------------------|--------|-----------|
| Valid NOMS Data  | N/A    | 98%       |
| On-Time Periodic | Actual | State Avg |
| 6 Month Updates  | N/A    | 82%       |

| Data       | Jul Aug         | Sep Oct Nov          | Dec | % Months Submitted |
|------------|-----------------|----------------------|-----|--------------------|
| Admissions |                 |                      |     | 0%                 |
| Discharges |                 |                      |     | 0%                 |
|            | 1 or more Recor | ds Submitted to DMHA | S   |                    |



<sup>\*</sup> State Avg based on 71 Active Supportive Housing – Scattered Site Programs