Reporting Period: July 2017 - December 2017 (Data as of Mar 21, 2018)

Provider Activity





Clients by Level of Care

Program Type	Level of Care Type	#	%
Mental Health			
	Case Management	235	100.0%

Consumer Satisfaction Survey (Based on 178 FY17 Surveys)



Client Demographics

						_				
Age		#	%	Sta	ate Avg	Gender		#	%	State Avg
18-25		16	7%		12%	Male Male		144	61%	59%
26-34	1	53	23%		23%	Female		91	39%	41%
35-44		41	17%		20%	Transgender				0%
45-54		39	17%		22%					
55-64		69	29%	•	18%					
65+		17	7%		6%	Race		#	%	State Avg
						White/Caucasian		150	64%	65%
Ethnicity		#	%	Stat	e Avg	Black/African American 📙		61	26%	16%
Non-Hispanic	2	02	86%	_	74%	Other		18	8%	13%
Hispanic-Other		16	7%		7%	Asian		3	1%	1%
Hisp-Puerto Rican		14	6%		13%	Multiple Races		2	1%	1%
•		2	1%		6%	Unknown		1	0%	3%
Unknown						Am. Indian/Native Alaskan				1%
Hispanic-Cuban		1	0%		0%	Hawaiian/Other Pacific Islander				0%
Hispanic-Mexican					1%	,				
	Uniqu	ie C	lients	Sta	ate Avg	▲ > 10% Over State Avg	>	10% U	nder St	ate Avg

Community Integration - Region 4 (524-310)

Guardian Ad Litem

Mental Health - Case Management - Standard Case Management

Connecticut Dept of Mental Health and Addiction Services Program Quality Dashboard

Reporting Period: July 2017 - December 2017 (Data as of Mar 21, 2018)

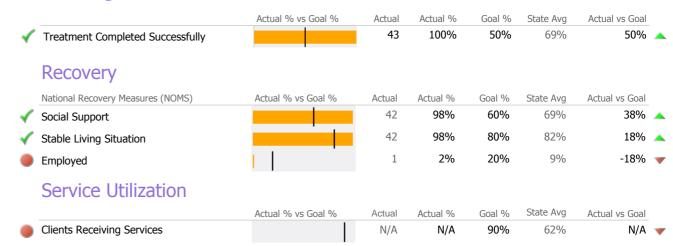
Program Activity

Measure	Actual	1 Yr Ago	Variance %	
Unique Clients	43	42	2%	
Admits	1	3	-67%	•
Discharges	43	3	1333%	•
Service Hours	293	1,783	-84%	•

Data Submission Quality



Discharge Outcomes







^{*} State Avg based on 30 Active Standard Case Management Programs

Melissa's Project - Region 2 - 524301

Guardian Ad Litem

Mental Health - Case Management - Standard Case Management

Connecticut Dept of Mental Health and Addiction Services Program Quality Dashboard

Reporting Period: July 2017 - December 2017 (Data as of Mar 21, 2018)

Program Activity

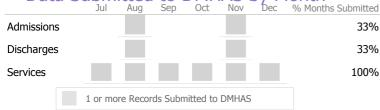
Measure	Actual	1 Yr Ago	Variance %	
Unique Clients	78	78	0%	
Admits	2	4	-50%	•
Discharges	29	6	383%	•
Service Hours	2,015	3,155	-36%	•

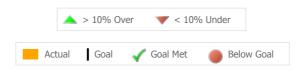
Data Submission Quality



Discharge Outcomes







^{*} State Avg based on 30 Active Standard Case Management Programs

Melissa's Project Region 5 - 524300

Guardian Ad Litem

Mental Health - Case Management - Standard Case Management


Connecticut Dept of Mental Health and Addiction Services Program Quality Dashboard

Reporting Period: July 2017 - December 2017 (Data as of Mar 21, 2018)

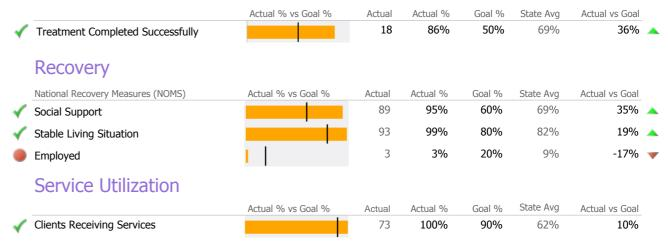
Program Activity

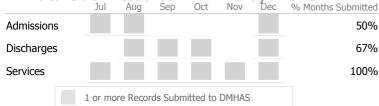
Measure	Actual	1 Yr Ago	Variance %	
Unique Clients	94	93	1%	
Admits	5	3	67%	•
Discharges	21	5	320%	•
Service Hours	2,715	3,262	-17%	•

Data Submission Quality



Discharge Outcomes







^{*} State Avg based on 30 Active Standard Case Management Programs

Region 1 – New Program 312

Guardian Ad Litem

Mental Health - Case Management - Standard Case Management

Connecticut Dept of Mental Health and Addiction Services Program Quality Dashboard

Reporting Period: July 2017 - December 2017 (Data as of Mar 21, 2018)


Program Activity

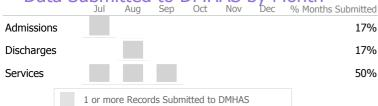
Measure	Actual	1 Yr Ago	Variance %	
Unique Clients	21	21	0%	
Admits	1	-		
Discharges	21	1	2000% 🔺	
Service Hours	184	632	-71% 🔻	

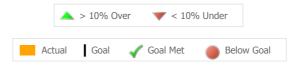
Data Submission Quality



Discharge Outcomes







^{*} State Avg based on 30 Active Standard Case Management Programs

YAS - Guardian Ad Litem - 524 - 311

Guardian Ad Litem

Mental Health - Case Management - Standard Case Management

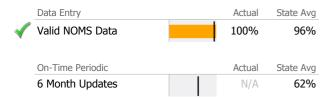
Connecticut Dept of Mental Health and Addiction Services Program Quality Dashboard

Reporting Period: July 2017 - December 2017 (Data as of Mar 21, 2018)


Program Activity

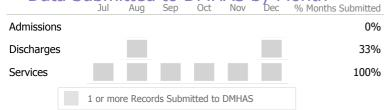
Measure	Actual	1 Yr Ago	Variance %	
Unique Clients	4	5	-20%	•
Admits	-	1	-100%	•
Discharges	4	1	300%	•
Service Hours	125	170	-26%	•

Data Submission Quality



Discharge Outcomes







^{*} State Avg based on 30 Active Standard Case Management Programs