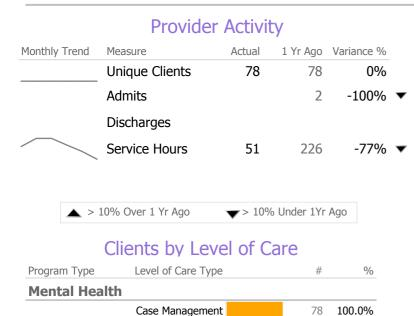
#### **Day Kimball Hospital**

Putnam, CT

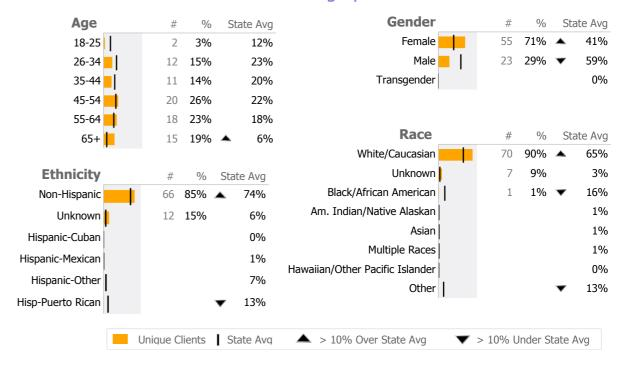
Connecticut Dept of Mental Health and Addiction Services Provider Quality Dashboard

Reporting Period: July 2017 - December 2017 (Data as of Mar 21, 2018)





#### **Client Demographics**



#### **Clinical Case Management**

Day Kimball Hospital

Mental Health - Case Management - Standard Case Management

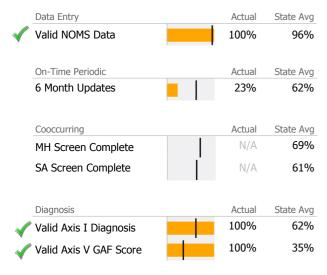
Connecticut Dept of Mental Health and Addiction Services Program Quality Dashboard

Reporting Period: July 2017 - December 2017 (Data as of Mar 21, 2018)

### **Program Activity**

Measure	Actual	1 Yr Ago	Variance %	
Unique Clients	78	78	0%	
Admits	-	2	-100%	•
Discharges	-	-		
Service Hours	51	226	-77%	•

# **Data Submission Quality**

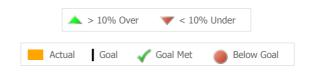


# **Discharge Outcomes**

		Actual % vs Goal %	Actual	Actual %	Goal %	State Avg	Actual vs Goal	
	Treatment Completed Successfully		N/A	N/A	50%	69%	N/A	
	Recovery							
	National Recovery Measures (NOMS)	Actual % vs Goal %	Actual	Actual %	Goal %	State Avg	Actual vs Goal	
$\checkmark$	Social Support		65	83%	60%	69%	23%	_
$\checkmark$	Stable Living Situation		74	95%	80%	82%	15%	_
	Employed		15	19%	20%	9%	-1%	
	Service Utilization							
		Actual % vs Goal %	Actual	Actual %	Goal %	State Avg	Actual vs Goal	
	Clients Receiving Services		18	23%	90%	62%	-67%	_

### Data Submitted to DMHAS by Month

	Jul	Aug	Sep	Oct	Nov	Dec	% Months Submitted
Admissions							0%
Discharges							0%
Services							17%
	1 or more Records Submitted to DMHAS						



<sup>\*</sup> State Avg based on 30 Active Standard Case Management Programs