Charlotte Hungerford Hospital

Torrington, CT

Connecticut Dept of Mental Health and Addiction Services Provider Quality Dashboard

Reporting Period: July 2017 - December 2017 (Data as of Mar 21, 2018)

Provider Activity

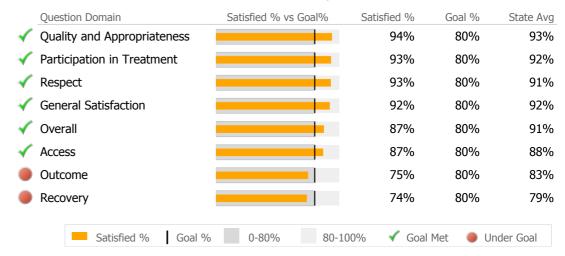




Clients by Level of Care

Program Type	Level of Care Type	#	%
Mental Health			
	Outpatient	1,752	87.4%
	Case Management	193	9.6%
Addiction			
	Case Management	59	2.9%

Consumer Satisfaction Survey (Based on 207 FY17 Surveys)



Client Demographics

Age	#	%	State Avg	Gender		#	%	State Avg
18-25	145	7%	12%	Female		1,203	61%	41 %
26-34	333	17%	23%	Male		774	39%	▼ 59%
35-44	358	18%	20%	Transgender				0%
45-54	466	24%	22%					
55-64	452	23%	18%					
65+	224	11%	6%	Race		#	%	State Avg
				White/Caucasian		1,832	93%	▲ 65%
Ethnicity	#	%	State Avg	Other		57	3%	13%
Non-Hispanic	1,881	95%	▲ 74%	Black/African American		53	3%	▼ 16%
Hispanic-Other	54	3%	7%	Unknown		22	1%	3%
Unknown	27	1%	6%	Asian		7	0%	1%
Hisp-Puerto Rican	15	1%	▼ 13%	Am. Indian/Native Alaskan		5	0%	1%
Į.			•	Multiple Races		3	0%	1%
Hispanic-Cuban	1	0%	0%	Hawaiian/Other Pacific Islander				0%
Hispanic-Mexican	1	0%	1%					
_	Unique C	lients	State Avg	▲ > 10% Over State Avg	▼ :	> 10% U	nder S	tate Avg

Addiction Case Management - Torrington

Charlotte Hungerford Hospital

Addiction - Case Management - Standard Case Management

Connecticut Dept of Mental Health and Addiction Services Program Quality Dashboard

Reporting Period: July 2017 - December 2017 (Data as of Mar 21, 2018)

Program Activity

Measure	Actual	1 Yr Ago	Variance %	
Unique Clients	59	97	-39%	•
Admits	37	72	-49%	•
Discharges	18	71	-75%	•
Service Hours	62	117	-47%	•

Data Submission Quality

Data Entry	Actual	State Avg
Valid NOMS Data	93%	99%
On Time Pariedia	Ashval	Chaha Assa
On-Time Periodic	Actual	State Avg
6 Month Updates	0%	50%

Discharge Outcomes

		Actual % vs Goal %	Actual	Actual %	Goal %	State Avg	Actual vs Goal	
\checkmark	Treatment Completed Successfully		10	56%	50%	76%	6%	
	Recovery							
	National Recovery Measures (NOMS)	Actual % vs Goal %	Actual	Actual %	Goal %	State Avg	Actual vs Goal	
	Employed		11	19%	20%	23%	-1%	
	Stable Living Situation		43	73%	80%	84%	-7%	
	Self Help		11	19%	60%	70%	-41%	_
	Service Utilization							
		Actual % vs Goal %	Actual	Actual %	Goal %	State Avg	Actual vs Goal	
	Clients Receiving Services		20	49%	90%	77%	-41%	_

Data Submitted to DMHAS by Month

	Jul	Aug	Sep	Oct	Nov	Dec	% Months Submitted
Admissions							67%
Discharges							50%
Services							67%
	1 or mo	re Record	ds Subm	nitted to	DMHAS		



^{*} State Avg based on 13 Active Standard Case Management Programs

MH Svs to the Homeless 503294

Charlotte Hungerford Hospital

Mental Health - Case Management - Outreach & Engagement

Connecticut Dept of Mental Health and Addiction Services Program Quality Dashboard

Reporting Period: July 2017 - December 2017 (Data as of Mar 21, 2018)

Program Activity

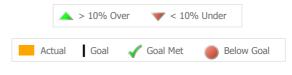
Measure	Actual	1 Yr Ago	Variance %
Unique Clients	193	193	0%
Admits	-	-	
Discharges	-	-	
Service Hours	-	-	

Service Engagement

Homeless Outreach	Actual % vs Goal %	Actual	Actual %	Goal %	State Avg	Actual vs Goal
at least 1 Service within 180 days		0	0%	50%	94%	-50%

Data Submitted to DMHAS by Month

		Jul	Aug	Sep	Oct	Nov	Dec	% Months Submitted
Admission	S							0%
Discharge	S							0%
Services								0%
		1 or mo	re Recor	ds Subn	nitted to	DMHAS		



^{*} State Avg based on 39 Active Outreach & Engagement Programs

Outpatient 503-210

Charlotte Hungerford Hospital

Mental Health - Outpatient - Standard Outpatient

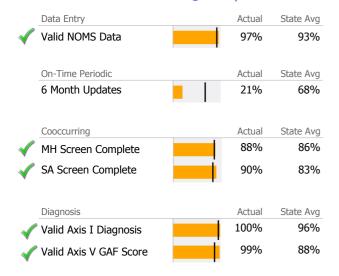
Connecticut Dept of Mental Health and Addiction Services Program Quality Dashboard

Reporting Period: July 2017 - December 2017 (Data as of Mar 21, 2018)

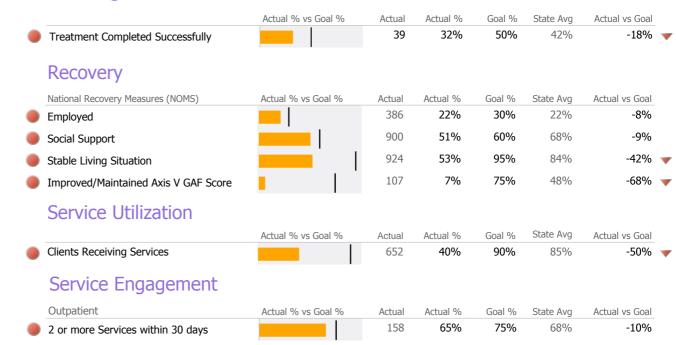
Program Activity

Measure	Actual	1 Yr Ago	Variance %	
Unique Clients	1,752	1,636	7%	
Admits	243	292	-17%	•
Discharges	121	143	-15%	•
Service Hours	3,310	1,022		

Data Submission Quality



Discharge Outcomes



Data Submitted to DMHAS by Month

Data	Jul	Aug	Sep	Oct	Nov	Dec	% Months Submitted
Admissions							100%
Discharges							100%
Services							100%
	1 or m	ore Record	ls Subm	itted to	DMHAS		



^{*} State Avg based on 92 Active Standard Outpatient Programs