Yale-New Haven Hospital

New Haven, CT

Connecticut Dept of Mental Health and Addiction Services Provider Quality Dashboard

Reporting Period: July 2016 - March 2017 (Data as of Jun 08, 2017)

Provider Activity

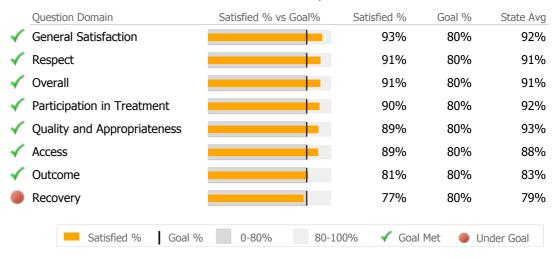




Clients by Level of Care

Program Type	Level of Care Type		#	%
Mental Health				
	Outpatient		189	54.3%
	Crisis Services		159	45.7%

Consumer Satisfaction Survey (Based on 135 FY16 Surveys)



Client Demographics

Age		#	%	State Avg	Gender	#	%	State Avg
18-25		29	8%	14%	Female	179	52%	40%
26-34		67	19%	24%	Male	167	48%	▼ 60%
35-44		66	19%	20%	Transgender			0%
45-54	•	95	27%	22%				
55-64	•	78	22%	16%				
65+		12	3%	5%	Race	#	%	State Avg
					White/Caucasian	196	56%	65%
Ethnicity		#	%	State Avg	Black/African American	118	34%	17%
Non-Hispanic		293	84%	74%	Other	13	4%	13%
Hisp-Puerto Rican		28	8%	12%	Unknown	11	3%	3%
Unknown		15	4%	6%	Asian	3	1%	1%
Hispanic-Other		11	3%	7%	Multiple Races	3	1%	1%
		11	3 70		Am. Indian/Native Alaskan	2	1%	1%
Hispanic-Cuban				0%	Hawaiian/Other Pacific Islander	1	0%	0%
Hispanic-Mexican				1%				
	Ur	nique C	lients	State Avg	▲ > 10% Over State Avg	> 10% U	nder S	tate Avg

Respite Bed Program

Yale-New Haven Hospital

Mental Health - Crisis Services - Respite Bed

Connecticut Dept of Mental Health and Addiction Services Program Quality Dashboard

Reporting Period: July 2016 - March 2017 (Data as of Jun 08, 2017)

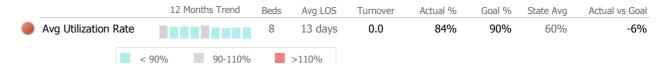
Program Activity

Measure	Actual	1 Yr Ago	Variance %	
Unique Clients	159	179	-11%	•
Admits	164	202	-19%	•
Discharges	164	202	-19%	•
Bed Days	1,840	2,120	-13%	•

Discharge Outcomes

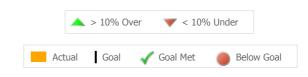


Bed Utilization



Data Submitted to DMHAS by Month





^{*} State Avg based on 10 Active Respite Bed Programs

YNHH - Continuing Care Clinic - OP

Yale-New Haven Hospital

Mental Health - Outpatient - Standard Outpatient

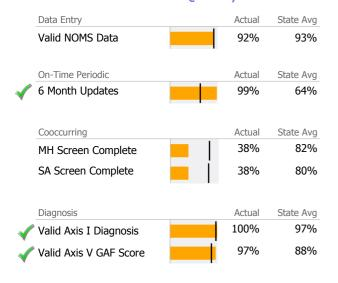
Connecticut Dept of Mental Health and Addiction Services Program Quality Dashboard

Reporting Period: July 2016 - March 2017 (Data as of Jun 08, 2017)

Program Activity

Measure	Actual	1 Yr Ago	Variance %
Unique Clients	189		
Admits	62	-	
Discharges	32	-	
Service Hours	1.223	_	

Data Submission Quality



Discharge Outcomes



Data Submitted to DMHAS by Month





^{*} State Avg based on 93 Active Standard Outpatient Programs