Thames River Community Services

Norwich, CT

Connecticut Dept of Mental Health and Addiction Services Provider Quality Dashboard

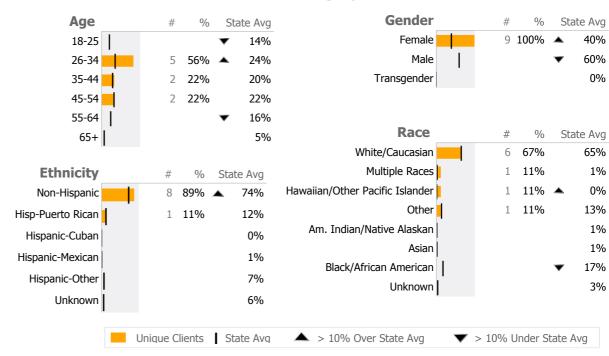
Reporting Period: July 2016 - March 2017 (Data as of Jun 08, 2017)

Provider Activity

Measure	Actual	1 Yr Ago	Variance %	
Unique Clients	9	11	-18%	•
Admits		2	-100%	•
Discharges		2	-100%	•
Service Hours	220	238	-8%	
	Unique Clients Admits Discharges	Unique Clients 9 Admits Discharges	Unique Clients 9 11 Admits 2 Discharges 2	Unique Clients 9 11 -18% Admits 2 -100% Discharges 2 -100%



Client Demographics



Survey Data Not Available

Next Step Scattered Site Program

Thames River Community Services

Mental Health - Case Management - Supportive Housing - Scattered Site

Connecticut Dept of Mental Health and Addiction Services Program Quality Dashboard

Goal %

State Avg

Actual vs Goal

Reporting Period: July 2016 - March 2017 (Data as of Jun 08, 2017)

Actual %

Program Activity

Measure	Actual	1 Yr Ago	Variance %	
Unique Clients	9	11	-18%	•
Admits	-	2	-100%	•
Discharges	-	2	-100%	•
Service Hours	220	238	-8%	

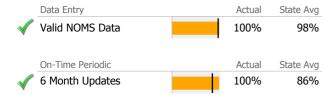
Recovery

National Recovery Measures (NOMS)

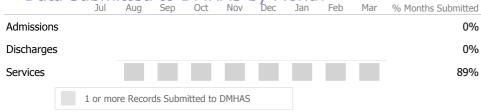
✓ Stable Living Situation		9	100%	85%	83%	15%
Service Utilization						
	Actual % vs Goal %	Actual	Actual %	Goal %	State Avg	Actual vs Goal
✓ Clients Receiving Services		9	100%	90%	96%	10%

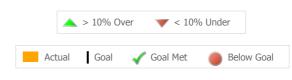
Actual % vs Goal %

Data Submission Quality



Data Submitted to DMHAS by Month





^{*} State Avg based on 71 Active Supportive Housing – Scattered Site Programs