Supportive Environmental Living Facility Inc-SELF

Waterbury, CT

Connecticut Dept of Mental Health and Addiction Services Provider Quality Dashboard

Reporting Period: July 2016 - March 2017 (Data as of Jun 08, 2017)

Provider Activity

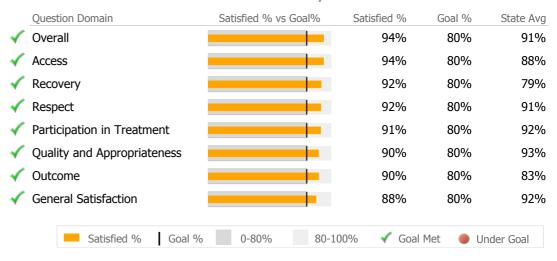




Clients by Level of Care

Program Type Level of Care Type		#	%	
Mental Health	า			
	Residential Services	54	100.0%	

Consumer Satisfaction Survey (Based on 49 FY16 Surveys)



Client Demographics

Age	#	%	C+	tate Avg	Gender	#	%	State Avg
18-25	π	70	V	14%	Male	33	61%	60%
26-34	2	4%	•	24%	Female	21	39%	40%
35-44	13		•	20%	Transgender			0%
45-54	17			22%	13111			
55-64	17			16%				
65+	5			5%	Race	#	%	State Avg
• • • • • • • • • • • • • • • • • • • •					White/Caucasian	39	72%	65%
Ethnicity	#	%	Sta	te Avg	Black/African American	14	26%	17%
Non-Hispanic	50	93%	_	74%	Other	1	2%	▼ 13%
Hispanic-Other	2	4%		7%	Am. Indian/Native Alaskan			1%
Hisp-Puerto Rican	1	2%		12%	Asian			1%
					Multiple Races			1%
Unknown	1	2%		6%	Hawaiian/Other Pacific Islander			0%
Hispanic-Cuban				0%	Unknown			3%
Hispanic-Mexican				1%	•			
	l laine d	DI: b -	I C:	A	A . 100/ O Chata A	7 . 100/ 1	ll C	A
	Unique (lients	St	ate Avg	▲ > 10% Over State Avg	> 10%	unaer S	tate Avg

19 Fourth St.ResSup 518-260

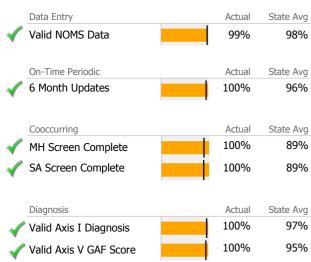
Supportive Environmental Living Facility Inc-SELF Mental Health - Residential Services - Residential Support Connecticut Dept of Mental Health and Addiction Services Program Quality Dashboard

Reporting Period: July 2016 - March 2017 (Data as of Jun 08, 2017)

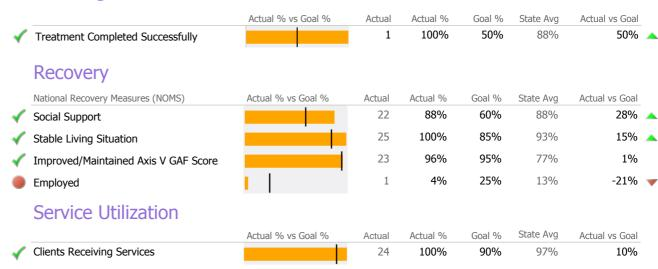
Program Activity

Measure	Actual	1 Yr Ago	Variance %
Unique Clients	25	25	0%
Admits	1	1	0%
Discharges	1	1	0%
Service Hours	1,886	2,322	-19% 🔻

Data Submission Quality



Discharge Outcomes



Data Submitted to DMHAS by Month





^{*} State Avg based on 39 Active Residential Support Programs

19 Fourth St. SupRes 518-251

Supportive Environmental Living Facility Inc-SELF

Mental Health - Pesidential Services - Supervised Ap

Mental Health - Residential Services - Supervised Apartments

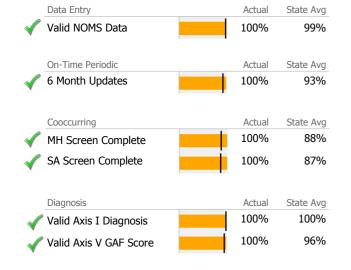
Connecticut Dept of Mental Health and Addiction Services Program Quality Dashboard

Reporting Period: July 2016 - March 2017 (Data as of Jun 08, 2017)

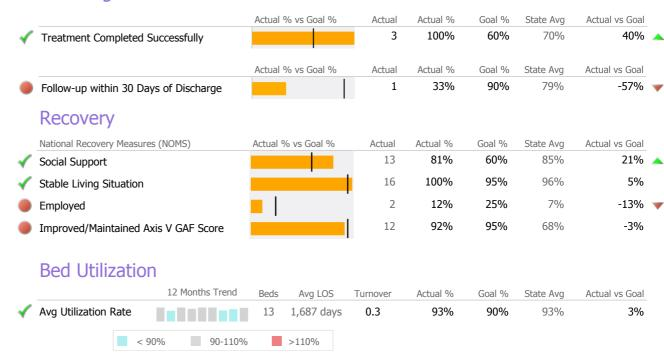
Program Activity

Measure	Actual	1 Yr Ago	Variance %
Unique Clients	16	15	7%
Admits	3	3	0%
Discharges	3	3	0%
Bed Days	3,309	3,236	2%

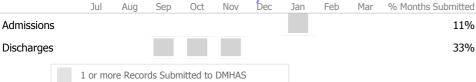
Data Submission Quality



Discharge Outcomes



Data Submitted to DMHAS by Month





^{*} State Avg based on 72 Active Supervised Apartments Programs

47 PierpontStGeriSupRes518-252

Supportive Environmental Living Facility Inc-SELF

Mental Health - Residential Services - Supervised Apartments

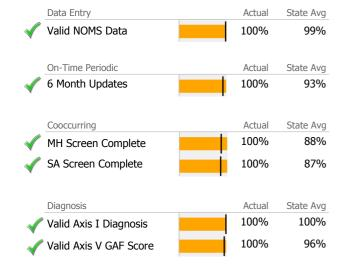
Connecticut Dept of Mental Health and Addiction Services Program Quality Dashboard

Reporting Period: July 2016 - March 2017 (Data as of Jun 08, 2017)

Program Activity

Measure	Actual	1 Yr Ago	Variance %
Unique Clients	13	12	8%
Admits	1	-	
Discharges	1	-	
Bed Days	3,288	3,300	0%

Data Submission Quality



Discharge Outcomes



Data Submitted to DMHAS by Month





^{*} State Avg based on 72 Active Supervised Apartments Programs