
St. Vincent's Medical Center

Bridgeport, CT

Connecticut Dept of Mental Health and Addiction Services
Provider Quality Dashboard

Reporting Period: July 2016 - March 2017 (Data as of Jun 08, 2017)



Survey Data Not Available

Homestead Apts. Residential Support

St. Vincent's Medical Center

Mental Health - Residential Services - Residential Support

Connecticut Dept of Mental Health and Addiction Services Program Quality Dashboard

Reporting Period: July 2016 - March 2017 (Data as of Jun 08, 2017)

Program Activity

Measure	Actual	I Yr Ago	variance %	
Unique Clients	0			
Admits	-	-		
Discharges	-	-		
Service Hours	_	_		

Data Submission Quality

Data Entry	Actual	State Avg
Valid NOMS Data	N/A	98%
On-Time Periodic	Actual	State Avg
6 Month Updates	N/A	96%

Discharge Outcomes

	Actual % vs Goal %	Actual	Actual %	Goal %	State Avg	Actual vs Goal	
Treatment Completed Successfully		N/A	N/A	50%	88%	N/A	
Recovery							
National Recovery Measures (NOMS)	Actual % vs Goal %	Actual	Actual %	Goal %	State Avg	Actual vs Goal	
Employed		N/A	N/A	25%	13%	-25%	V
Social Support	.	N/A	N/A	60%	88%	-60%	_
Stable Living Situation	· 1	N/A	N/A	85%	93%	-85%	V
Service Utilization							
	Actual % vs Goal %	Actual	Actual %	Goal %	State Avg	Actual vs Goal	
Clients Receiving Services		N/A	N/A	90%	97%	N/A	

Data Submitted to DMHAS by Month Jul Aug Sep Oct Nov Dec Jan Feb

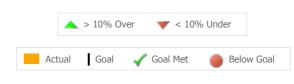
Admissions

Discharges

Oct Nov Dec Jan Feb Mar % Months Submitted

O%

O%



^{*} State Avg based on 39 Active Residential Support Programs

Intermediate Inpatient Care Services

St. Vincent's Medical Center

Mental Health - Inpatient Services - Acute Pyschiatric - Intermediate

Connecticut Dept of Mental Health and Addiction Services Program Quality Dashboard

Reporting Period: July 2016 - March 2017 (Data as of Jun 08, 2017)

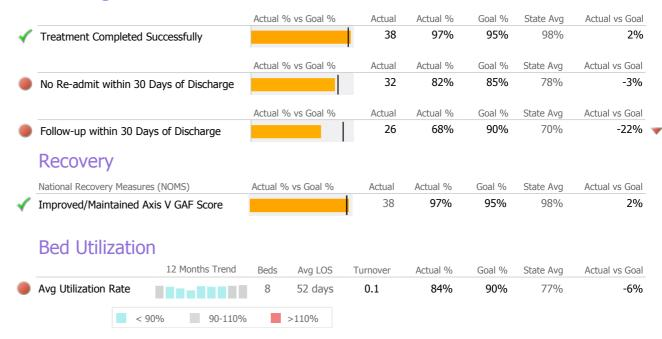
Program Activity

Measure	Actual	1 Yr Ago	Variance %	
Unique Clients	46	49	-6%	
Admits	40	44	-9%	
Discharges	39	44	-11%	•
Bed Days	1,844	1,811	2%	

Data Submission Quality

Data Entry	Actual	State Avg
Valid NOMS Data	N/A	NaN
On-Time Periodic	Actual	State Avg
6 Month Updates	N/A	N/A
Cooccurring	Actual	State Avg
✓ MH Screen Complete	0%	0%
✓ SA Screen Complete	0%	0%
Diagnosis	Actual	State Avg
√ Valid Axis I Diagnosis	100%	100%
✓ Valid Axis V GAF Score	100%	100%

Discharge Outcomes



Data Submitted to DMHAS by Month





^{*} State Avg based on 1 Active Acute Pyschiatric - Intermediate Programs

Next Steps Supportive Hsing

St. Vincent's Medical Center

Mental Health - Case Management - Supportive Housing - Scattered Site

Connecticut Dept of Mental Health and Addiction Services Program Quality Dashboard

Reporting Period: July 2016 - March 2017 (Data as of Jun 08, 2017)

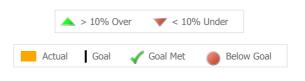
Program Activity Recovery National Recovery Measures (NOMS) Actual % vs Goal % Actual % Goal % State Avg Actual vs Goal Actual Measure 1 Yr Ago Variance % Actual N/A N/A 85% 83% -85% 🔻 Stable Living Situation Unique Clients Admits Service Utilization Discharges State Avg Actual % vs Goal % Actual Actual % Goal % Actual vs Goal Clients Receiving Services N/A N/A 90% 96% N/A 🔻 Service Hours

Data Submission Quality

Data Entry	Actual	State Avg
Valid NOMS Data	N/A	98%
On-Time Periodic	Actual	State Avg
6 Month Updates	N/A	86%

Data Submitted to DMHAS by Month

	Jul	Aug	Sep	Oct	Nov	Dec	Jan	Feb	Mar	% Months Submitted
Admissions										0%
Discharges										0%
	1 or mo	ore Record	ds Subi	mitted to	DMHAS					



^{*} State Avg based on 71 Active Supportive Housing – Scattered Site Programs