St. Vincent DePaul Place Middletown Inc.

Middletown, CT

Connecticut Dept of Mental Health and Addiction Services Provider Quality Dashboard

Reporting Period: July 2016 - March 2017 (Data as of Jun 08, 2017)

Provider Activity





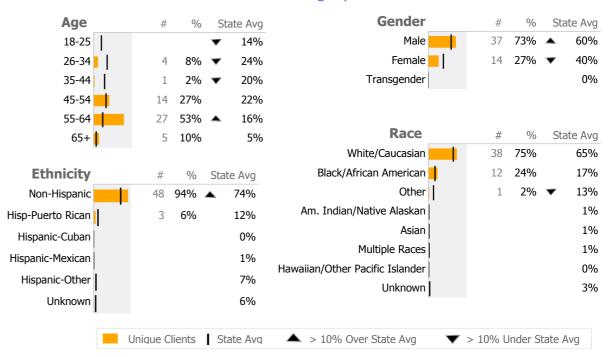
Clients by Level of Care

Program Type	Level of Care Type	#	%
Mental Health	1		
	Case Management	51	100.0%

Consumer Satisfaction Survey (Based on 46 FY16 Surveys)



Client Demographics



Liberty Commons 314290

St. Vincent DePaul Place Middletown Inc.

Mental Health - Case Management - Supportive Housing - Development

Connecticut Dept of Mental Health and Addiction Services Program Quality Dashboard

Reporting Period: July 2016 - March 2017 (Data as of Jun 08, 2017)

Program Activity

Measure	Actual	1 Yr Ago	Variance %	
Unique Clients	22	23	-4%	
Admits	1	2	-50%	•
Discharges	2	2	0%	
Service Hours	1,296	1,470	-12%	•

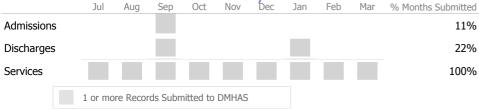
Recovery

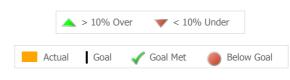
1	Clients Receiving Services		20	100%	90%	88%	10%	
		Actual % vs Goal %	Actual	Actual %	Goal %	State Avg	Actual vs Goal	
	Service Utilization							
1	Stable Living Situation		22	100%	85%	87%	15%	4
	National Recovery Measures (NOMS)	Actual % vs Goal %	Actual	Actual %	Goal %	State Avg	Actual vs Goal	

Data Submission Quality

Data Entry	Actual	State Avg
√ Valid NOMS Data	99%	98%
On-Time Periodic	Actual	State Avg
6 Month Updates	100%	69%

Data Submitted to DMHAS by Month





^{*} State Avg based on 54 Active Supportive Housing – Development Programs

Next Step Supportive Hsg314551

St. Vincent DePaul Place Middletown Inc.

Mental Health - Case Management - Supportive Housing - Scattered Site

Connecticut Dept of Mental Health and Addiction Services
Program Quality Dashboard

Goal %

State Avg

Actual vs Goal

Reporting Period: July 2016 - March 2017 (Data as of Jun 08, 2017)

Actual %

Actual

Program Activity

Measure	Actual	1 Yr Ago	Variance %	
Unique Clients	29	29	0%	
Admits	2	2	0%	
Discharges	1	2	-50% 🔻	
Service Hours	2,583	3,098	-17% 🔻	

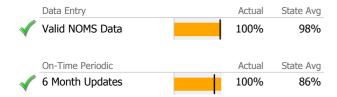
Recovery

National Recovery Measures (NOMS)



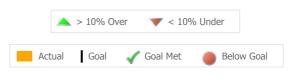
Actual % vs Goal %

Data Submission Quality



Data Submitted to DMHAS by Month





^{*} State Avg based on 71 Active Supportive Housing – Scattered Site Programs