#### **Stafford Family Services**


Stafford, CT

Connecticut Dept of Mental Health and Addiction Services Provider Quality Dashboard

Reporting Period: July 2016 - March 2017 (Data as of Jun 08, 2017)

# **Provider Activity**





### Clients by Level of Care

Program Type	Level of Care Type	#	%
Addiction			
	Outpatient	95	100.0%

### Consumer Satisfaction Survey (Based on 3





### **Client Demographics**

Age		#	%	State Avg	Gender		#	%	State Avg
18-25	•	17	18%	14%	Male		50	53%	60%
26-34		21	23%	24%	Female	•	45	47%	40%
35-44		22	24%	20%	Transgender				0%
45-54		21	23%	22%					
55-64		7	8%	16%					
65+	1	5	5%	5%	Race		#	%	State Avg
					White/Caucasian		90	95%	<b>▲</b> 65%
<b>Ethnicity</b>		#	%	State Avg	Asian		2	2%	1%
Non-Hispanic		93	98%	<b>^</b> 74%	Other		2	2%	<b>▼</b> 13%
Hispanic-Other	1	1	1%	7%	Black/African American		1	1%	<b>▼</b> 17%
Unknown	! 	1	1%	6%	Am. Indian/Native Alaskan				1%
Hispanic-Cuban	l			0%	Multiple Races				1%
·					Hawaiian/Other Pacific Islander				0%
Hispanic-Mexican				1%	Unknown				3%
Hisp-Puerto Rican				<b>v</b> 12%					
		Unique C	Clients	State Avg	▲ > 10% Over State Avg	<b>V</b> > 10	)% L	Inder S	ate Avg

#### **Substance Abuse Outpt. 947200**

Stafford Family Services

Addiction - Outpatient - Standard Outpatient

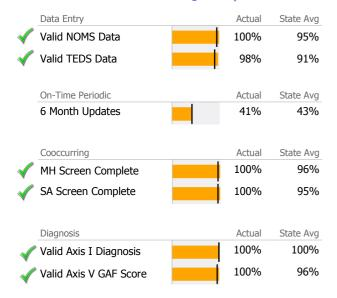
# Connecticut Dept of Mental Health and Addiction Services Program Quality Dashboard

Reporting Period: July 2016 - March 2017 (Data as of Jun 08, 2017)

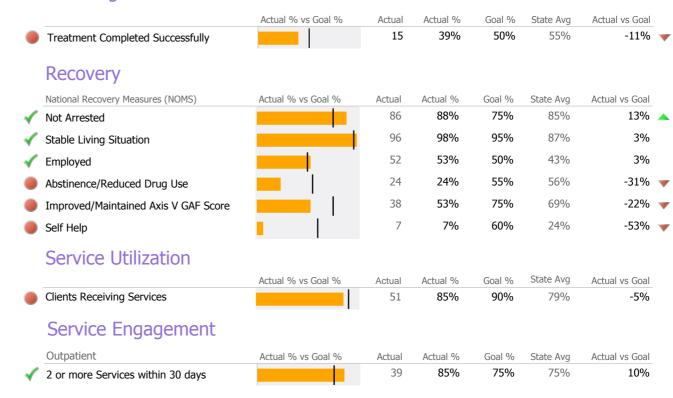
## **Program Activity**

Measure	Actual	1 Yr Ago	Variance %	
Unique Clients	95	82	16%	•
Admits	46	52	-12%	•
Discharges	38	40	-5%	
Service Hours	766	653	17%	•

## **Data Submission Quality**

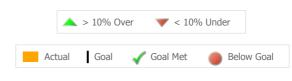


### **Discharge Outcomes**



Data Submitted to DMHAS by Month





<sup>\*</sup> State Avg based on 116 Active Standard Outpatient Programs