#### **Natchaug Hospital**

Mansfield Center, CT

Connecticut Dept of Mental Health and Addiction Services Provider Quality Dashboard

Reporting Period: July 2016 - March 2017 (Data as of Jun 08, 2017)

# **Provider Activity**



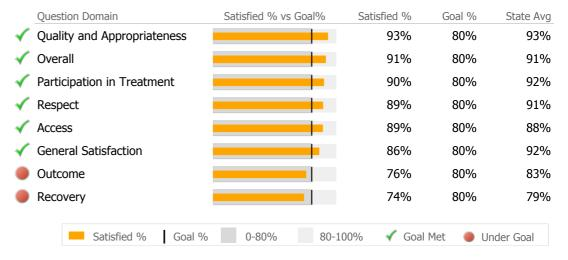


### Clients by Level of Care

	Innationt Services	17	100 0%
<b>Mental Health</b>			
Program Type	Level of Care Type	#	%

#### Consumer Satisfaction Survey (Based on

(Based on 152 FY16 Surveys)



# **Client Demographics**

Age	#	%	S	tate Avg	Gender	#	%	Sta	te Avg
18-25	7	41%	_	14%	Female	11	65%	_	40%
26-34	3	18%		24%	Male 📙 📗	6	35%	•	60%
35-44	1	6%	•	20%	Transgender				0%
45-54	3	18%		22%					
55-64	2	12%		16%					
65+	1	6%		5%	Race	#	%	Sta	te Avg
					White/Caucasian	13	76%	_	65%
<b>Ethnicity</b>	#	%	Sta	ate Avg	Black/African American	3	18%		17%
Non-Hispanic	15	88%	_	74%	Unknown	1	6%		3%
Unknown	2	12%		6%	Am. Indian/Native Alaskan				1%
Hispanic-Cuban				0%	Asian				1%
Hispanic-Mexican				1%	Multiple Races				1%
					Hawaiian/Other Pacific Islander				0%
Hispanic-Other				7%	Other			•	13%
Hisp-Puerto Rican			•	12%					
_	Unique (	Clients	I S	tate Ava	▲ > 10% Over State Avg	> 10% U	Inder S	tate A	va

#### 189 Storrs Rd. AIP 849-110

Natchaug Hospital

Mental Health - Inpatient Services - Acute Psychiatric

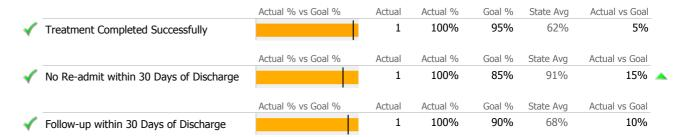
Connecticut Dept of Mental Health and Addiction Services
Program Quality Dashboard

Reporting Period: July 2016 - March 2017 (Data as of Jun 08, 2017)

# **Program Activity**

Measure	Actual	1 Yr Ago	Variance %	
Unique Clients	3	6	-50%	•
Admits	1	4	-75%	•
Discharges	1	4	-75%	•
Bed Days	589	339	74%	•

# **Discharge Outcomes**



#### **Bed Utilization**



### Data Submitted to DMHAS by Month





<sup>\*</sup> State Avg based on 29 Active Acute Psychiatric Programs

#### 23 Hour Obs Flex Bed 704602

Natchaug Hospital

Addiction - Inpatient Services - Observation Bed

Connecticut Dept of Mental Health and Addiction Services Program Quality Dashboard

Reporting Period: July 2016 - March 2017 (Data as of Jun 08, 2017)

# **Program Activity**

Measure	Actual	1 Yr Ago	Variance %
Unique Clients	0		
Admits	-	-	
Discharges	-	-	

### **Data Submission Quality**

Data Entry	Actual	State Avg
Valid NOMS Data	N/A	NaN
Valid TEDS Data	N/A	NaN
On-Time Periodic	Actual	State Avg
6 Month Updates	N/A	N/A
Cooccurring	Actual	State Avg
MH Screen Complete	N/A	N/A
SA Screen Complete	N/A	N/A

Data Submitted to DMHAS by Month

Jul Aug Sep Oct Nov Dec Jan Feb Mar % Months Submitted Admissions 0% 0% Discharges 1 or more Records Submitted to DMHAS



<sup>\*</sup> State Avg based on 0 Active Observation Bed Programs

#### **Intermediate Care Contract**

Natchaug Hospital

Mental Health - Inpatient Services - Acute Pyschiatric - Intermediate

Connecticut Dept of Mental Health and Addiction Services Program Quality Dashboard

Reporting Period: July 2016 - March 2017 (Data as of Jun 08, 2017)

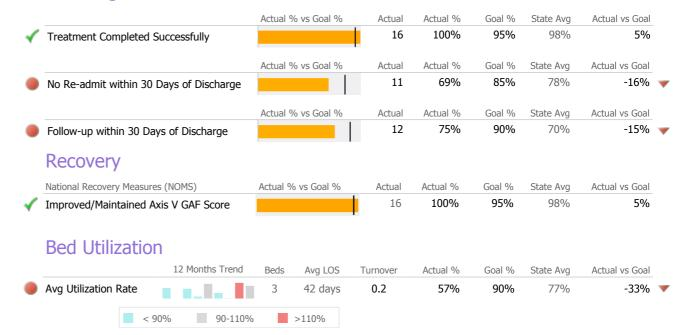
# **Program Activity**

Measure	Actual	1 Yr Ago	Variance %	
Unique Clients	14	22	-36%	•
Admits	15	22	-32%	•
Discharges	16	20	-20%	•
Bed Davs	467	840	-44%	_

# **Data Submission Quality**

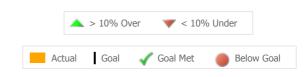
Data Fator	A =t	al Chaha Assa
Data Entry	Actu	al State Avg
Valid NOMS Data	N/	A NaN
On-Time Periodic	Actu	al State Avg
6 Month Updates	N/	A N/A
·		
Cooccurring	Actu	al State Avg
MH Screen Complete	09	% 0%
SA Screen Complete	09	% 0%
•		
Diagnosis	Actu	al State Avg
√ Valid Axis I Diagnosis	1009	6 100%
•	1000	/ 1000/
√ Valid Axis V GAF Score	1009	% 100%

### **Discharge Outcomes**



#### Data Submitted to DMHAS by Month





<sup>\*</sup> State Avg based on 1 Active Acute Pyschiatric - Intermediate Programs