My People Clinical Services LLC

Hartford, CT

Connecticut Dept of Mental Health and Addiction Services Provider Quality Dashboard

Reporting Period: July 2016 - March 2017 (Data as of Jun 08, 2017)

Provider Activity

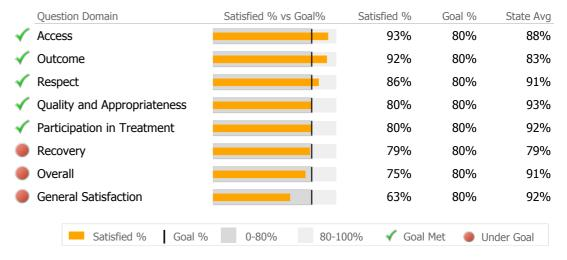




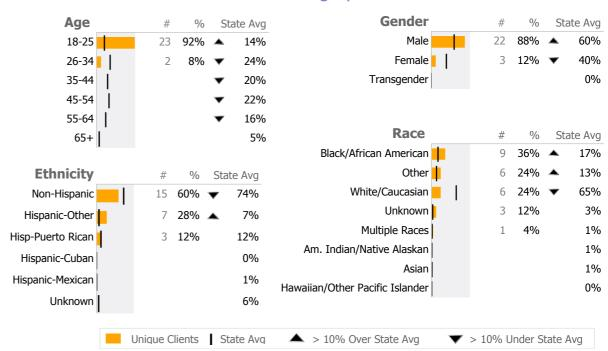
Clients by Level of Care

Program Type	Level of Care Type	#	%
Mental Health	1		
	Residential Services	25	100.0%

Consumer Satisfaction Survey (Based on 16 FY16 Surveys)



Client Demographics



Bridgeway Supervised Apt Program

My People Clinical Services LLC

Mental Health - Residential Services - Supervised Apartments

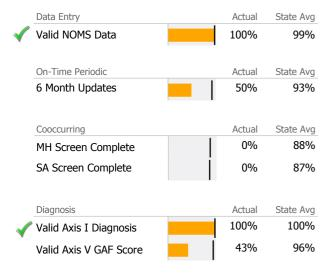
Connecticut Dept of Mental Health and Addiction Services Program Quality Dashboard

Reporting Period: July 2016 - March 2017 (Data as of Jun 08, 2017)

Program Activity

Measure	Actual	1 Yr Ago	Variance %
Unique Clients	7	4	75% 🔺
Admits	2	-	
Discharges	3	1	200% 🔺
Bed Days	921	1,056	-13% 🔻

Data Submission Quality

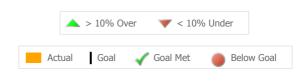


Discharge Outcomes



Data Submitted to DMHAS by Month





^{*} State Avg based on 72 Active Supervised Apartments Programs

Composite

My People Clinical Services LLC

Mental Health - Residential Services - Supervised Apartments

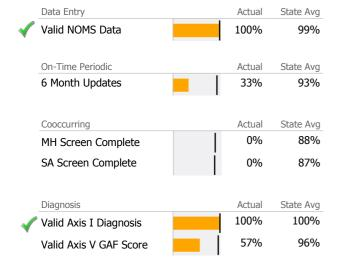
Connecticut Dept of Mental Health and Addiction Services Program Quality Dashboard

Reporting Period: July 2016 - March 2017 (Data as of Jun 08, 2017)

Program Activity

Measure	Actual	1 Yr Ago	Variance %	
Unique Clients	7	4	75%	•
Admits	3	1	200%	•
Discharges	1	-		
Bed Days	1,341	875	53%	•

Data Submission Quality

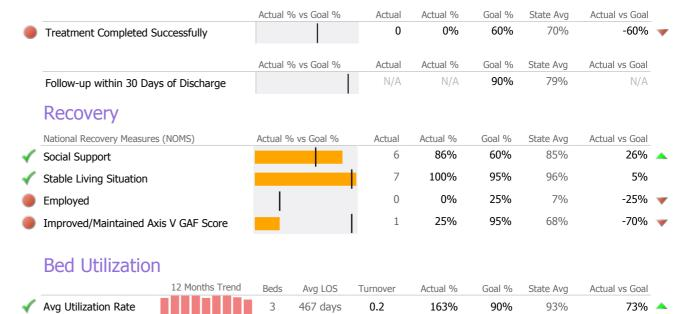


Discharge Outcomes

< 90%

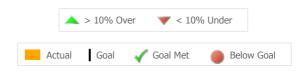
90-110%

>110%



Data Submitted to DMHAS by Month





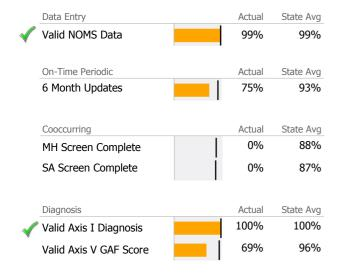
^{*} State Avg based on 72 Active Supervised Apartments Programs

Reporting Period: July 2016 - March 2017 (Data as of Jun 08, 2017)

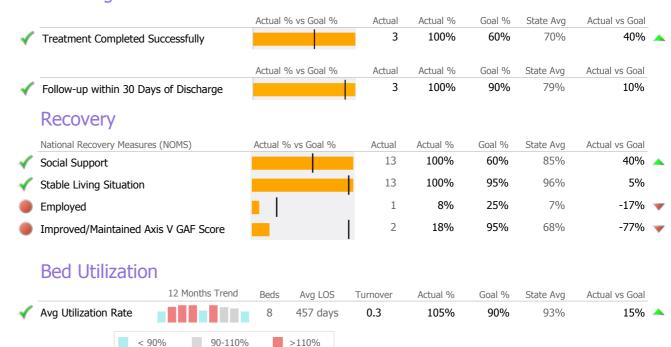
Program Activity

Measure	Actual	1 Yr Ago	Variance %	
Unique Clients	13	9	44%	•
Admits	5	4	25%	•
Discharges	3	2	50%	•
Bed Days	2,299	1,698	35%	•

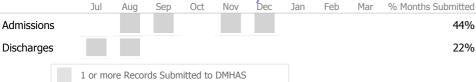
Data Submission Quality



Discharge Outcomes



Data Submitted to DMHAS by Month





^{*} State Avg based on 72 Active Supervised Apartments Programs