Reporting Period: July 2016 - March 2017 (Data as of Jun 08, 2017)

Provider Activity

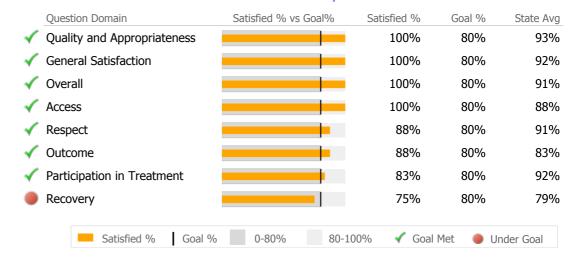




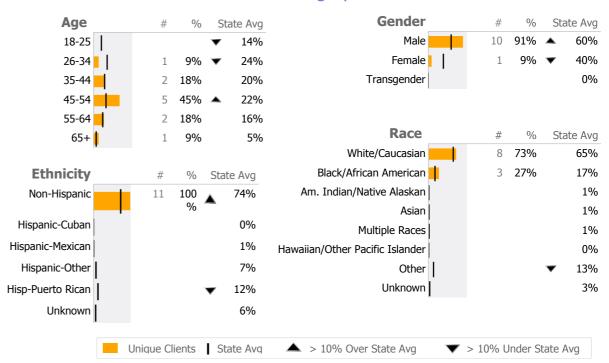
Clients by Level of Care

| Program Type | Level of Care Type | | # | % |
|---------------|----------------------|--|----|--------|
| Mental Health | 1 | | | |
| | Residential Services | | 11 | 100.0% |

Consumer Satisfaction Survey (Based on 8 FY16 Surveys)



Client Demographics



Martin House - Recovery for Life - 255

Martin House

Mental Health - Residential Services - Supervised Apartments

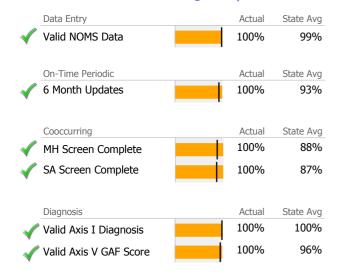
Connecticut Dept of Mental Health and Addiction Services Program Quality Dashboard

Reporting Period: July 2016 - March 2017 (Data as of Jun 08, 2017)

Program Activity

| Measure | Actual | 1 Yr Ago | Variance % | |
|----------------|--------|----------|------------|---|
| Unique Clients | 11 | 12 | -8% | |
| Admits | 3 | 3 | 0% | |
| Discharges | 2 | 4 | -50% | • |
| Bed Days | 2,326 | 2,357 | -1% | |

Data Submission Quality



Discharge Outcomes



Data Submitted to DMHAS by Month





^{*} State Avg based on 72 Active Supervised Apartments Programs