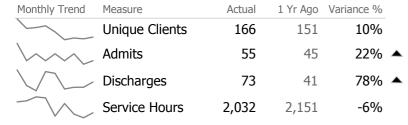
Kuhn Employment Opportunities Inc.

Meriden, CT

Connecticut Dept of Mental Health and Addiction Services Provider Quality Dashboard

Reporting Period: July 2016 - March 2017 (Data as of Jun 08, 2017)

Provider Activity





Clients by Level of Care

Program Type	#	%		
Mental Health	1			
	Employment Services		166	100.0%

Consumer Satisfaction Survey (Based on 40 FY16 Surveys)



Client Demographics

Age	#	%	State Avg	Gender	#	%	State Avg
18-25	7	4%	14%	Male Male	86	52%	60%
26-34	31	19%	24%	Female	80	48%	40%
35-44	40	24%	20%	Transgender			0%
45-54	52	31%	22%				
55-64	35	21%	16%				
65+	1	1%	5%	Race	#	%	State Avg
				White/Caucasian	120	72%	65%
Ethnicity	#	%	State Avg	Black/African American	29	17%	17%
Non-Hispanic	147	89%	▲ 74%	Other	9	5%	13%
Unknown	9	5%	6%	Asian	5	3%	1%
Hisp-Puerto Rican	7	4%	12%	Am. Indian/Native Alaskan	1	1%	1%
Hispanic-Other	3	2%	7%	Hawaiian/Other Pacific Islander	1	1%	0%
	5	2 70		Unknown	1	1%	3%
Hispanic-Cuban			0%	Multiple Races			1%
Hispanic-Mexican			1%	,			
	nique C		State Avg	▲ > 10% Over State Avg	> 10% L		

Supported Employment 370270

Kuhn Employment Opportunities Inc.

Mental Health - Employment Services - Employment Services

Connecticut Dept of Mental Health and Addiction Services Program Quality Dashboard

Reporting Period: July 2016 - March 2017 (Data as of Jun 08, 2017)

Program Activity

Measure	Actual	1 Yr Ago	Variance %	
Unique Clients	157	142	11%	•
Admits	52	44	18%	•
Discharges	73	39	87%	•
Service Hours	1,862	1,955	-5%	

Recovery

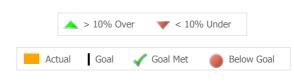
National Recovery Measures (NOMS)	Actual % vs Goal %	Actual	Actual %	Goal %	State Avg	Actual vs Goal
Employed		54	34%	35%	42%	-1%
Service Utilization						
	Actual % vs Goal %	Actual	Actual %	Goal %	State Avg	Actual vs Goal
Clients Receiving Services		93	100%	90%	95%	10%

Data Submission Quality

Data Entry	Actual	State Avg
Valid NOMS Data	100%	97%
On-Time Periodic	Actual	State Avg
6 Month Updates	95%	91%

Data Submitted to DMHAS by Month

	Jı	ıl	Aug	Sep	Oct	Nov	Dec	Jan	Feb	Mar	% Months Submitted
Admissions											100%
Discharges											100%
Services											100%
1 or more Records Submitted to DMHAS											



^{*} State Avg based on 40 Active Employment Services Programs

Voc Mentor Program 307-272

Kuhn Employment Opportunities Inc.

Mental Health - Employment Services - Employment Services

Connecticut Dept of Mental Health and Addiction Services Program Quality Dashboard

Reporting Period: July 2016 - March 2017 (Data as of Jun 08, 2017)

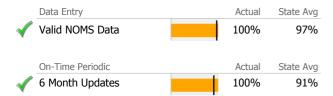
Program Activity

Measure	Actual	1 Yr Ago	Variance %	
Unique Clients	12	13	-8%	
Admits	3	1	200%	•
Discharges	-	2	-100%	•
Service Hours	169	197	-14%	•


Recovery

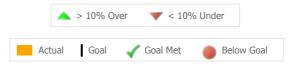


Data Submission Quality



Data Submitted to DMHAS by Month





^{*} State Avg based on 40 Active Employment Services Programs