Guardian Ad Litem

Naugatuck, CT

Connecticut Dept of Mental Health and Addiction Services
Provider Quality Dashboard

Reporting Period: July 2016 - March 2017 (Data as of Jun 08, 2017)

Provider Activity





Clients by Level of Care

Program Type	rogram Type Level of Care Type		%	
Mental Health				
	Case Management	247	100.0%	

Consumer Satisfaction Survey (Based on 143 FY16 Surveys)



Client Demographics

Age		#	%	State Avg	Gender	#	%	State Avg
18-25		21	9%	14%	Male	151	61%	60%
26-34	<u> </u>	63	26%	24%	Female <mark>—</mark>	96	39%	40%
35-44		37	15%	20%	Transgender			0%
45-54		43	17%	22%				
55-64	•	69	28%	16%				
65+		14	6%	5%	Race	#	%	State Avg
					White/Caucasian	159	64%	65%
Ethnicity		#	%	State Avg	Black/African American 📙	65	26%	17%
Non-Hispanic		215	87%	▲ 74%	Other	17	7%	13%
Hispanic-Other		16	6%	7%	Asian	3	1%	1%
Hisp-Puerto Rican	l	15	6%	12%	Multiple Races	2	1%	1%
Hispanic-Cuban	ı	1	0%	0%	Unknown	1	0%	3%
		1	0 70		Am. Indian/Native Alaskan			1%
Hispanic-Mexican				1%	Hawaiian/Other Pacific Islander			0%
Unknown				6%				
		Unique C	lients	State Avg	▲ > 10% Over State Avg	> 10% \	Jnder St	ate Avg

Community Integration - Region 4 (524-310)

Guardian Ad Litem

Mental Health - Case Management - Standard Case Management

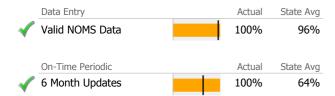
Connecticut Dept of Mental Health and Addiction Services Program Quality Dashboard

Reporting Period: July 2016 - March 2017 (Data as of Jun 08, 2017)

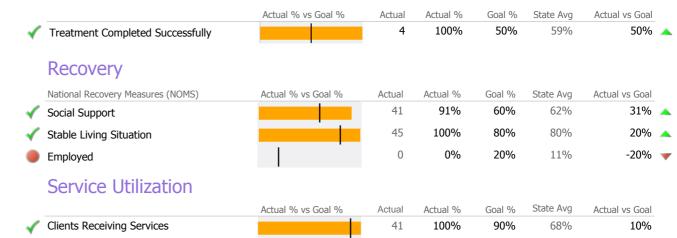
Program Activity


Measure	Actual	1 Yr Ago	Variance %	
Unique Clients	45	43	5%	
Admits	5	10	-50%	•
Discharges	4	5	-20%	•
Service Hours	2,669	2,822	-5%	

Data Submission Quality



Discharge Outcomes







^{*} State Avg based on 31 Active Standard Case Management Programs

Melissa's Project - Region 2 - 524301

Guardian Ad Litem

Mental Health - Case Management - Standard Case Management

Connecticut Dept of Mental Health and Addiction Services Program Quality Dashboard

Reporting Period: July 2016 - March 2017 (Data as of Jun 08, 2017)

Program Activity

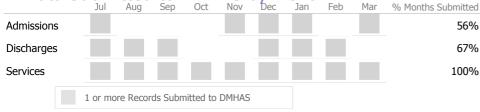
Measure	Actual	1 Yr Ago	Variance %	
Unique Clients	83	78	6%	
Admits	10	12	-17%	•
Discharges	8	7	14%	•
Service Hours	4,574	4,247	8%	

Data Submission Quality



Discharge Outcomes







^{*} State Avg based on 31 Active Standard Case Management Programs

Melissa's Project Region 5 - 524300

Guardian Ad Litem

Mental Health - Case Management - Standard Case Management

Connecticut Dept of Mental Health and Addiction Services Program Quality Dashboard

Reporting Period: July 2016 - March 2017 (Data as of Jun 08, 2017)

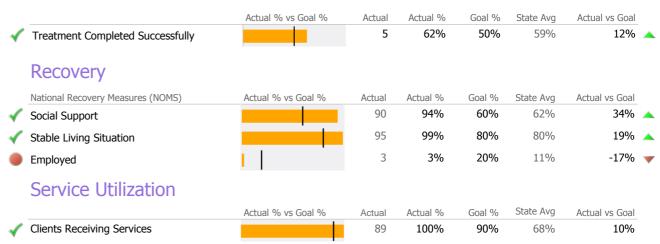
Program Activity

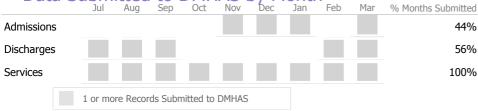
Measure	Actual	1 Yr Ago	Variance %
Unique Clients	96	97	-1%
Admits	6	9	-33% ▼
Discharges	8	5	60% 🔺
Service Hours	4,846	4,734	2%

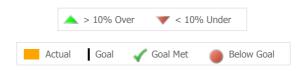
Data Submission Quality



Discharge Outcomes







^{*} State Avg based on 31 Active Standard Case Management Programs

Region 1 – New Program 312

Guardian Ad Litem

Mental Health - Case Management - Standard Case Management

Connecticut Dept of Mental Health and Addiction Services Program Quality Dashboard

Reporting Period: July 2016 - March 2017 (Data as of Jun 08, 2017)

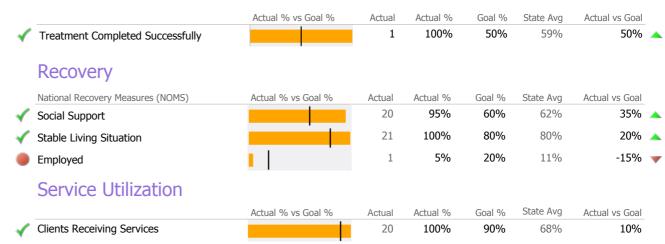
Program Activity

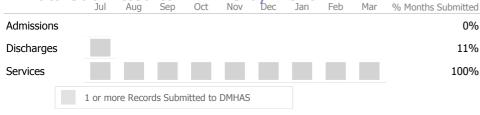
Measure	Actual	1 Yr Ago	Variance %	
Unique Clients	21	26	-19%	\blacksquare
Admits	-	4	-100%	•
Discharges	1	2	-50%	•
Service Hours	992	1,981	-50%	•

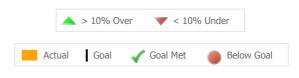
Data Submission Quality



Discharge Outcomes







^{*} State Avg based on 31 Active Standard Case Management Programs

YAS - Guardian Ad Litem - 524 - 311

Guardian Ad Litem

Mental Health - Case Management - Standard Case Management


Connecticut Dept of Mental Health and Addiction Services Program Quality Dashboard

Reporting Period: July 2016 - March 2017 (Data as of Jun 08, 2017)

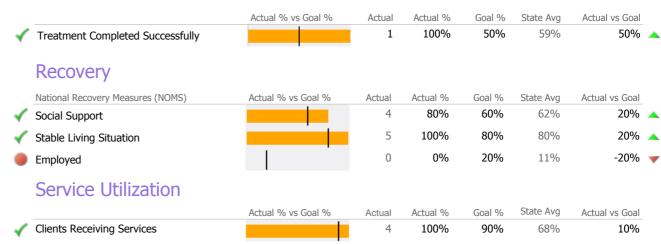
Program Activity


Measure	Actual	1 Yr Ago	Variance %
Unique Clients	5	5	0%
Admits	1	1	0%
Discharges	1	1	0%
Service Hours	246	242	2%

Data Submission Quality



Discharge Outcomes







^{*} State Avg based on 31 Active Standard Case Management Programs