Connecticut Counseling Centers Inc.

Waterbury, CT

Connecticut Dept of Mental Health and Addiction Services Provider Quality Dashboard

Reporting Period: July 2016 - March 2017 (Data as of Jun 08, 2017)

Provider Activity





Clients by Level of Care

Program Type	#	%		
Addiction				
Medicat	ion Assisted Treatment		2,296	100.0%

Consumer Satisfaction Survey (B

(Based on 351 FY16 Surveys)



Client Demographics

Age	#	%	State Avg	Gender	#	%	State Avg
18-25	187	8%	14%	Male	1,388	61%	60%
26-34	698	30%	24%	Female	904	39%	40%
35-44	580	25%	20%	Transgender			0%
45-54	462	20%	22%				
55-64	313	14%	16%				
65+	56	2%	5%	Race	#	%	State Avg
				White/Caucasian	1,950	85%	▲ 65%
Ethnicity	#	%	State Avg	Other	169	7%	13%
Non-Hispanic	1,690	74%	74%	Black/African American	162	7%	17%
Unknown	292	13%	6%	Asian	5	0%	1%
Hisp-Puerto Rican	213	9%	12%	Am. Indian/Native Alaskan	4	0%	1%
Hispanic-Other	98	4%	7%	Hawaiian/Other Pacific Islander	4	0%	0%
				Unknown	2	0%	3%
Hispanic-Cuban	2	0%	0%	Multiple Races			1%
Hispanic-Mexican	1	0%	1%	,			
			_				
	Unique C	lients	State Avg	▲ > 10% Over State Avg	> 10% U	Inder St	tate Avg

Dnbry MM 1.3 051723

Connecticut Counseling Centers Inc.

Addiction - Medication Assisted Treatment - Methadone Maintenance

Connecticut Dept of Mental Health and Addiction Services Program Quality Dashboard

Reporting Period: July 2016 - March 2017 (Data as of Jun 08, 2017)

Program Activity

Measure	Actual	1 Yr Ago	Variance %	
Unique Clients	753	615	22%	•
Admits	232	236	-2%	
Discharges	182	133	37%	•
Service Hours	9,229	8,974	3%	

Data Submission Quality

Data Entry	Actual	State Avg
√ Valid NOMS Data	100%	99%
√ Valid TEDS Data	100%	99%
On-Time Periodic	Actual	State Avg
6 Month Updates	91%	88%
Cooccurring	Actual	State Avg
✓ MH Screen Complete	100%	97%
✓ SA Screen Complete	100%	97%
Diagnosis	Actual	State Avg
Valid Axis I Diagnosis	99%	100%
Valid Axis V GAF Score	99%	100%

Discharge Outcomes



Data Submitted to DMHAS by Month





^{*} State Avg based on 28 Active Methadone Maintenance Programs

Norwalk MM 900515

Connecticut Counseling Centers Inc.

Addiction - Medication Assisted Treatment - Methadone Maintenance

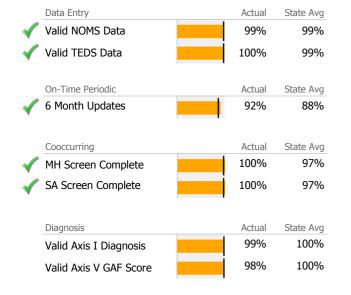
Connecticut Dept of Mental Health and Addiction Services Program Quality Dashboard

Reporting Period: July 2016 - March 2017 (Data as of Jun 08, 2017)

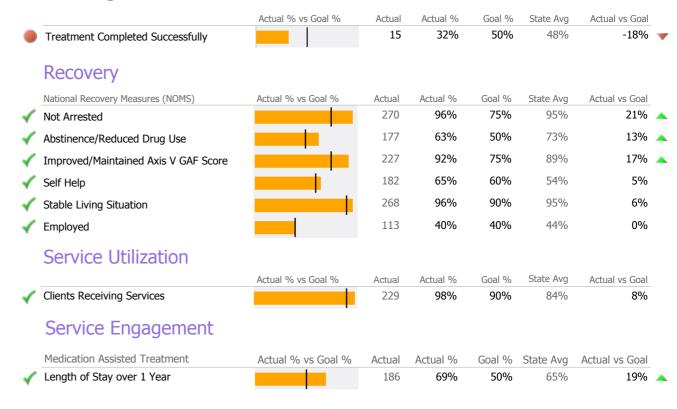
Program Activity

Measure	Actual	1 Yr Ago	Variance %	
Unique Clients	268	258	4%	
Admits	68	71	-4%	
Discharges	47	55	-15%	•
Service Hours	4,180	4,772	-12%	•

Data Submission Quality

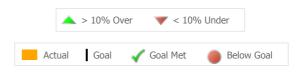


Discharge Outcomes



Data Submitted to DMHAS by Month

		Jul	Aug	Sep	Oct	Nov	Dec	Jan	Feb	Mar	% Months Submitted
Admissions	S										100%
Discharges	5										100%
Services											100%
		1 or m	ore Recoi	ds Subn	nitted to	DMHAS	;				



^{*} State Avg based on 28 Active Methadone Maintenance Programs

Waterbury MM 100447

Connecticut Counseling Centers Inc.

Addiction - Medication Assisted Treatment - Methadone Maintenance

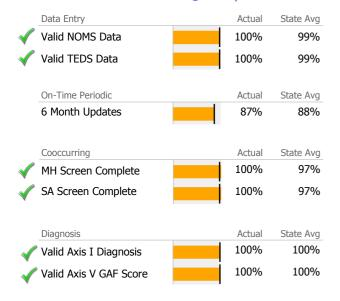
Connecticut Dept of Mental Health and Addiction Services Program Quality Dashboard

Reporting Period: July 2016 - March 2017 (Data as of Jun 08, 2017)

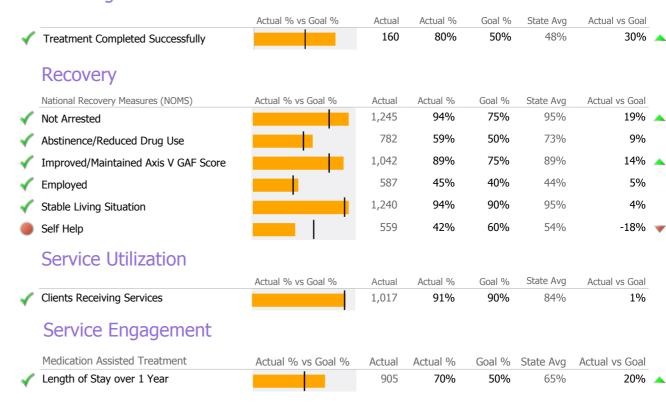
Program Activity

Measure	Actual	1 Yr Ago	Variance %	
Unique Clients	1,285	1,160	11%	•
Admits	278	323	-14%	•
Discharges	201	207	-3%	
Service Hours	10,655	9,603	11%	•

Data Submission Quality

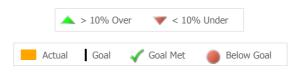


Discharge Outcomes



Data Submitted to DMHAS by Month

		Jul	Aug	Sep	Oct	Nov	Dec	Jan	Feb	Mar	% Months Submitted
Admission	S										100%
Discharges	S										100%
Services											100%
		1 or m	ore Reco	rds Subn	nitted to	DMHAS					



^{*} State Avg based on 28 Active Methadone Maintenance Programs