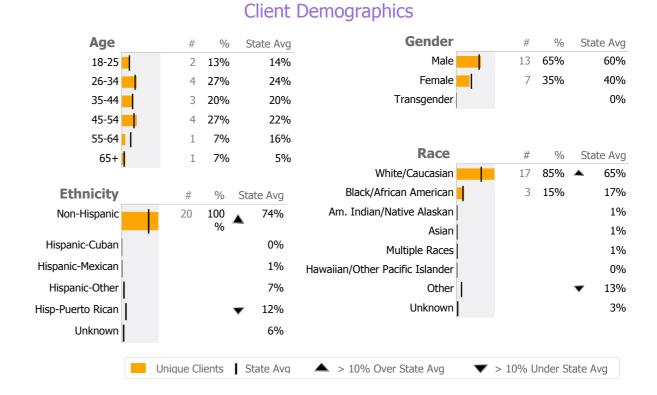
Reporting Period: July 2016 - March 2017 (Data as of Jun 08, 2017)

Provider Activity Monthly Trend Measure Actual 1 Yr Ago Variance % **Unique Clients** 20 20 Admits Discharges Service Hours 98 > 10% Over 1 Yr Ago > 10% Under 1Yr Ago Clients by Level of Care Program Type % Level of Care Type **Addiction** Recovery Support 20 100.0%



Survey Data Not Available

Recovery Coaches in ED

CCAR

Addiction - Recovery Support - Advocacy Education

Connecticut Dept of Mental Health and Addiction Services

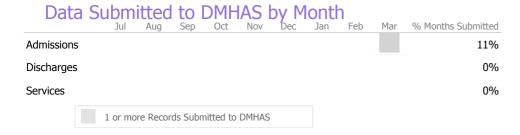
Program Quality Dashboard

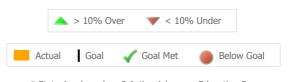
Penarting Periods July 2016 March 2017 (Pata as of Jun 08, 2017)

Reporting Period: July 2016 - March 2017 (Data as of Jun 08, 2017)

Program Activity

Measure	Actual	1 Yr Ago	Variance %
Unique Clients	20		
Admits	20	-	
Discharges	-	-	
Service Hours	98	-	





^{*} State Avg based on 0 Active Advocacy Education Programs