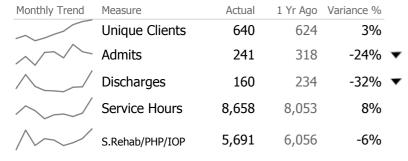
Catholic Charities of Fairfield County Inc.

Bridgeport, CT

Connecticut Dept of Mental Health and Addiction Services Provider Quality Dashboard

Reporting Period: July 2016 - March 2017 (Data as of Jun 08, 2017)

Provider Activity



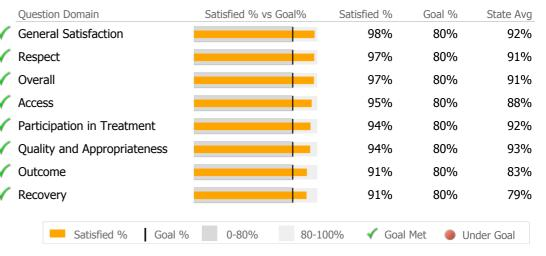


Clients by Level of Care

Program Type I	evel of Care Type	#	%
Mental Health			
Sc	ocial Rehabilitation	321	44.5%
	Case Management	237	32.8%
C	ommunity Support	162	22.4%
	Recovery Support	2	0.3%

Consumer Satisfaction Survey (Based on

(Based on 175 FY16 Surveys)



Client Demographics

Age	#	%	State Avg	Gender	#	%	State Avg
18-25	40	6%	14%	Male	372	58%	60%
26-34	87	14%	24%	Female 🔀	268	42%	40%
35-44	107	17%	20%	Transgender			0%
45-54	178	28%	22%				
55-64	170	27%	1 6%				
65+	53	8%	5%	Race	#	%	State Avg
				White/Caucasian	436	68%	65%
Ethnicity	#	%	State Avg	Black/African American	130	20%	17%
Non-Hispanic	554	87%	▲ 74%	Other <mark>I</mark>	49	8%	13%
Hispanic-Other	40	6%	7%	Asian	11	2%	1%
Hisp-Puerto Rican	36	6%	12%	Am. Indian/Native Alaskan	6	1%	1%
Unknown	6	1%	6%	Unknown	6	1%	3%
				Multiple Races	1	0%	1%
Hispanic-Cuban	3	0%	0%	Hawaiian/Other Pacific Islander	1	0%	0%
Hispanic-Mexican	1	0%	1%	'			
Unique Clients							ate Avg

Community Support 502285

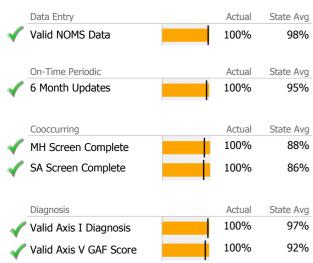
Catholic Charities of Fairfield County Inc. Mental Health - Community Support - CSP Connecticut Dept of Mental Health and Addiction Services Program Quality Dashboard

Reporting Period: July 2016 - March 2017 (Data as of Jun 08, 2017)

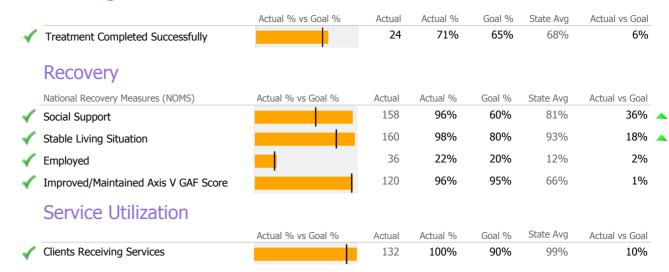
Program Activity

Measure	Actual	1 Yr Ago	Variance %	
Unique Clients	162	166	-2%	
Admits	54	48	13%	•
Discharges	34	44	-23%	•
Service Hours	3,802	3,608	5%	

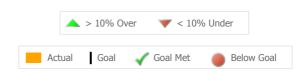
Data Submission Quality



Discharge Outcomes



Dutu	Ju				וווט		Dy i	10110			
		Jul	Aug	Sep	Oct	Nov	Dec	Jan	Feb	Mar	% Months Submitted
Admissions											100%
Discharges											67%
Services											100%
	1	or mo	re Recor	ds Sub	mitted t	to DMHA	S				



^{*} State Avg based on 47 Active CSP Programs

Conger House Next Step502562

Catholic Charities of Fairfield County Inc.

Mental Health - Case Management - Supportive Housing - Development

Connecticut Dept of Mental Health and Addiction Services Program Quality Dashboard

Reporting Period: July 2016 - March 2017 (Data as of Jun 08, 2017)

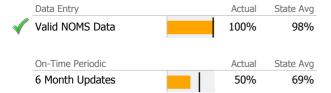
Program Activity

Measure	Actual	1 Yr Ago	Variance %	
Unique Clients	16	19	-16%	•
Admits	4	6	-33%	•
Discharges	1	6	-83%	•
Service Hours	1,202	617	95%	•

Recovery

	National Recovery Measures (NOMS)	Actual % vs Goal %	Actual	Actual %	Goal %	State Avg	Actual vs Goal
\checkmark	Stable Living Situation		14	88%	85%	87%	3%
	Service Utilization						
		Actual % vs Goal %	Actual	Actual %	Goal %	State Avg	Actual vs Goal
	Clients Receiving Services		13	87%	90%	88%	-3%

Data Submission Quality







^{*} State Avg based on 54 Active Supportive Housing – Development Programs

FUSE 502557

Catholic Charities of Fairfield County Inc.

Mental Health - Case Management - Supportive Housing - Scattered Site

Connecticut Dept of Mental Health and Addiction Services
Program Quality Dashboard

Reporting Period: July 2016 - March 2017 (Data as of Jun 08, 2017)

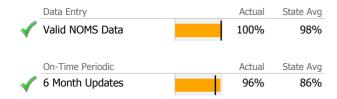
Program Activity

Measure	Actual	1 Yr Ago	Variance %	
Unique Clients	51	31	65%	•
Admits	20	6	233%	•
Discharges	8	4	100%	•
Service Hours	1,889	2,070	-9%	

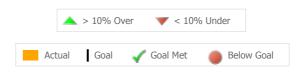
Recovery

	National Recovery Measures (NOMS)	Actual % vs Goal %	Actual	Actual %	Goal %	State Avg	Actual vs Goal
	Stable Living Situation		35	69%	85%	83%	-16%
	Service Utilization						
		Actual % vs Goal %	Actual	Actual %	Goal %	State Avg	Actual vs Goal
1	Clients Receiving Services		43	100%	90%	96%	10%

Data Submission Quality







^{*} State Avg based on 71 Active Supportive Housing – Scattered Site Programs

Grass Plain St. HOT 502-294

Catholic Charities of Fairfield County Inc.

Mental Health - Case Management - Outreach & Engagement

Connecticut Dept of Mental Health and Addiction Services Program Quality Dashboard

Reporting Period: July 2016 - March 2017 (Data as of Jun 08, 2017)

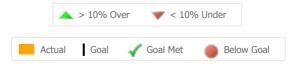
Program Activity

Measure	Actual	1 Yr Ago	Variance %	
Unique Clients	54	64	-16%	•
Admits	30	33	-9%	
Discharges	16	42	-62%	•
Service Hours	260	525	-50%	•

Service Engagement



	Jui	Aug	Sep	OCT	IVOV	Dec	Jan	reb	Mar	% Months Submitted
Admissions										89%
Discharges										67%
Services										100%
	1 or mo	ore Reco	ds Subm	nitted to	DMHAS					



^{*} State Avg based on 40 Active Outreach & Engagement Programs

HUD BOS - 134

Catholic Charities of Fairfield County Inc.

Mental Health - Case Management - Supportive Housing - Scattered Site

Connecticut Dept of Mental Health and Addiction Services Program Quality Dashboard

Reporting Period: July 2016 - March 2017 (Data as of Jun 08, 2017)

Program Activity

Measure	Actual	1 Yr Ago	Variance %
Unique Clients	6		
Admits	6	-	
Discharges	-	-	
Service Hours	33	_	

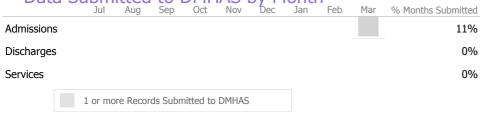
Recovery

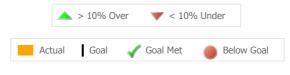
National Recovery Measures (NOMS)	Actual % vs Goal %	Actual	Actual %	Goal %	State Avg	Actual vs Goal
Stable Living Situation		1	17%	85%	83%	-68%
Service Utilization						
	Actual % vs Goal %	Actual	Actual %	Goal %	State Avg	Actual vs Goal
Clients Receiving Services		5	83%	90%	96%	-7%

Data Submission Quality

Data Entry	Actual	State Avg
Valid NOMS Data	100%	98%
On-Time Periodic	Actual	State Avg
6 Month Updates	N/A	86%

Data Submitted to DMHAS by Month Sep Oct Nov Dec Jan Feb





* State Avg based on 71 Active Supportive Housing – Scattered Site Programs

New Heights Soc Re 502-280

Catholic Charities of Fairfield County Inc.

Mental Health - Social Rehabilitation - Social Rehabilitation

Connecticut Dept of Mental Health and Addiction Services Program Quality Dashboard

Reporting Period: July 2016 - March 2017 (Data as of Jun 08, 2017)

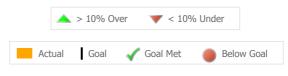
Program Activity

Measure	Actual	1 Yr Ago	Variance %	
Unique Clients	321	318	1%	
Admits	86	103	-17%	•
Discharges	60	68	-12%	•
Service Hours	-	-		
Social Rehab/PHP/IOP Days	5,691	6,056	-6%	

Service Utilization



	Jui	Aug	Sep	UCL	INOV	Dec	Jan	гер	Ividi	% Months Submitted
Admissions										100%
Discharges										44%
Services										100%
	1 or mo	ore Reco	ds Subm	itted to	DMHAS					



^{*} State Avg based on 37 Active Social Rehabilitation Programs

Next Steps Supportive Hsg, Bridgeport

Catholic Charities of Fairfield County Inc.

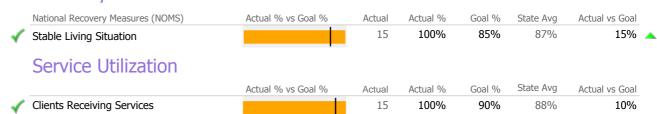
Mental Health - Case Management - Supportive Housing - Development

Connecticut Dept of Mental Health and Addiction Services Program Quality Dashboard

Reporting Period: July 2016 - March 2017 (Data as of Jun 08, 2017)

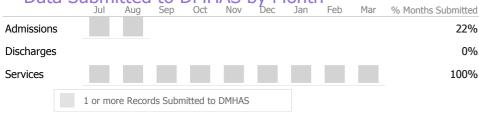
Program Activity Recovery

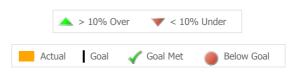
Measure	Actual	1 Yr Ago	Variance %
Unique Clients	15	15	0%
Admits	2	-	
Discharges	-	2	-100% 🔻
Service Hours	598	235	155%



Data Submission Quality







^{*} State Avg based on 54 Active Supportive Housing – Development Programs

PATH - CM - Outreach and Eng

Catholic Charities of Fairfield County Inc.

Mental Health - Case Management - Outreach & Engagement

Connecticut Dept of Mental Health and Addiction Services Program Quality Dashboard

Reporting Period: July 2016 - March 2017 (Data as of Jun 08, 2017)

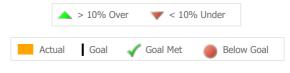
Program Activity

Measure	Actual	1 Yr Ago	Variance %	
Unique Clients	97	109	-11%	•
Admits	39	113	-65%	•
Discharges	41	55	-25%	•
Service Hours	544	536	1%	

Service Engagement



	Jul	Aug	Sep	Oct	Nov	Dec	Jan	Feb	Mar	% Months Submitted
Admissions										89%
Discharges										89%
Services										100%
	1 or more Records Submitted to DMHAS									



^{*} State Avg based on 40 Active Outreach & Engagement Programs

PILOTS Scattered Site 502-553

Catholic Charities of Fairfield County Inc.

Mental Health - Case Management - Supportive Housing - Scattered Site

Connecticut Dept of Mental Health and Addiction Services Program Quality Dashboard

Reporting Period: July 2016 - March 2017 (Data as of Jun 08, 2017)

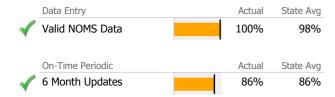
Program Activity

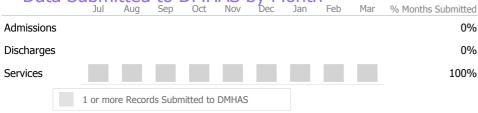
Measure	Actual	1 Yr Ago	Variance %	
Unique Clients	7	9	-22%	\blacksquare
Admits	-	2	-100%	•
Discharges	-	2	-100%	•
Service Hours	330	462	-29%	•

Recovery



Data Submission Quality







^{*} State Avg based on 71 Active Supportive Housing – Scattered Site Programs