#### **Career Resources**

New Haven, CT

Connecticut Dept of Mental Health and Addiction Services Provider Quality Dashboard

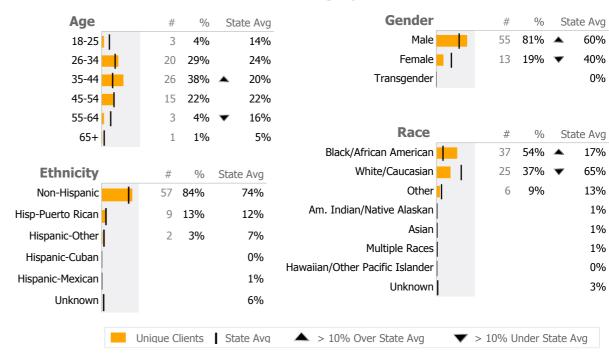
Reporting Period: July 2016 - March 2017 (Data as of Jun 08, 2017)

# **Provider Activity**

Monthly Trend	Measure	Actual	1 Yr Ago	Variance %	
	Unique Clients	68	40	70%	•
\\\\\\\\\\\\\\\\\\\\\\\\\\\\\\\\\\\\\\	Admits	45	30	50%	•
\/ -~	Discharges	30	12	150%	•
~~~	Service Hours	108	-		



# **Client Demographics**



Survey Data Not Available

#### **CJI Supported Employment**

Career Resources

Mental Health - Employment Services - Employment Services

Connecticut Dept of Mental Health and Addiction Services Program Quality Dashboard

Reporting Period: July 2016 - March 2017 (Data as of Jun 08, 2017)

# **Program Activity**

Measure	Actual	1 Yr Ago	Variance %	
Unique Clients	51	40	28%	•
Admits	28	30	-7%	
Discharges	28	12	133%	•
Service Hours	108	-		

#### Recovery

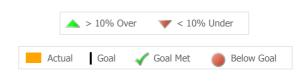
Clients Receiving Services		13	46%	90%	95%	-44%	_
	Actual % vs Goal %	Actual	Actual %	Goal %	State Avg	Actual vs Goal	
Service Utilization							
Employed		6	11%	35%	42%	-24%	_
National Recovery Measures (NOMS)	Actual % vs Goal %	Actual	Actual %	Goal %	State Avg	Actual vs Goal	

# **Data Submission Quality**

Data Entry	Actual	State Avg
Valid NOMS Data	92%	97%
On-Time Periodic	Actual	State Avg
6 Month Updates	55%	91%

Data Submitted to DMHAS by Month

	Ju	Jul	Aug	Sep	Oct	Nov	Dec	Jan	Feb	Mar	% Months Submitted
Admissions											100%
Discharges											89%
Services											0%
	1 or more Records Submitted to DMHAS										



<sup>\*</sup> State Avg based on 40 Active Employment Services Programs

#### **CJI Supported Employment BPT**

Career Resources

Mental Health - Employment Services - Employment Services

Connecticut Dept of Mental Health and Addiction Services Program Quality Dashboard

Reporting Period: July 2016 - March 2017 (Data as of Jun 08, 2017)

# **Program Activity**

Measure	Actual	1 Yr Ago	Variance %
Unique Clients	17		
Admits	17	-	
Discharges	2	-	
Service Hours	_		

## Recovery

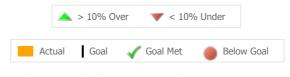


## **Data Submission Quality**

Data Entry	Actual	State Avg
Valid NOMS Data	94%	97%
On-Time Periodic	Actual	State Avg
6 Month Updates	67%	91%

Data Submitted to DMHAS by Month

	Jul	Aug	Sep	Oct	Nov	Dec	Jan	Feb	Mar	% Months Submitted
Admissions										67%
Discharges										22%
Services										0%
	1 or m	ore Recor	ds Subr	nitted to	DMHAS					



<sup>\*</sup> State Avg based on 40 Active Employment Services Programs