Alliance For Living

New London, CT

Connecticut Dept of Mental Health and Addiction Services Provider Quality Dashboard

Reporting Period: July 2016 - March 2017 (Data as of Jun 08, 2017)

Provider Activity

Monthly Trend	Measure	Actual	1 Yr Ago	Variance %	
	Unique Clients	8	8	0%	
	Admits	1	6	-83%	•
	Discharges		1	-100%	•
^_/	Service Hours	79	137	-42%	•



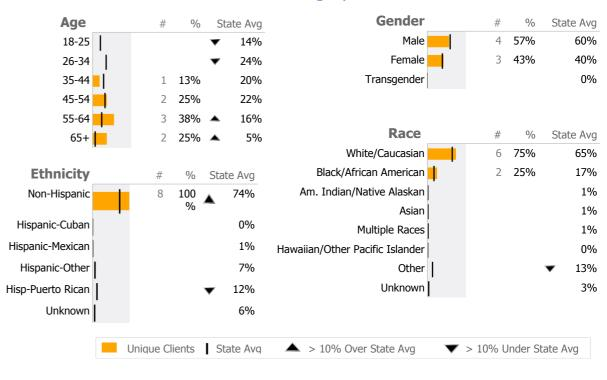
Clients by Level of Care

Program Type	Program Type Level of Care Type			%
Mental Health				
	Case Management		8	100.0%

Consumer Satisfaction Survey (Based on 1 FY16 Surveys)



Client Demographics



BOS 193 Units New London

Alliance For Living

Mental Health - Case Management - Supportive Housing - Scattered Site

Connecticut Dept of Mental Health and Addiction Services Program Quality Dashboard

Goal %

State Avg

Actual vs Goal

Reporting Period: July 2016 - March 2017 (Data as of Jun 08, 2017)

Actual %

Actual

Program Activity

Measure	Actual	1 Yr Ago	Variance %	
Unique Clients	8	8	0%	
Admits	1	6	-83%	•
Discharges	-	1	-100%	•
Service Hours	79	137	-42%	▼

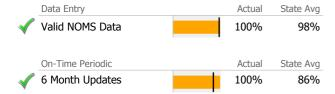
Recovery

National Recovery Measures (NOMS)

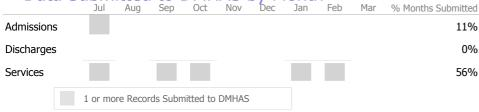
√	Stable Living Situation		8	100%	85%	83%	15%	
	Service Utilization							
		Actual % vs Goal %	Actual	Actual %	Goal %	State Avg	Actual vs Goal	
1	Clients Receiving Services		8	100%	90%	96%	10%	

Actual % vs Goal %

Data Submission Quality



Data Submitted to DMHAS by Month





^{*} State Avg based on 71 Active Supportive Housing – Scattered Site Programs