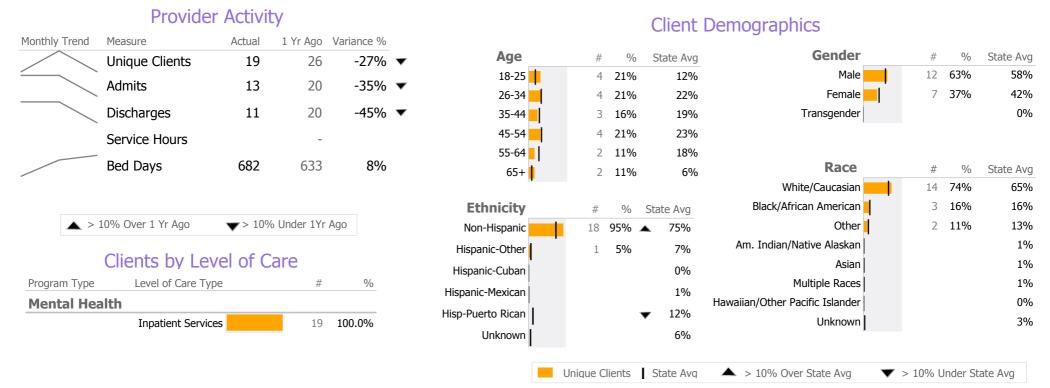
St. Vincent's Medical Center

Bridgeport, CT

Connecticut Dept of Mental Health and Addiction Services Provider Quality Dashboard

Reporting Period: July 2016 - September 2016 (Data as of Jan 06, 2017)



Survey Data Not Available

Homestead Apts. Residential Support

St. Vincent's Medical Center

Mental Health - Residential Services - Residential Support

Connecticut Dept of Mental Health and Addiction Services Program Quality Dashboard

Reporting Period: July 2016 - September 2016 (Data as of Jan 06, 2017)

Program Activity

Measure	Actual	1 Yr Ago	Variance %
Unique Clients	0		
Admits	-	-	
Discharges	-	-	
Service Hours	_	_	

Data Submission Quality

Data Entry	Actual	State Avg
Valid NOMS Data	N/A	98%
On-Time Periodic	Actual	State Avg
6 Month Updates	N/A	89%

Data Submitted to DMHAS by Month

		Jul	Aug	Sep	% Months Submitted
Admissions	6				0%
Discharges					0%
		1 or mo	re Recor	ds Subr	mitted to DMHAS

Discharge Outcomes

	Actual % vs Goal %	Actual	Actual %	Goal %	State Avg	Actual vs Goal	
Treatment Completed Successfully		N/A	N/A	50%	92%	N/A	
Recovery							
National Recovery Measures (NOMS)	Actual % vs Goal %	Actual	Actual %	Goal %	State Avg	Actual vs Goal	
Employed		N/A	N/A	25%	14%	-25%	_
Social Support		N/A	N/A	60%	87%	-60%	_
Stable Living Situation		N/A	N/A	85%	93%	-85%	_
Service Utilization							
	Actual % vs Goal %	Actual	Actual %	Goal %	State Avg	Actual vs Goal	
Clients Receiving Services		N/A	N/A	90%	95%	N/A	_



^{*} State Avg based on 39 Active Residential Support Programs

Intermediate Inpatient Care Services

St. Vincent's Medical Center

Mental Health - Inpatient Services - Acute Pyschiatric - Intermediate

Connecticut Dept of Mental Health and Addiction Services Program Quality Dashboard

Reporting Period: July 2016 - September 2016 (Data as of Jan 06, 2017)

Program Activity

Measure	Actual	1 Yr Ago	Variance %	
Unique Clients	19	18	6%	
Admits	13	12	8%	
Discharges	11	13	-15%	•
Bed Days	682	561	22%	•

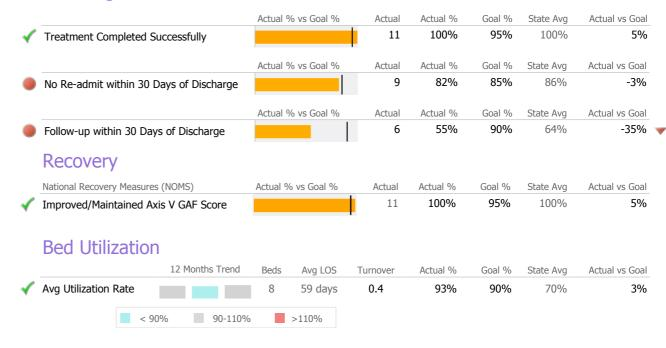
Data Submission Quality

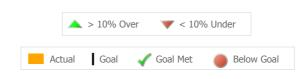
Data Entry	Actual	State Avg
Valid NOMS Data	N/A	NaN
On-Time Periodic	Actual	State Avg
6 Month Updates	N/A	N/A
Cooccurring	Actual	State Avg
✓ MH Screen Complete	0%	0%
✓ SA Screen Complete	0%	0%
Diagnosis	Actual	State Avg
√ Valid Axis I Diagnosis	100%	100%
√ Valid Axis V GAF Score	100%	100%

Data Submitted to DMHAS by Month



Discharge Outcomes





st State Avg based on 1 Active Acute Pyschiatric - Intermediate Programs

Next Steps Supportive Hsing

St. Vincent's Medical Center

Mental Health - Case Management - Supportive Housing - Scattered Site

Connecticut Dept of Mental Health and Addiction Services Program Quality Dashboard

Reporting Period: July 2016 - September 2016 (Data as of Jan 06, 2017)

Program Activity

Measure	Actual	1 Yr Ago	Variance %
Unique Clients	0		
Admits	-	-	
Discharges	-	-	
Service Hours	_	_	

Recovery

National Recovery Measures (NOMS)	Actual % vs Goal %	Actual	Actual %	Goal %	State Avg	Actual vs Goal	
Stable Living Situation		N/A	N/A	85%	79%	-85%	7
Service Utilization							
	Actual % vs Goal %	Actual	Actual %	Goal %	State Avg	Actual vs Goal	
Clients Receiving Services		N/A	N/A	90%	92%	N/A	_

Data Submission Quality

Data Entry	Actual	State Avg
Valid NOMS Data	N/A	98%
On-Time Periodic	Actual	State Avg
6 Month Updates	N/A	75%

Data Submitted to DMHAS by Month

	Jul	Aug	Sep	% Months Submitted
Admissions				0%
Discharges				0%
	1 or mo	re Recor	rds Subr	mitted to DMHAS

