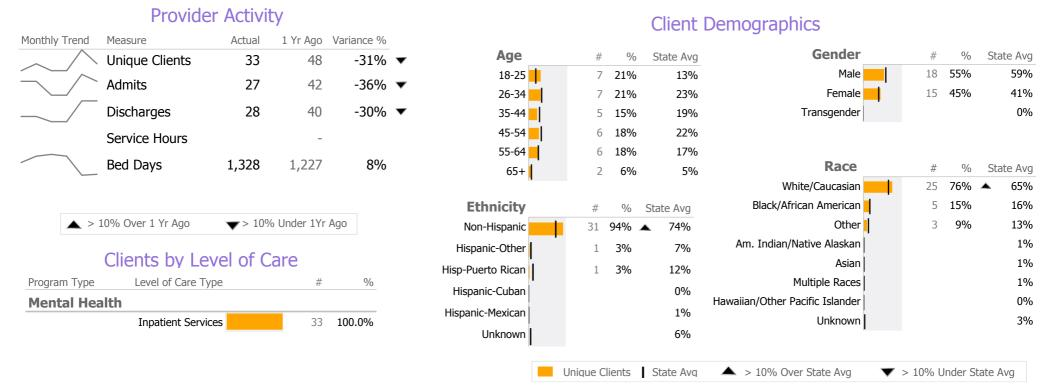
St. Vincent's Medical Center

Bridgeport, CT

Connecticut Dept of Mental Health and Addiction Services Provider Quality Dashboard

Reporting Period: July 2016 - December 2016 (Data as of Mar 21, 2017)



Survey Data Not Available

Homestead Apts. Residential Support

St. Vincent's Medical Center

Mental Health - Residential Services - Residential Support

Connecticut Dept of Mental Health and Addiction Services Program Quality Dashboard

Reporting Period: July 2016 - December 2016 (Data as of Mar 21, 2017)

Program Activity

Measure	Actual	1 Yr Ago	Variance %
Unique Clients	0		
Admits	-	-	
Discharges	-	-	
Service Hours	_	_	

Data Submission Quality

Data Entry	Actual	State Avg
Valid NOMS Data	N/A	98%
On-Time Periodic	Actual	State Avg
6 Month Updates	N/A	95%

Discharge Outcomes

	Actual % vs Goal %	Actual	Actual %	Goal %	State Avg	Actual vs Goal	
Treatment Completed Successfully		N/A	N/A	50%	92%	N/A	
Recovery							
National Recovery Measures (NOMS)	Actual % vs Goal %	Actual	Actual %	Goal %	State Avg	Actual vs Goal	
Employed		N/A	N/A	25%	13%	-25%	_
Social Support	` I	N/A	N/A	60%	89%	-60%	_
Stable Living Situation	· 1	N/A	N/A	85%	93%	-85%	_
Service Utilization							
	Actual % vs Goal %	Actual	Actual %	Goal %	State Avg	Actual vs Goal	
Clients Receiving Services		N/A	N/A	90%	97%	N/A	_

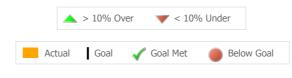
Data Submitted to DMHAS by Month Jul Aug Sep Oct Nov Dec % Months Submitted

Admissions

Discharges

Oct Nov Dec % Months Submitted

0%



^{*} State Avg based on 39 Active Residential Support Programs

Intermediate Inpatient Care Services

St. Vincent's Medical Center

Mental Health - Inpatient Services - Acute Pyschiatric - Intermediate

Connecticut Dept of Mental Health and Addiction Services Program Quality Dashboard

Reporting Period: July 2016 - December 2016 (Data as of Mar 21, 2017)

Program Activity

Measure	Actual	1 Yr Ago	Variance %	
Unique Clients	33	33	0%	
Admits	27	27	0%	
Discharges	28	25	12%	•
Bed Days	1,328	1,095	21%	•

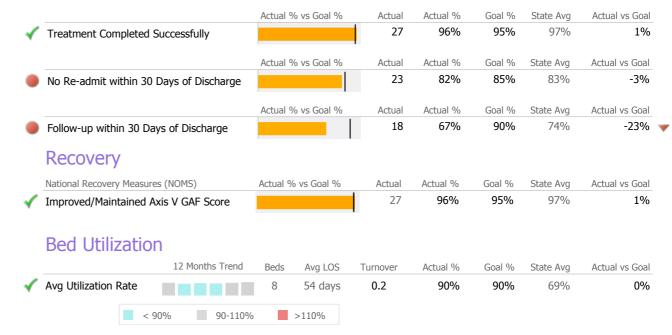
Data Submission Quality

Data Entry	Actual	State Avg
Valid NOMS Data	N/A	NaN
'		
On-Time Periodic	Actual	State Avg
6 Month Updates	N/A	N/A
1		
Cooccurring	Actual	State Avg
✓ MH Screen Complete	0%	0%
✓ SA Screen Complete	0%	0%
, I		
Diagnosis	Actual	State Avg
√ Valid Axis I Diagnosis	100%	100%
✓ Valid Axis V GAF Score	100%	100%

Data Submitted to DMHAS by Month

Dala	เ วนม	HIILL	.eu u	ט נ				
	J	ul A	ug Se	р	Oct	Nov	Dec	% Months Submitted
Admissions								100%
Discharges								100%
1 or more Records Submitted to DMHAS								

Discharge Outcomes





^{*} State Avg based on 1 Active Acute Pyschiatric - Intermediate Programs

Next Steps Supportive Hsing

St. Vincent's Medical Center

Mental Health - Case Management - Supportive Housing - Scattered Site

Connecticut Dept of Mental Health and Addiction Services Program Quality Dashboard

Reporting Period: July 2016 - December 2016 (Data as of Mar 21, 2017)

Program Activity

Measure	Actual	1 Yr Ago	Variance %
Unique Clients	0		
Admits	-	-	
Discharges	-	-	
Service Hours	_	_	

Recovery

National Recovery Measures (NOMS)	Actual % vs Goal %	Actual	Actual %	Goal %	State Avg	Actual vs Goal	
Stable Living Situation		N/A	N/A	85%	80%	-85%	V

Service Utilization

	Actual % vs Goal %	Actual	Actual %	Goal %	State Avg	Actual vs Goal
Clients Receiving Services		N/A	N/A	90%	96%	N/A

Data Submission Quality

Data Entry	Д	ctual	State Avg
Valid NOMS Data		N/A	97%
On-Time Periodic	А	ctual	State Avg
6 Month Updates		N/A	81%

Data Submitted to DMHAS by Month

Data	Jul Aug	Sep Oct No	v Dec	% Months Submitted
Admissions				0%
Discharges				0%
	1 or more Recor	ds Submitted to DMH	AS	

