Operation Hope of Fairfield Inc.

Fairfield, CT

Connecticut Dept of Mental Health and Addiction Services Provider Quality Dashboard

Reporting Period: July 2016 - December 2016 (Data as of Mar 21, 2017)

Provider Activity





Clients by Level of Care



Consumer Satisfaction Survey (Based (

(Based on 34 FY16 Surveys)

Question Domain	Satisfied % vs Goal%	Satisfied %	Goal %	State Avg
General Satisfaction		100%	80%	92%
✓ Access		97%	80%	88%
Quality and Appropriateness		97%	80%	93%
✓ Overall		94%	80%	91%
Participation in Treatment		94%	80%	92%
✓ Recovery		88%	80%	79%
✓ Outcome		87%	80%	83%
✓ Respect		83%	80%	91%
Satisfied % Goal %	0-80% 80-1	.00% ✓ Goal	Met 🔵 Ur	nder Goal

Client Demographics

Age		#	%	State Avg	Gender	#	%	State Avg
18-25		12	9%	13%	Female	68	51%	41%
26-34		19	14%	23%	Male	66	49%	59%
35-44		21	16%	19%	Transgender			0%
45-54	†	41	31%	22%				
55-64	•	34	25%	17%				
65+		7	5%	5%	Race	#	%	State Avg
					White/Caucasian	60	45%	▼ 65%
Ethnicity		#	%	State Avg	Black/African American	59	44%	1 6%
Non-Hispanic		92	69%	74%	Other	9	7%	13%
Hisp-Puerto Rican		24	18%	12%	Unknown	4	3%	3%
Hispanic-Other		8	6%	7%	Asian	1	1%	1%
Unknown		8	6%	6%	Hawaiian/Other Pacific Islander	1	1%	0%
Hispanic-Cuban		1	1%	0%	Am. Indian/Native Alaskan			1%
					Multiple Races			1%
Hispanic-Mexican		1	1%	1%				
		Unique C	lients	State Avg	▲ > 10% Over State Avg	> 10% U	Inder St	cate Avg

570 State Street Program 552

Operation Hope of Fairfield Inc.

Mental Health - Case Management - Supportive Housing - Development

Connecticut Dept of Mental Health and Addiction Services Program Quality Dashboard

Reporting Period: July 2016 - December 2016 (Data as of Mar 21, 2017)

Program Activity

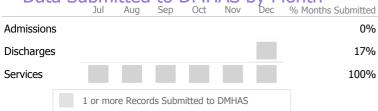
Measure	Actual	1 Yr Ago	Variance %
Unique Clients	10	10	0%
Admits	-	-	
Discharges	1	1	0%
Service Hours	334	303	10%

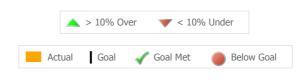
Recovery

	National Recovery Measures (NOMS)	Actual % vs Goal %	Actual	Actual %	Goal %	State Avg	Actual vs Goal
√	Stable Living Situation		9	90%	85%	84%	5%
	Service Utilization						
		Actual % vs Goal %	Actual	Actual %	Goal %	State Avg	Actual vs Goal
	Clients Receiving Services		9	100%	90%	89%	10%

Data Submission Quality

Data Entry	Actual	State Avg
√ Valid NOMS Data	98%	98%
On-Time Periodic	Actual	State Avg
6 Month Updates	89%	67%





^{*} State Avg based on 54 Active Supportive Housing – Development Programs

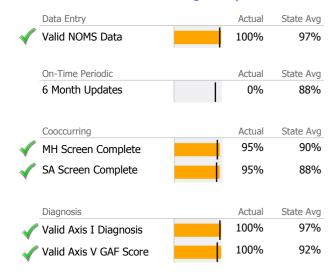
Connecticut Dept of Mental Health and Addiction Services Program Quality Dashboard

Reporting Period: July 2016 - December 2016 (Data as of Mar 21, 2017)

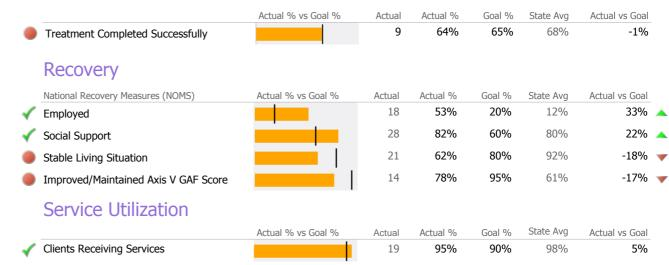
Program Activity

Measure	Actual	1 Yr Ago	Variance %	
Unique Clients	34	32	6%	
Admits	17	15	13%	•
Discharges	14	18	-22%	•
Service Hours	196	305	-36%	•

Data Submission Quality



Discharge Outcomes





Data	Jul	Aug	Sep	Oct	Nov	Dec	% Months Submitted
Admissions							100%
Discharges							83%
Services							100%
1 or more Records Submitted to DMHAS							



^{*} State Avg based on 47 Active CSP Programs

Next Steps Jarvis

Operation Hope of Fairfield Inc.

Mental Health - Case Management - Supportive Housing - Development

Connecticut Dept of Mental Health and Addiction Services Program Quality Dashboard

Reporting Period: July 2016 - December 2016 (Data as of Mar 21, 2017)

100%

90%

89%

10%

Program Activity

Measure	Actual	1 Yr Ago	Variance %
Unique Clients	8	8	0%
Admits	-	-	
Discharges	-	-	
Service Hours	51	63	-20% 🔻

Recovery

Clients Receiving Services

	National Recovery Measures (NOMS)	Actual % vs Goal %	Actual	Actual %	Goal %	State Avg	Actual vs Goal	
1	Stable Living Situation		8	100%	85%	84%	15%	_
	Service Utilization							
		Actual % vs Goal %	Actual	Actual %	Goal %	State Avg	Actual vs Goal	

8

Data Submission Quality

Data Entry	Actual	State Avg
Valid NOMS Data	100%	98%
On-Time Periodic	Actual	State Avg
6 Month Updates	100%	67%

	Jul Aug	Sep Oct	Nov Dec	% Months Submitted
Admissions				0%
Discharges				0%
Services				100%
	1 or more Record	ds Submitted to	DMHAS	



Next Steps SupportiveHsg135551

Operation Hope of Fairfield Inc.

Mental Health - Case Management - Supportive Housing - Scattered Site

Connecticut Dept of Mental Health and Addiction Services Program Quality Dashboard

Reporting Period: July 2016 - December 2016 (Data as of Mar 21, 2017)

Program Activity

Measure	Actual	1 Yr Ago	Variance %	
Unique Clients	28	22	27%	•
Admits	4	11	-64%	•
Discharges	8	-		
Service Hours	206	126	63%	•

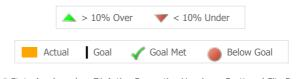
Recovery

1	Clients Receiving Services		20	100%	90%	96%	10%	
		Actual % vs Goal %	Actual	Actual %	Goal %	State Avg	Actual vs Goal	
	Service Utilization							
√	Stable Living Situation		28	100%	85%	80%	15%	_
	National Recovery Measures (NOMS)	Actual % vs Goal %	Actual	Actual %	Goal %	State Avg	Actual vs Goal	

Data Submission Quality

Data Entry		Actual	State Avg
Valid NOMS Data		99%	97%
On-Time Periodic		Actual	State Avg
6 Month Updates		100%	81%





^{*} State Avg based on 71 Active Supportive Housing – Scattered Site Programs

Next Steps-City Trust 135552

Operation Hope of Fairfield Inc.

Mental Health - Case Management - Supportive Housing - Development

Connecticut Dept of Mental Health and Addiction Services Program Quality Dashboard

Reporting Period: July 2016 - December 2016 (Data as of Mar 21, 2017)

Program Activity

Measure	Actual	1 Yr Ago	Variance %	
Unique Clients	8	11	-27%	•
Admits	-	-		
Discharges	1	1	0%	
Service Hours	44	135	-67%	•

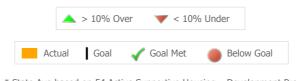
Recovery

Clients Receiving	g Services		7	100%	90%	89%	10%	
		Actual % vs Goal %	Actual	Actual %	Goal %	State Avg	Actual vs Goal	
Service U	Jtilization							
Stable Living Si	tuation		8	100%	85%	84%	15%	_
National Recovery	/ Measures (NOMS)	Actual % vs Goal %	Actual	Actual %	Goal %	State Avg	Actual vs Goal	

Data Submission Quality

	Data Entry	Actual	State Avg
1	Valid NOMS Data	98%	98%
	On-Time Periodic	Actual	State Avg
	6 Month Updates	86%	67%

	Jul	Aug	Sep	Oct	Nov	Dec	% Months Submitted
Admissions							0%
Discharges							17%
Services							100%
1 or more Records Submitted to DMHAS							



^{*} State Avg based on 54 Active Supportive Housing – Development Programs

Operation Hope SAMSHA Apts

Operation Hope of Fairfield Inc.

Mental Health - Case Management - Supportive Housing - Scattered Site

Connecticut Dept of Mental Health and Addiction Services Program Quality Dashboard

Reporting Period: July 2016 - December 2016 (Data as of Mar 21, 2017)

Program Activity

Measure	Actual	1 Yr Ago	Variance %	
Unique Clients	28	48	-42%	\blacksquare
Admits	23	8	188%	•
Discharges	6	21	-71%	•
Service Hours	242	363	-33%	•

Recovery

Clients Receiving Services	Actual 70 VS Godi 70	22	100%	90%	96%	10%	
Service Utilization	Actual % vs Goal %	Actual	Actual %	Goal %	State Avg	Actual vs Goal	
Stable Living Situation		12	43%	85%	80%	-42%	1
National Recovery Measures (NOMS)	Actual % vs Goal %	Actual	Actual %	Goal %	State Avg	Actual vs Goal	

Data Submission Quality

Data Entry		Actual	State Avg	
Valid NOMS Data			100%	97%
On-Time Periodic			Actual	State Avg
6 Month Updates			100%	81%

	Jul	Aug	Sep	Oct	Nov	Dec	% Months Submitted
Admissions							83%
Discharges							67%
Services							100%
1 or more Records Submitted to DMHAS							



^{*} State Avg based on 71 Active Supportive Housing – Scattered Site Programs

Social Innovation Fund

Operation Hope of Fairfield Inc.

Mental Health - Case Management - Supportive Housing - Scattered Site

Connecticut Dept of Mental Health and Addiction Services Program Quality Dashboard

Reporting Period: July 2016 - December 2016 (Data as of Mar 21, 2017)

Program Activity

Measure	Actual	1 Yr Ago	Variance %
Unique Clients	18		
Admits	2	-	
Discharges	6	-	
Service Hours	169	_	

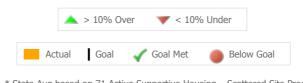
Recovery

1	Clients Receiving Services		12	100%	90%	96%	10%	
		Actual % vs Goal %	Actual	Actual %	Goal %	State Avg	Actual vs Goal	
	Service Utilization							
√	Stable Living Situation		18	100%	85%	80%	15%	_
	National Recovery Measures (NOMS)	Actual % vs Goal %	Actual	Actual %	Goal %	State Avg	Actual vs Goal	

Data Submission Quality

	6 Month Updates	0%	81%
	On-Time Periodic	Actual	State Avg
1	Valid NOMS Data	100%	97%
	Data Entry	Actual	State Avg





^{*} State Avg based on 71 Active Supportive Housing – Scattered Site Programs