Office of Forensic Evaluation

Middletown, CT

Connecticut Dept of Mental Health and Addiction Services
Provider Quality Dashboard

Reporting Period: July 2016 - December 2016 (Data as of Mar 21, 2017)

Provider Activity



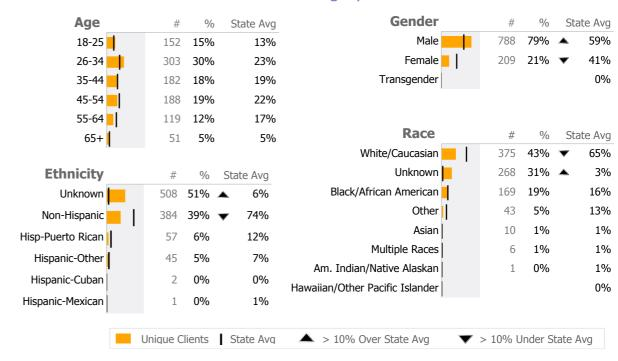


20

2.0%

Forensics Community-based

Client Demographics



Survey Data Not Available

OFE - Bridgeport

Office of Forensic Evaluation

Forensic MH - Forensics Community-based - Office of Forensic Evaluation

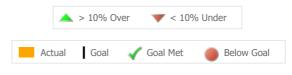
Connecticut Dept of Mental Health and Addiction Services Program Quality Dashboard

Reporting Period: July 2016 - December 2016 (Data as of Mar 21, 2017)

Program Activity

Measure	Actual	1 Yr Ago	Variance %		
Unique Clients	212	176	20%	•	
Admits	184	149	23%	•	
Discharges	191	118	62%	•	

Data	Jul	Aug	Sep	Oct	Nov	Dec	% Months Submitted
Admissions							100%
Discharges							100%
	1 or mo	ore Record	ds Subm	nitted to	DMHA	S	



^{*} State Avg based on 7 Active Office of Forensic Evaluation Programs

OFE - Bridgeport2

Office of Forensic Evaluation

Mental Health - Forensics Community-based - Office of Forensic Evaluation

Connecticut Dept of Mental Health and Addiction Services Program Quality Dashboard

Reporting Period: July 2016 - December 2016 (Data as of Mar 21, 2017)

Program Activity

Measure	Actual	1 Yr Ago	Variance %	
Unique Clients	3	1	200%	•
Admits	3	1	200%	•
Discharges	3	-		





^{*} State Avg based on 0 Active Office of Forensic Evaluation Programs

OFE - Bridgeport3

Office of Forensic Evaluation

Mental Health - Forensics Community-based - Office of Forensic Evaluation

Connecticut Dept of Mental Health and Addiction Services
Program Quality Dashboard

Reporting Period: July 2016 - December 2016 (Data as of Mar 21, 2017)

Program Activity

Measure	Actual	1 Yr Ago	Variance %
Unique Clients	0		
Admits	-	-	
Discharges	-	-	

Data Submitted to DMHAS by Month
Jul Aug Sep Oct Nov Dec % Months Submitted

Admissions

Discharges

1 or more Records Submitted to DMHAS



^{*} State Avg based on 0 Active Office of Forensic Evaluation Programs

OFE - Central Ops

Discharges

Office of Forensic Evaluation

Forensic MH - Forensics Community-based - Office of Forensic Evaluation

Connecticut Dept of Mental Health and Addiction Services Program Quality Dashboard

Reporting Period: July 2016 - December 2016 (Data as of Mar 21, 2017)

Program Activity

Measure	Actual	1 Yr Ago	Variance %
Unique Clients	2	2	0%
Admits	-	-	
Discharges	-	-	

Data Submitted to DMHAS by Month

Jul Aug Sep Oct Nov Dec % Months Submitted

Admissions 0%

0%



^{*} State Avg based on 7 Active Office of Forensic Evaluation Programs

OFE - Central Ops 3

Office of Forensic Evaluation

Mental Health - Forensics Community-based - Office of Forensic Evaluation

Connecticut Dept of Mental Health and Addiction Services Program Quality Dashboard

Reporting Period: July 2016 - December 2016 (Data as of Mar 21, 2017)

Program Activity

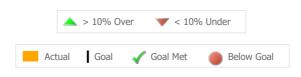
Measure	Actual	1 Yr Ago	Variance %
Unique Clients	0		
Admits	-	-	
Discharges	-	-	

Data Submitted to DMHAS by Month

Jul Aug Sep Oct Nov Dec % Months Submitted

Admissions 0%

Discharges 0%



^{*} State Avg based on 0 Active Office of Forensic Evaluation Programs

OFE - Central Ops2

Office of Forensic Evaluation

Mental Health - Forensics Community-based - Office of Forensic Evaluation

Connecticut Dept of Mental Health and Addiction Services
Program Quality Dashboard

Reporting Period: July 2016 - December 2016 (Data as of Mar 21, 2017)

Program Activity

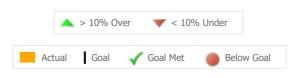
Measure	Actual	1 Yr Ago	Variance %
Unique Clients	0		
Admits	-	-	
Discharges	-	-	

Data Submitted to DMHAS by Month

Jul Aug Sep Oct Nov Dec % Months Submitted

Oct Nov Dec % Months Submitted

Admissions 0%
Discharges 0%



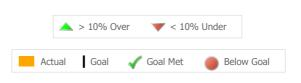
^{*} State Avg based on 0 Active Office of Forensic Evaluation Programs

Reporting Period: July 2016 - December 2016 (Data as of Mar 21, 2017)

Program Activity

Measure	Actual	1 Yr Ago	Variance %	
Unique Clients	260	275	-5%	
Admits	147	184	-20%	•
Discharges	148	179	-17%	•

Data	Jubili	ILLEU	LU	וויוט			
	Jul	Aug	Sep	Oct	Nov	Dec	% Months Submitted
Admissions							100%
Discharges							100%
	1 or more Records Submitted to DMHAS						



^{*} State Avg based on 7 Active Office of Forensic Evaluation Programs

OFE - Hartford2

Office of Forensic Evaluation

Mental Health - Forensics Community-based - Office of Forensic Evaluation

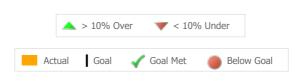
Connecticut Dept of Mental Health and Addiction Services
Program Quality Dashboard

Reporting Period: July 2016 - December 2016 (Data as of Mar 21, 2017)

Program Activity

Measure	Actual	1 Yr Ago	Variance %	
Unique Clients	11	26	-58%	•
Admits	6	20	-70%	•
Discharges	5	15	-67%	•

Data	Jubili	ILLEU	LU	וויוט				
	Jul	Aug	Sep	Oct	Nov	Dec	% Months Submit	ted
Admissions							83	3%
Discharges							50)%
	1 or more Records Submitted to DMHAS							



^{*} State Avg based on 0 Active Office of Forensic Evaluation Programs

OFE - Hartford3

Office of Forensic Evaluation

Mental Health - Forensics Community-based - Office of Forensic Evaluation

Connecticut Dept of Mental Health and Addiction Services Program Quality Dashboard

Reporting Period: July 2016 - December 2016 (Data as of Mar 21, 2017)

Program Activity

Measure	Actual	1 Yr Ago	Variance %	
Unique Clients	1	3	-67%	•
Admits	-	3	-100%	•
Discharges	-	3	-100%	•

Data Submitted to DMHAS by Month
Jul Aug Sep Oct Nov Dec % Months Submitted

Admissions 0% Discharges 0%





^{*} State Avg based on 0 Active Office of Forensic Evaluation Programs

Office of Forensic Evaluation

Forensic MH - Forensics Community-based - Office of Forensic Evaluation

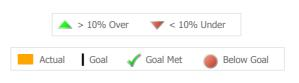
Connecticut Dept of Mental Health and Addiction Services
Program Quality Dashboard

Reporting Period: July 2016 - December 2016 (Data as of Mar 21, 2017)

Program Activity

Measure	Actual	1 Yr Ago	Variance %	
Unique Clients	490	458	7%	
Admits	119	104	14%	•
Discharges	100	88	14%	•

Data	Jubili	ILLEU	w	וויוט		Dy I'	IOHUH
	Jul	Aug	Sep	Oct	Nov	Dec	% Months Submitted
Admissions							100%
Discharges							100%
	1 or mo	re Record	ls Sub	mitted t	o DMHA	S	



^{*} State Avg based on 7 Active Office of Forensic Evaluation Programs

OFE - New Haven2

Office of Forensic Evaluation

Mental Health - Forensics Community-based - Office of Forensic Evaluation

Connecticut Dept of Mental Health and Addiction Services Program Quality Dashboard

Reporting Period: July 2016 - December 2016 (Data as of Mar 21, 2017)

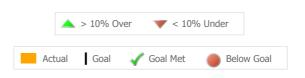
Program Activity

Measure	Actual	1 Yr Ago	Variance %	
Unique Clients	0	1		•
Admits	-	1	-100%	•
Discharges	-	1	-100%	•

Data Submitted to DMHAS by Month
Jul Aug Sep Oct Nov Dec % Months Submitted

Admissions 0%

Discharges 0%



^{*} State Avg based on 0 Active Office of Forensic Evaluation Programs

OFE - New Haven3

Office of Forensic Evaluation

Mental Health - Forensics Community-based - Office of Forensic Evaluation

Connecticut Dept of Mental Health and Addiction Services
Program Quality Dashboard

Reporting Period: July 2016 - December 2016 (Data as of Mar 21, 2017)

Program Activity

Measure	Actual	1 Yr Ago	Variance %
Unique Clients	0		
Admits	-	-	
Discharges	-	-	

Data Submitted to DMHAS by Month

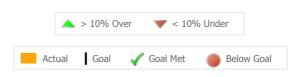
Jul Aug Sep Oct Nov Dec % Months Submitted

Admissions 0%

0%

1 or more Records Submitted to DMHAS

Discharges



^{*} State Avg based on 0 Active Office of Forensic Evaluation Programs

Forensic MH - Forensics Community-based - Office of Forensic Evaluation

Connecticut Dept of Mental Health and Addiction Services
Program Quality Dashboard

Reporting Period: July 2016 - December 2016 (Data as of Mar 21, 2017)

Program Activity

Measure	Actual	1 Yr Ago	Variance %	
Unique Clients	96	129	-26%	•
Admits	85	117	-27%	•
Discharges	79	102	-23%	•

Date	JUDII	IILLEU	LU	וויוט			
	Jul	Aug	Sep	Oct	Nov	Dec	% Months Submitted
Admissions							100%
Discharges							100%
	1 or m	ore Record	ls Sub	mitted to	DMHA	S	



^{*} State Avg based on 7 Active Office of Forensic Evaluation Programs

Reporting Period: July 2016 - December 2016 (Data as of Mar 21, 2017)

Program Activity

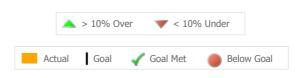
Measure	Actual	1 Yr Ago	Variance %	
Unique Clients	5	2	150%	•
Admits	4	2	100%	•
Discharges	5	1	400%	•

Data Submitted to DMHAS by Month

Jul Aug Sep Oct Nov Dec % Months Submitted

Admissions 50%

Discharges 50%



^{*} State Avg based on 0 Active Office of Forensic Evaluation Programs

OFE - Norwich 3

Office of Forensic Evaluation

Mental Health - Forensics Community-based - Office of Forensic Evaluation

Connecticut Dept of Mental Health and Addiction Services Program Quality Dashboard

Reporting Period: July 2016 - December 2016 (Data as of Mar 21, 2017)

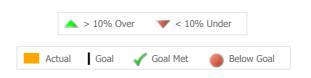
Program Activity

Measure	Actual	1 Yr Ago	Variance %
Unique Clients	1		
Admits	1	-	
Discharges	-	-	

Data Submitted to DMHAS by Month
Jul Aug Sep Oct Nov Dec % Months Submitted

Admissions 17%

Discharges 0%



^{*} State Avg based on 0 Active Office of Forensic Evaluation Programs