Enfield, CT

Connecticut Dept of Mental Health and Addiction Services Provider Quality Dashboard

Reporting Period: July 2016 - December 2016 (Data as of Mar 21, 2017)

# **Provider Activity**





#### Clients by Level of Care

Program Type	rogram Type Level of Care Type					
Forensic SA						
Foren	677	60.0%				
Addiction						
	Outpatient		452	40.0%		

### Consumer Satisfaction Survey (Based on 130 FY16 Surveys)



#### Client Demographics

Age	7	# %	State Avg	Gender	#	%	State Avg
18-25	28	2 25%	<b>13</b> %	Male	807	73%	<b>▲</b> 59%
26-34	32	1 29%	23%	Female 📙 📗	305	27%	<b>▼</b> 41%
35-44	20	2 18%	19%	Transgender			0%
45-54	173	3 16%	22%				
55-64	10	1 9%	17%				
65+	2	8 3%	5%	Race	#	%	State Avg
				White/Caucasian	899	81%	<b>▲</b> 65%
<b>Ethnicity</b>	#	%	State Avg	Other	71	6%	13%
Non-Hispanic	939	84%	74%	Black/African American	62	6%	16%
Hisp-Puerto Rican	69	6%	12%	Unknown	33	3%	3%
Unknown	68	6%	6%	Asian	25	2%	1%
Hispanic-Other	24	2%	7%	Am. Indian/Native Alaskan	21	2%	1%
				Multiple Races	1	0%	1%
Hispanic-Mexican	13	1%	1%	Hawaiian/Other Pacific Islander	1	0%	0%
Hispanic-Cuban			0%				
	Unique	Clients	State Avg	▲ > 10% Over State Avg	▼ > 10% U	Inder S	tate Avg

#### **Outpatient 202200**

New Directions Inc of North Central Conn.

Addiction - Outpatient - Standard Outpatient

# Connecticut Dept of Mental Health and Addiction Services Program Quality Dashboard

Reporting Period: July 2016 - December 2016 (Data as of Mar 21, 2017)

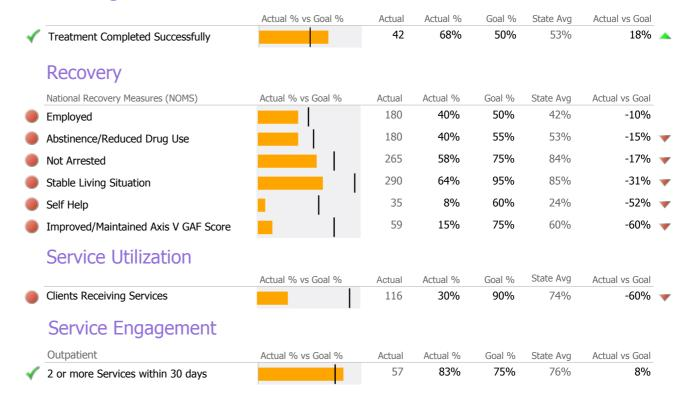
# **Program Activity**

Measure	Actual	1 Yr Ago	Variance %	
Unique Clients	452	444	2%	
Admits	70	215	-67%	•
Discharges	62	116	-47%	•
Service Hours	1,109	1,652	-33%	•

# **Data Submission Quality**

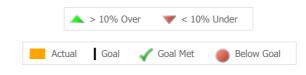
Data Entry		Actual	State Avg
Valid NOMS Data		93%	96%
✓ Valid TEDS Data		96%	92%
On-Time Periodic		Actual	State Avg
6 Month Updates		6%	40%
	•		
Cooccurring		Actual	State Avg
MH Screen Complete		100%	96%
✓ SA Screen Complete		100%	96%
•			
Diagnosis		Actual	State Avg
Valid Axis I Diagnosis		99%	100%
√ Valid Axis V GAF Score		97%	94%

# **Discharge Outcomes**









<sup>\*</sup> State Avg based on 116 Active Standard Outpatient Programs

### **Pre-Trial Drug/Alc Ed 202705**

New Directions Inc of North Central Conn.

Forensic SA - Forensics Community-based - Pre-trial Intervention Programs

Connecticut Dept of Mental Health and Addiction Services Program Quality Dashboard

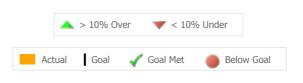
Reporting Period: July 2016 - December 2016 (Data as of Mar 21, 2017)

# **Program Activity**

Measure	Actual	1 Yr Ago	Variance %	
Unique Clients	677	594	14%	•
Admits	262	270	-3%	
Discharges	202	189	7%	

Data Submitted to DMHAS by Month

Data	Jubili					Dy I.	Of Mantha Calamittad
	Jul	Aug	Sep	Oct	Nov	Dec	% Months Submitted
Admissions							100%
Discharges							100%
	1 or mo	re Record	ls Sub	mitted to	DMHA	S	



<sup>\*</sup> State Avg based on 16 Active Pre-trial Intervention Programs Programs