Reporting Period: July 2016 - December 2016 (Data as of Mar 21, 2017)

Provider Activity





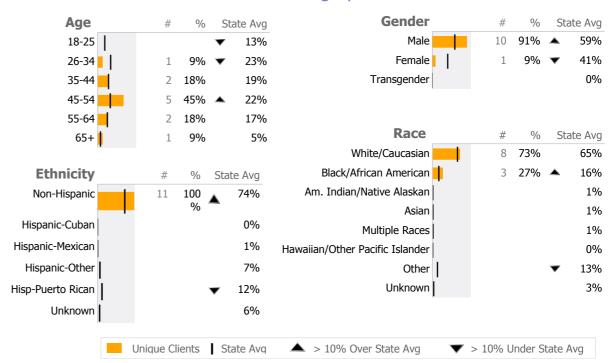
Clients by Level of Care

Program Type	Level of Care Type	#	%
Mental Healt	h		
	Residential Services	11	100.0%

Consumer Satisfaction Survey (Based on 8 FY16 Surveys)



Client Demographics



Martin House - Recovery for Life - 255

Martin House

Mental Health - Residential Services - Supervised Apartments

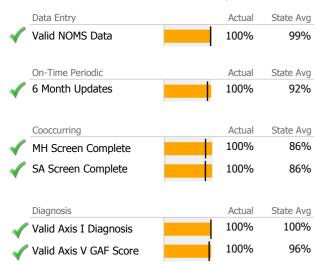
Connecticut Dept of Mental Health and Addiction Services Program Quality Dashboard

Reporting Period: July 2016 - December 2016 (Data as of Mar 21, 2017)

Program Activity

Measure	Actual	1 Yr Ago	Variance %	
Unique Clients	11	12	-8%	
Admits	3	3	0%	
Discharges	2	3	-33%	•
Bed Days	1,516	1,563	-3%	

Data Submission Quality

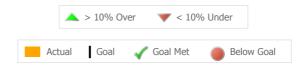


Discharge Outcomes



Data Submitted to DMHAS by Month





^{*} State Avg based on 73 Active Supervised Apartments Programs