Reporting Period: July 2016 - December 2016 (Data as of Mar 21, 2017)

Provider Activity





Clients by Level of Care

Program Type	Level of Care Type	#	%
Mental Heal	th		
	Employment Services	237	67.1%
	Case Management	92	26.1%
	Residential Services	14	4.0%
	Recovery Support	10	2.8%

Consumer Satisfaction Survey (Based on 120 FY16 Surveys)



Client Demographics

Age	#	%	State Avg	Gender	#	%	State Avg
18-25	47	14%	13%	Male	211	61%	59%
26-34	70	20%	23%	Female	134	39%	41%
35-44	59	17%	19%	Transgender			0%
45-54	94	27%	22%				
55-64	63	18%	17%				
65+	12	3%	5%	Race	#	%	State Avg
				Black/African American	160	46%	16%
Ethnicity	#	%	State Avg	White/Caucasian 📙 📗	128	37%	▼ 65%
Non-Hispanic	279	81%	74%	Other	45	13%	13%
Hisp-Puerto Rican	36	10%	12%	Multiple Races	6	2%	1%
Hispanic-Other	26	8%	7%	Asian	3	1%	1%
Hispanic-Cuban	2	1%	0%	Unknown	2	1%	3%
				Am. Indian/Native Alaskan	1	0%	1%
Unknown	2	1%	6%	Hawaiian/Other Pacific Islander			0%
Hispanic-Mexican			1%	'			
Unique Clients							

Community Support Services - wrap around 256

Marrakech Day Services

Mental Health - Recovery Support - Specialing

Connecticut Dept of Mental Health and Addiction Services Program Quality Dashboard

Reporting Period: July 2016 - December 2016 (Data as of Mar 21, 2017)

Program Activity

Measure	Actual	1 Yr Ago	Variance %
Unique Clients	10		
Admits	5	-	
Discharges	-	-	
Service Hours	57	-	

Data Submitted to DMHAS by Month

Jul Aug Sep Oct Nov Dec % Months Submitted

Admissions

Discharges

O%

Services

1 or more Records Submitted to DMHAS



^{*} State Avg based on 5 Active Specialing Programs

Discretionary Discharge Fiduciary

Marrakech Day Services

Discharges

Mental Health - Other - Fiduciary

Connecticut Dept of Mental Health and Addiction Services Program Quality Dashboard

Reporting Period: July 2016 - December 2016 (Data as of Mar 21, 2017)

Program Activity

Measure	Actual	1 Yr Ago	Variance %
Unique Clients	0		
Admits	-	-	
Discharges	-	-	

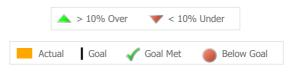
Data Submitted to DMHAS by Month

Jul Aug Sep Oct Nov Dec % Months Submitted

Admissions 0%

0%

1 or more Records Submitted to DMHAS



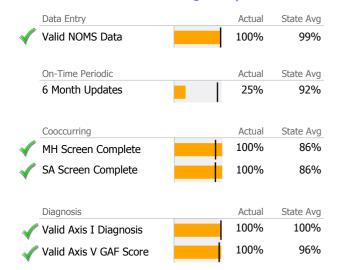
^{*} State Avg based on 1 Active Fiduciary Programs

Reporting Period: July 2016 - December 2016 (Data as of Mar 21, 2017)

Program Activity

Measure	Actual	1 Yr Ago	Variance %	
Unique Clients	10	11	-9%	
Admits	2	4	-50%	•
Discharges	4	4	0%	
Bed Days	1,354	1,158	17%	•

Data Submission Quality



Data Colomitta del DMITAC la Mandi



Discharge Outcomes





^{*} State Avg based on 73 Active Supervised Apartments Programs

Outreach & Engagement 901-279

Marrakech Day Services

Mental Health - Case Management - Outreach & Engagement

Connecticut Dept of Mental Health and Addiction Services Program Quality Dashboard

Reporting Period: July 2016 - December 2016 (Data as of Mar 21, 2017)

Program Activity

Measure	Actual	1 Yr Ago	Variance %	
Unique Clients	30	25	20%	•
Admits	14	6	133%	•
Discharges	9	10	-10%	
Service Hours	623	713	-13%	•

Service Engagement



		Jul	Aug	Sep	Oct	Nov	Dec	% Months Submitted
Admission	S							83%
Discharge	5							67%
Services								100%
1 or more Records Submitted to DMHAS								



^{*} State Avg based on 39 Active Outreach & Engagement Programs

Reporting Period: July 2016 - December 2016 (Data as of Mar 21, 2017)

Marrakech Day Services Mental Health - Residential Services - Supervised Apartments

Program Activity

Measure	Actual	1 Yr Ago	Variance %	
Unique Clients	5	7	-29%	•
Admits	1	3	-67%	•
Discharges	2	3	-33%	•
Bed Days	521	878	-41%	•

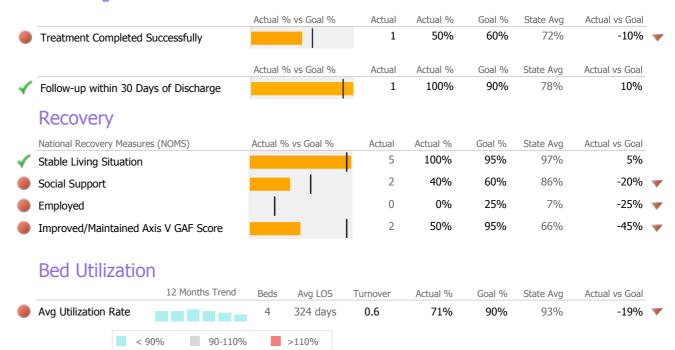
Data Submission Quality

Data Entry	Actu	ual State Avg
Valid NOMS Data	95	% 99%
On-Time Periodic	Actu	ual State Avg
6 Month Updates	0	% 92%
Cooccurring	Actu	ual State Avg
MH Screen Complete	0	% 86%
✓ SA Screen Complete	100	% 86%
Diagnosis	Actu	ual State Avg
√ Valid Axis I Diagnosis	100	% 100%
√ Valid Axis V GAF Score	100	% 96%

Data Submitted to DMHAS by Month



Discharge Outcomes





^{*} State Avg based on 73 Active Supervised Apartments Programs

SHP - Work Services - New Haven 910-271

Marrakech Day Services

Mental Health - Employment Services - Employment Services

Connecticut Dept of Mental Health and Addiction Services Program Quality Dashboard

Reporting Period: July 2016 - December 2016 (Data as of Mar 21, 2017)

Program Activity

Measure	Actual	1 Yr Ago	Variance %	
Unique Clients	24	25	-4%	
Admits	11	8	38%	•
Discharges	8	5	60%	•
Service Hours	213	429	-50%	•

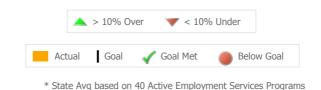
Recovery



Data Submission Quality

Data Entry	Actual	State Avg
Valid NOMS Data	100%	97%
On-Time Periodic	Actual	State Avg
6 Month Updates	100%	89%

	Jul	Aug	Sep	Oct	Nov	Dec	% Months Submitted
Admissions							83%
Discharges							83%
Services							100%



Whalley UM Taking Init 910-322

Marrakech Day Services

Mental Health - Case Management - Outreach & Engagement

Connecticut Dept of Mental Health and Addiction Services Program Quality Dashboard

Reporting Period: July 2016 - December 2016 (Data as of Mar 21, 2017)

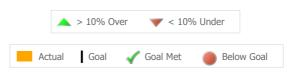
Program Activity

Measure	Actual	1 Yr Ago	Variance %	
Unique Clients	66	85	-22%	\blacksquare
Admits	21	35	-40%	•
Discharges	19	29	-34%	•
Service Hours	_	_		

Service Engagement

Homeless Outreach	Actual % vs Goal %	Actual	Actual %	Goal %	State Avg	Actual vs Goal	
✓ at least 1 Service within 180 days		21	100%	50%	92%	50% 🔺	

		Jul	Aug	Sep	Oct	Nov	Dec	% Months Submitted
Admission	S							83%
Discharges	5							100%
Services								100%
		1 or mo	ore Recor	ds Subn	nitted to	DMHAS		



^{*} State Avg based on 39 Active Outreach & Engagement Programs

Work Services - New Haven 910-270

Marrakech Day Services

Mental Health - Employment Services - Employment Services

Connecticut Dept of Mental Health and Addiction Services Program Quality Dashboard

Reporting Period: July 2016 - December 2016 (Data as of Mar 21, 2017)

Program Activity

Measure	Actual	1 Yr Ago	Variance %	
Unique Clients	106	79	34%	•
Admits	27	10	170%	•
Discharges	28	4	600%	•
Service Hours	935	1,306	-28%	•

Recovery

	National Recovery Measures (NOMS)	Actual % vs Goal %	Actual	Actual %	Goal %	State Avg	Actual vs Goal
1	Employed		44	42%	35%	44%	7%
	Service Utilization						
		Actual % vs Goal %	Actual	Actual %	Goal %	State Avg	Actual vs Goal
	Clients Receiving Services		77	99%	90%	94%	9%

Data Submission Quality

Data Entry	Actual	State Avg
√ Valid NOMS Data	100%	97%
On-Time Periodic	Actual	State Avg
6 Month Updates	100%	89%

	Jul	Aug	Sep	Oct No	ov Dec	% Months Submitted
Admissions						100%
Discharges						100%
Services						100%
	1 or n	nore Recor	ds Submit	ted to DMI	HAS	



^{*} State Avg based on 40 Active Employment Services Programs

Work Services - Stamford 910-272

Marrakech Day Services

Mental Health - Employment Services - Employment Services

Connecticut Dept of Mental Health and Addiction Services Program Quality Dashboard

Reporting Period: July 2016 - December 2016 (Data as of Mar 21, 2017)

Program Activity

Measure	Actual	1 Yr Ago	Variance %	
Unique Clients	106	108	-2%	
Admits	27	31	-13%	•
Discharges	54	13	315%	•
Service Hours	994	2,218	-55%	•

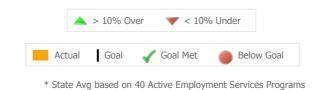
Recovery

	National Recovery Measures (NOMS)	Actual % vs Goal %	Actual	Actual %	Goal %	State Avg	Actual vs Goal
\checkmark	Employed		43	39%	35%	44%	4%
	Service Utilization						
		Actual % vs Goal %	Actual	Actual %	Goal %	State Avg	Actual vs Goal
1	Clients Receiving Services		55	100%	90%	94%	10%

Data Submission Quality

Data Entry	Actual	State Avg
Valid NOMS Data	100%	97%
On-Time Periodic	Actual	State Avg
6 Month Updates	100%	89%

	Ju	l Aug	Sep	Oct	Nov	Dec	% Months Submitted
Admissions							100%
Discharges							100%
Services							100%
	1 or	more Rec	ords Sul	bmitted 1	o DMHA	S	



YAS Discretionary Discharge Fiduciary

Marrakech Day Services

Mental Health - Other - Fiduciary

Connecticut Dept of Mental Health and Addiction Services Program Quality Dashboard

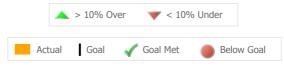
Reporting Period: July 2016 - December 2016 (Data as of Mar 21, 2017)

Program Activity

Measure	Actual	1 Yr Ago	Variance %
Unique Clients	0		
Admits	-	-	
Discharges	-	-	
Service Hours	-	-	

	Jul	Aug	Sep	Oct	Nov	Dec	% Months Submitted
Admissions							0%
Discharges							0%
	4	D	ala Calan	.tre - d r -	DMIIAC		





^{*} State Avg based on 1 Active Fiduciary Programs

YAS Vocational Program

Marrakech Day Services

Mental Health - Employment Services - Employment Services

Connecticut Dept of Mental Health and Addiction Services Program Quality Dashboard

Reporting Period: July 2016 - December 2016 (Data as of Mar 21, 2017)

Program Activity

Measure	Actual	1 Yr Ago	Variance %	
Unique Clients	11	3	267%	•
Admits	4	2	100%	•
Discharges	2	-		
Service Hours	75	-		

Recovery



Data Submission Quality

_	Data Entry	Actual	State Avg
	Valid NOMS Data	100%	97%
	On-Time Periodic	Actual	State Avg
	6 Month Updates	100%	89%

	Jul	Aug	Sep	Oct	Nov	Dec	% Months Submitted
Admissions							67%
Discharges							33%
Services							50%
	1 or more Records Submitted to DMHAS						

