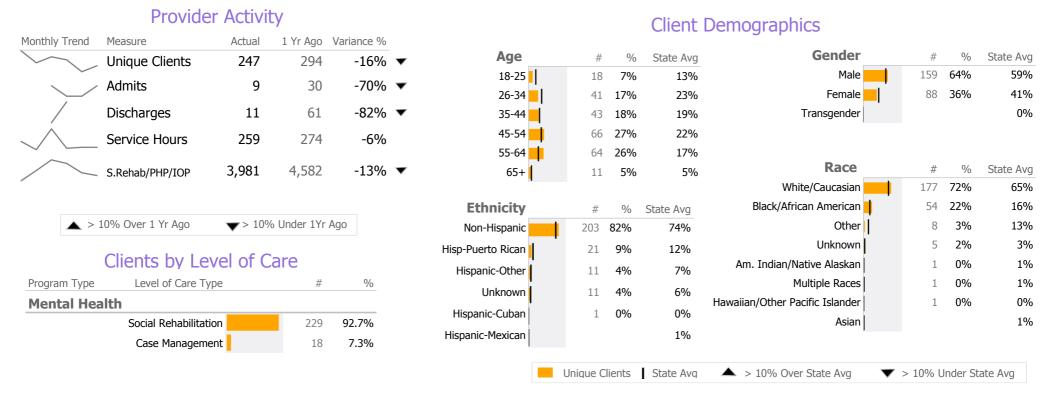
## **Human Resource Development Agency**

Naugatuck, CT

Connecticut Dept of Mental Health and Addiction Services Provider Quality Dashboard

Reporting Period: July 2016 - December 2016 (Data as of Mar 21, 2017)



Survey Data Not Available

## **Discovery Drop In Ctr 511-280**

Human Resource Development Agency

Mental Health - Social Rehabilitation - Social Rehabilitation

Connecticut Dept of Mental Health and Addiction Services Program Quality Dashboard

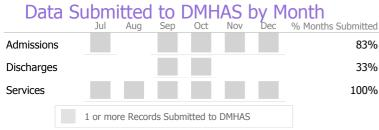
Reporting Period: July 2016 - December 2016 (Data as of Mar 21, 2017)

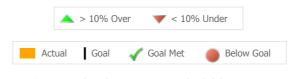
# **Program Activity**

Measure	Actual	1 Yr Ago	Variance %	
Unique Clients	229	266	-14%	•
Admits	8	16	-50%	•
Discharges	7	52	-87%	•
Service Hours	-	-		
Social Rehab/PHP/IOP Days	3,981	4,582	-13%	▼

## Service Utilization







<sup>\*</sup> State Avg based on 37 Active Social Rehabilitation Programs

### **SOAR 511-271**

Human Resource Development Agency

Mental Health - Case Management - Outreach & Engagement

Connecticut Dept of Mental Health and Addiction Services Program Quality Dashboard

Reporting Period: July 2016 - December 2016 (Data as of Mar 21, 2017)

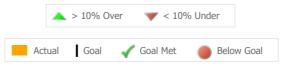
# **Program Activity**

Measure	Actual	1 Yr Ago	Variance %
Unique Clients	18	29	-38% <b>▼</b>
Admits	1	14	-93% <b>▼</b>
Discharges	4	9	<b>-56%</b> ▼
Service Hours	259	274	-6%

# Service Engagement







<sup>\*</sup> State Avg based on 39 Active Outreach & Engagement Programs