Reporting Period: July 2016 - December 2016 (Data as of Mar 21, 2017)

Provider Activity

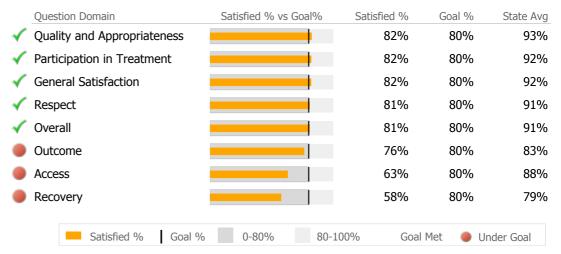




Clients by Level of Care

Program Type	Level of Care Type	#	%
Mental Healt	h		
	Outpatient	186	48.7%
	Other	72	18.8%
	Case Management	60	15.7%
	Inpatient Services	32	8.4%
	Residential Services	32	8.4%

Consumer Satisfaction Survey (Based on 1,039 FY16 Surveys)



Client Demographics

Age	#	%	State Avg	Gender	#	%	State Avg
18-25	72	19%	13%	Male Male	189	51%	59%
26-34	56	15%	23%	Female 🔠	185	49%	41%
35-44	56	15%	19%	Transgender			0%
45-54	71	19%	22%				
55-64	71	19%	17%				
65+	49	13%	5%	Race	#	%	State Avg
				White/Caucasian	144	38%	▼ 65%
Ethnicity	#	%	State Avg	Other 📙	92	24%	13 %
Non-Hispanic	213	56%	▼ 74%	Unknown <mark> -</mark>	91	24%	▲ 3%
Hisp-Puerto Rican	129	34%	12%	Black/African American	48	13%	16%
Hispanic-Other	28	7%	7%	Asian	3	1%	1%
Unknown	7	2%	6%	Multiple Races	1	0%	1%
·				Am. Indian/Native Alaskan			1%
Hispanic-Mexican	2	1%	1%	Hawaiian/Other Pacific Islander			0%
Hispanic-Cuban			0%	,			
	Unique C	lients	State Avg	▲ > 10% Over State Avg	> 10% \	Jnder S	tate Avg

Eli's Retreat 610242

Hartford Hospital

Mental Health - Residential Services - MH Intensive Res. Rehabilitation

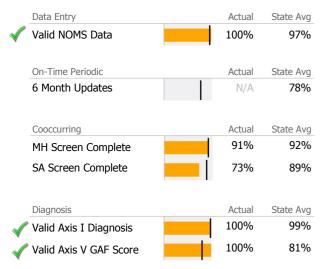
Connecticut Dept of Mental Health and Addiction Services Program Quality Dashboard

Reporting Period: July 2016 - December 2016 (Data as of Mar 21, 2017)

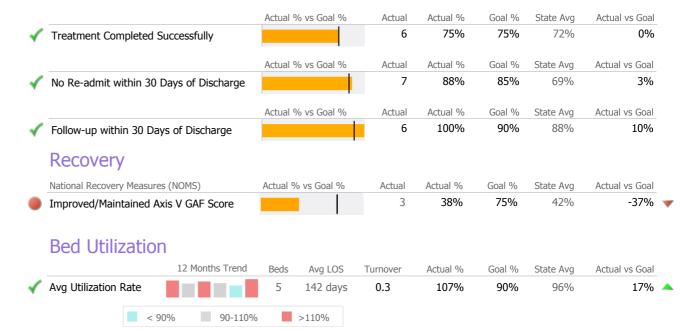
Program Activity

Measure	Actual	1 Yr Ago	Variance %	
Unique Clients	14	8	75%	•
Admits	9	3	200%	•
Discharges	8	3	167%	•
Bed Days	988	818	21%	•

Data Submission Quality



Discharge Outcomes



Data Submitted to DMHAS by Month





^{*} State Avg based on 12 Active MH Intensive Res. Rehabilitation Programs

Connecticut Dept of Mental Health and Addiction Services Program Quality Dashboard

Reporting Period: July 2016 - December 2016 (Data as of Mar 21, 2017)

Program Activity

Measure	Actual	1 Yr Ago	Variance %	
Unique Clients	186	210	-11%	•
Admits	-	-		
Discharges	-	8	-100%	•
Service Hours	_	_		

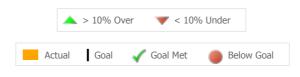
Data Submission Quality

		- /	
Data Entry		Actual	State Avg
Valid NOMS Data		N/A	93%
On-Time Periodic		Actual	State Avg
6 Month Updates		0%	58%
Cooccurring		Actual	State Avg
MH Screen Complete		0%	83%
SA Screen Complete	ĺ	0%	81%
Diagnosis		Actual	State Avg
✓ Valid Axis I Diagnosis		99%	97%
✓ Valid Axis V GAF Score		100%	87%
₩			

Discharge Outcomes

	Actual % vs Goal %	Actual	Actual %	Goal %	State Avg	Actual vs Goal	
Treatment Completed Successfully		N/A	N/A	50%	39%	N/A	
Recovery							
National Recovery Measures (NOMS)	Actual % vs Goal %	Actual	Actual %	Goal %	State Avg	Actual vs Goal	
Employed		0	0%	30%	20%	-30%	_
Social Support		0	0%	60%	66%	-60%	_
Improved/Maintained Axis V GAF Score	<u> </u>	0	0%	75%	49%	-75%	_
Stable Living Situation	·	0	0%	95%	82%	-95%	_
Service Utilization							
	Actual % vs Goal %	Actual	Actual %	Goal %	State Avg	Actual vs Goal	
Clients Receiving Services		0	0%	90%	79%	N/A	
Service Engagement							
Outpatient	Actual % vs Goal %	Actual	Actual %	Goal %	State Avg	Actual vs Goal	
2 or more Services within 30 days		0	0%	75%	64%	-75%	_

Data Submitted to DMHAS by Month
Jul Aug Sep Oct Nov Dec % Months Submitted Admissions 0% Discharges 0% Services 0% 1 or more Records Submitted to DMHAS



^{*} State Avg based on 93 Active Standard Outpatient Programs

Schizophrenia Rehab. Program

Hartford Hospital

Mental Health - Other - Other

Connecticut Dept of Mental Health and Addiction Services Program Quality Dashboard

Reporting Period: July 2016 - December 2016 (Data as of Mar 21, 2017)

Program Activity

Measure	Actual	1 Yr Ago	Variance %	
Unique Clients	72	75	-4%	
Admits	9	16	-44%	•
Discharges	20	13	54%	•

Data Submitted to DMHAS by Month
Jul Aug Sep Oct Nov Dec % Months Submitted

Admissions
Discharges

1 or more Records Submitted to DMHAS



^{*} State Avg based on 14 Active Other Programs

Todd House Group Res. 624-240

Hartford Hospital

Mental Health - Residential Services - MH Intensive Res. Rehabilitation

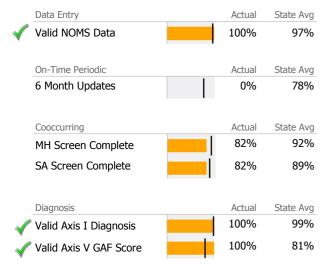
Connecticut Dept of Mental Health and Addiction Services Program Quality Dashboard

Reporting Period: July 2016 - December 2016 (Data as of Mar 21, 2017)

Program Activity

Measure	Actual	1 Yr Ago	Variance %	
Unique Clients	20	19	5%	
Admits	7	6	17%	•
Discharges	5	6	-17%	•
Bed Days	2,680	2,329	15%	•

Data Submission Quality




Data Submitted to DMHAS by Month



Discharge Outcomes

Avg Utilization Rate

< 90%



Avg LOS

573 days

>110%

Turnover

0.4

Actual %

91%

Goal %

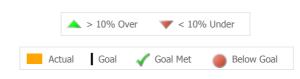
90%

State Avg

96%

Actual vs Goal

1%



Beds

16

12 Months Trend

90-110%

^{*} State Avg based on 12 Active MH Intensive Res. Rehabilitation Programs

Young Adult Case Management

Hartford Hospital

Mental Health - Case Management - Standard Case Management

Connecticut Dept of Mental Health and Addiction Services
Program Quality Dashboard

Reporting Period: July 2016 - December 2016 (Data as of Mar 21, 2017)

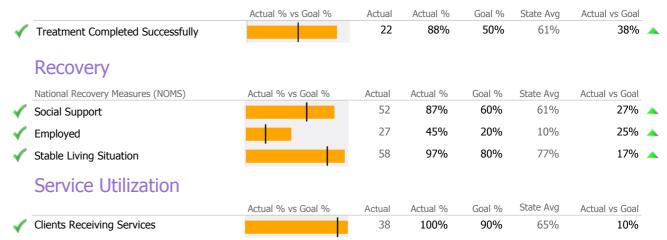
Program Activity

Measure	Actual	1 Yr Ago	Variance %	
Unique Clients	60	58	3%	
Admits	19	23	-17%	•
Discharges	25	15	67%	•
Service Hours	1.817	2,125	-15%	_

Data Submission Quality

	Data Entry	Actual	State Avg
	Valid NOMS Data	100%	96%
	On-Time Periodic	Actual	State Avg
	6 Month Updates	35%	62%

Discharge Outcomes



Data Submitted to DMHAS by Month

	Jul	Aug	Sep	Oct	Nov	Dec	% Months Submitted
Admissions							100%
Discharges							100%
Services							100%
	1 or mo	re Recor	ds Subm	nitted to	DMHAS		



^{*} State Avg based on 31 Active Standard Case Management Programs