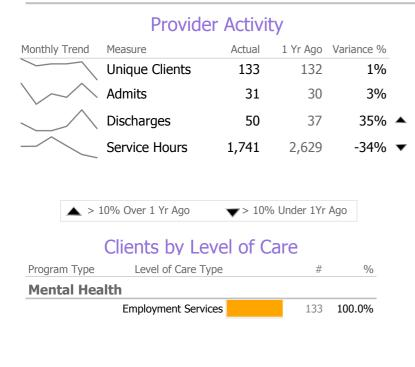
Easter Seal Goodwill Ind. Rehab. Center Inc.

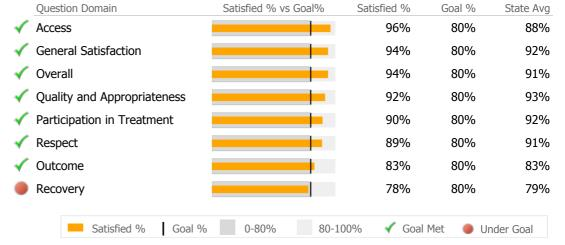
New Haven, CT

Connecticut Dept of Mental Health and Addiction Services Provider Ouality Dashboard

Reporting Period: July 2016 - December 2016 (Data as of Mar 21, 2017)



Consumer Satisfaction Survey (Based on 50 FY16 Surveys)



Client Demographics

Age	#	%	State Avg	Gender	#	%	State Avg
18-25	15	11%	13%	Male 🗾	82	62%	59%
26-34	32	24%	23%	Female	50	38%	41%
35-44	27	20%	19%	Transgender			0%
45-54	27	20%	22%				
55-64 📕	28	21%	17%				
65+	3	2%	5%	Race	#	%	State Avg
				White/Caucasian 📒 📔	61	46%	▼ 65%
Ethnicity	#	%	State Avg	Black/African American	56	42%	▲ 16%
Non-Hispanic	116	87%	▲ 74%	Multiple Races	7	5%	1%
Hisp-Puerto Rican	12	9%	12%	Other	7	5%	13%
Hispanic-Other	4	3%	7%	Am. Indian/Native Alaskan	1	1%	1%
Unknown	1	1%	6%	Asian	1	1%	1%
l l	-	270		Hawaiian/Other Pacific Islander			0%
Hispanic-Cuban			0%	Unknown			3%
Hispanic-Mexican			1%				
— (Jnique C	lients	State Avg	▲ > 10% Over State Avg	" > 10% l	Inder S	tate Avg

IDEA-Work Services New Haven 906-270

Easter Seal Goodwill Ind. Rehab. Center Inc. Mental Health - Employment Services - Employment Services

Connecticut Dept of Mental Health and Addiction Services


Program Quality Dashboard

Reporting Period: July 2016 - December 2016 (Data as of Mar 21, 2017)

Program Activity

Measure	Actual	1 Yr Ago	Variance %
Unique Clients	109	107	2%
Admits	27	26	4%
Discharges	45	29	55% 🔺
Service Hours	1,349	2,219	-39% 🔻

Data Submission Quality



Data Submitted to DMHAS by Month

		Jul	Aug	Sep	Oct	Nov	Dec	% Months Submitted
Admission	S							100%
Discharges	5							100%
Services								100%
1 or more Records Submitted to DMHAS								

Recovery

National Recovery Measures (NOMS)	Actual % vs Goal %	Actual	Actual %	Goal %	State Avg	Actual vs Goal
Employed		38	34%	35%	44%	-1%
Service Utilization						
	Actual % vs Goal %	Actual	Actual %	Goal %	State Avg	Actual vs Goal
Clients Receiving Services		66	100%	90%	94%	10%

▲ > 10% Over ▼ < 10% Under Actual Goal ✔ Goal Met ● Below Goal

* State Avg based on 40 Active Employment Services Programs

Easter Seal Goodwill Ind. Rehab. Center Inc. Mental Health - Employment Services - Employment Services

Connecticut Dept of Mental Health and Addiction Services Program Quality Dashboard

Reporting Period: July 2016 - December 2016 (Data as of Mar 21, 2017)

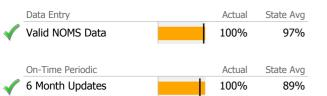
Program Activity

Measure	Actual	1 Yr Ago	Variance %
Unique Clients	24	25	-4%
Admits	4	4	0%
Discharges	5	8	-38% 🔻
Service Hours	392	410	-4%


Recovery

	National Recovery Measures (NOMS)	Actual % vs Goal %	Actual	Actual %	Goal %	State Avg	Actual vs Goal	
\checkmark	Employed		14	56%	35%	44%	21%	
	Service Utilization							
		Actual % vs Goal %	Actual	Actual %	Goal %	State Avg	Actual vs Goal	
\checkmark	Clients Receiving Services		19	95%	90%	94%	5%	

Data Submission Quality



Data Submitted to DMHAS by Month



	\$	> 10% Ove	r	▼ < 10%	Unde	er
Ac	tual	Goal	<	Goal Met		Below Goal

* State Avg based on 40 Active Employment Services Programs

Program Activity

Measure	Actual	1 Yr Ago	Variance %
Unique Clients	0		
Admits	-	-	
Discharges	-	-	
Service Hours	-	-	

Data Submitted to DMHAS by Month

	Jul	Aug	Sep	Oct	Nov	Dec	% Months Submitted
Admissions							0%
Discharges							0%

	> 10% 0	ver 🛛 🔻 < 10%	6 Under	
Actual	Goal	🞻 Goal Met	Below Goa	I

* State Avg based on 39 Active Outreach & Engagement Programs