#### **Connecticut Counseling Centers Inc.**

Norwalk, CT

Connecticut Dept of Mental Health and Addiction Services Provider Quality Dashboard

Reporting Period: July 2016 - December 2016 (Data as of Mar 21, 2017)

# **Provider Activity**





#### Clients by Level of Care

Program Type	#	%		
Addiction				
Medicat	ion Assisted Treatment		2,163	100.0%

#### Consumer Satisfaction Survey

(Based on 351 FY16 Surveys)



### **Client Demographics**

Age	#	%	State Avg	Gender	#	%	State Avg
18-25	171	8%	13%	Male	1,299	60%	59%
26-34	644	30%	23%	Female 🔀	860	40%	41%
35-44	548	25%	19%	Transgender			0%
45-54	445	21%	22%				
55-64	300	14%	17%				
65+	55	3%	5%	Race	#	%	State Avg
				White/Caucasian	1,842	85%	<b>▲</b> 65%
<b>Ethnicity</b>	#	%	State Avg	Other <b>I</b>	155	7%	13%
Non-Hispanic	1,586	73%	74%	Black/African American	152	7%	16%
Unknown	283	13%	6%	Am. Indian/Native Alaskan	4	0%	1%
Hisp-Puerto Rican	201	9%	12%	Asian	4	0%	1%
Hispanic-Other	90	4%	7%	Hawaiian/Other Pacific Islander	4	0%	0%
				Unknown	2	0%	3%
Hispanic-Cuban	2	0%	0%	Multiple Races			1%
Hispanic-Mexican	1	0%	1%	·			
	Unique (	Clients	State Avg	▲ > 10% Over State Avg	> 10% L	Inder S	tate Avg

#### **Dnbry MM 1.3 051723**

Connecticut Counseling Centers Inc.

Addiction - Medication Assisted Treatment - Methadone Maintenance

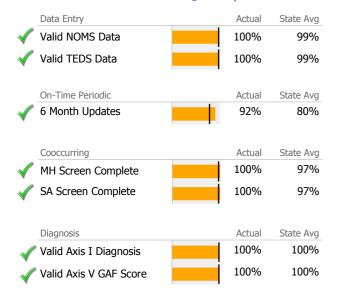
Connecticut Dept of Mental Health and Addiction Services Program Quality Dashboard

Reporting Period: July 2016 - December 2016 (Data as of Mar 21, 2017)

## **Program Activity**

Measure	Actual	1 Yr Ago	Variance %	
Unique Clients	699	552	27%	•
Admits	161	161	0%	
Discharges	116	86	35%	•
Service Hours	6,036	6,007	0%	

# **Data Submission Quality**

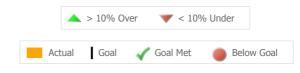


#### **Discharge Outcomes**









<sup>\*</sup> State Avg based on 28 Active Methadone Maintenance Programs

Addiction - Medication Assisted Treatment - Methadone Maintenance

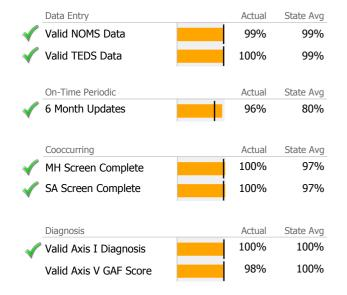
Connecticut Dept of Mental Health and Addiction Services Program Quality Dashboard

Reporting Period: July 2016 - December 2016 (Data as of Mar 21, 2017)

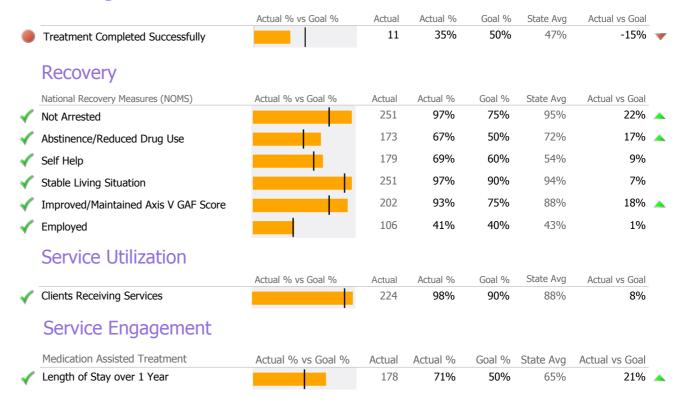
### **Program Activity**

Measure	Actual	1 Yr Ago	Variance %	
Unique Clients	251	244	3%	
Admits	48	53	-9%	
Discharges	31	33	-6%	
Service Hours	2,816	3,267	-14%	•

## **Data Submission Quality**

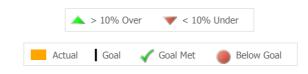


### **Discharge Outcomes**



## Data Submitted to DMHAS by Month

	Jul	Aug	Sep	Oct	Nov	Dec	% Months Submitted
Admissions							100%
Discharges							100%
Services							100%
	1 or mo	ore Recor	ds Subm	nitted to	DMHAS		



<sup>\*</sup> State Avg based on 28 Active Methadone Maintenance Programs

#### Waterbury MM 100447

Connecticut Counseling Centers Inc.

Addiction - Medication Assisted Treatment - Methadone Maintenance

## Connecticut Dept of Mental Health and Addiction Services Program Quality Dashboard

Reporting Period: July 2016 - December 2016 (Data as of Mar 21, 2017)

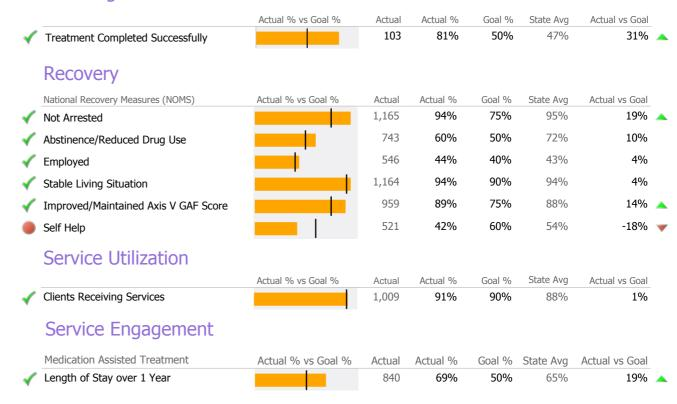
## **Program Activity**

Measure	Actual	1 Yr Ago	Variance %	
Unique Clients	1,219	1,069	14%	•
Admits	194	213	-9%	
Discharges	127	143	-11%	•
Service Hours	7,512	6,477	16%	•

## **Data Submission Quality**

Data Entry	Actual	State Avg
√ Valid NOMS Data	100%	99%
√ Valid TEDS Data	100%	99%
On-Time Periodic	Actual	State Avg
√ 6 Month Updates	89%	80%
Cooccurring	Actual	State Avg
✓ MH Screen Complete	100%	97%
✓ SA Screen Complete	100%	97%
Diagnosis	Actual	State Avg
Valid Axis I Diagnosis	99%	100%
Valid Axis V GAF Score	99%	100%

#### **Discharge Outcomes**



# Data Submitted to DMHAS by Month

	Jul	Aug	Sep	Oct	Nov	Dec	% Months Submitted
Admissions							100%
Discharges							100%
Services							100%
	1 or mo	re Recor	ds Subn	nitted to	DMHAS		



<sup>\*</sup> State Avg based on 28 Active Methadone Maintenance Programs