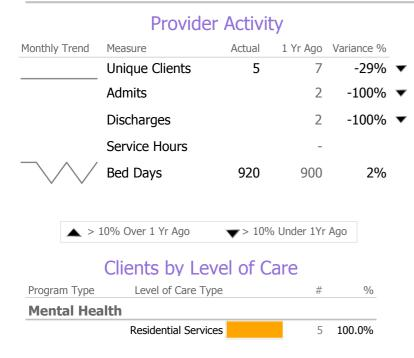
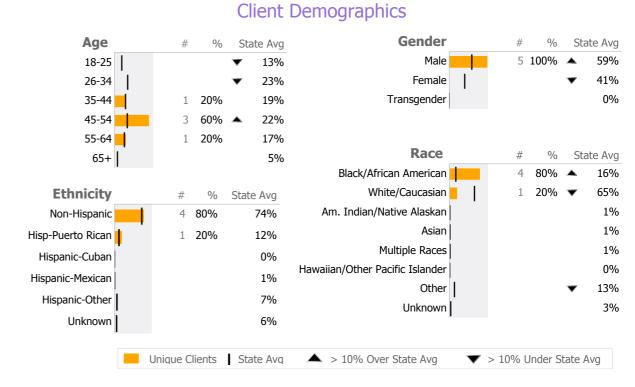
Applied Behavioral Rehab Research Institute Inc

Bridgeport, CT

Connecticut Dept of Mental Health and Addiction Services
Provider Quality Dashboard

Reporting Period: July 2016 - December 2016 (Data as of Mar 21, 2017)





Survey Data Not Available

Homes for the Brave 134-250

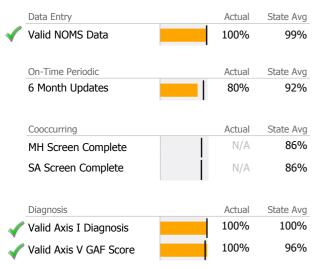
Applied Behavioral Rehab Research Institute Inc Mental Health - Residential Services - Supervised Apartments Connecticut Dept of Mental Health and Addiction Services Program Quality Dashboard

Reporting Period: July 2016 - December 2016 (Data as of Mar 21, 2017)

Program Activity

Measure	Actual	1 Yr Ago	Variance %	
Unique Clients	5	7	-29%	•
Admits	-	2	-100%	•
Discharges	-	2	-100%	•
Bed Days	920	900	2%	

Data Submission Quality



Discharge Outcomes

		Actual % vs Goal %	Actual	Actual %	Goal %	State Avg	Actual vs Goal	
	Treatment Completed Successfully		N/A	N/A	60%	72%	N/A	
		Actual % vs Goal %	Actual	Actual %	Goal %	State Avg	Actual vs Goal	
	Follow-up within 30 Days of Discharge		N/A	N/A	90%	78%	N/A	
	Recovery							
	National Recovery Measures (NOMS)	Actual % vs Goal %	Actual	Actual %	Goal %	State Avg	Actual vs Goal	
√	Social Support		5	100%	60%	86%	40%	_
√	Stable Living Situation		5	100%	95%	97%	5%	
	Employed		1	20%	25%	7%	-5%	
	Improved/Maintained Axis V GAF Score		0	0%	95%	66%	-95%	7
	Bed Utilization							
	12 Months Trend	Beds Avg LOS	Turnover	Actual %	Goal %	State Avg	Actual vs Goal	
√	Avg Utilization Rate	5 403 days	0.5	100%	90%	93%	10%	
	< 90% 90-110%	>110%						

Data Submitted to DMHAS by Month

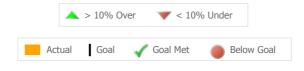
Admissions

Discharges

Oct Nov Dec % Months Submitted

0%

0%



^{*} State Avg based on 73 Active Supervised Apartments Programs