Reporting Period: July 2016 - December 2016 (Data as of Mar 21, 2017)

Provider Activity





Clients by Level of Care

Program Type	Level of Care Type	#	%
Addiction			
	Case Management	966	81.7%
	Other	216	18.3%

Consumer Satisfaction Survey (Based on 140 FY16 Surveys)



Client Demographics

Age	#	%	State Avg	Gender		#	%	State Avg
18-25	106	9%	13%	Male		637	54%	59%
26-34	387	33%	23%	Female	•	540	46%	41%
35-44	311	26%	19%	Transgender				0%
45-54	261	22%	22%					
55-64	110	9%	17%					
65+	3	0%	5%	Race		#	%	State Avg
				White/Caucasian		935	79%	▲ 65%
Ethnicity	#	%	State Avg	Black/African American		159	13%	16%
Non-Hispanic	972	83%	74%	Multiple Races		30	3%	1%
Hispanic-Other	146	12%	7%	Unknown		30	3%	3%
Unknown	34	3%	6%	Other		17	1%	▼ 13%
Hisp-Puerto Rican	25	2%	12%	Am. Indian/Native Alaskan		3	0%	1%
•				Asian		2	0%	1%
Hispanic-Cuban	1	0%	0%	Hawaiian/Other Pacific Islander		2	0%	0%
Hispanic-Mexican			1%					
Unique Clients State Avg → > 10% Over State Avg ▼ > 10% Under State Avg								

ERSC-SA CM780724

Advanced Behavioral Health

Addiction - Case Management - Standard Case Management

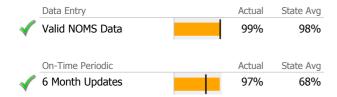
Connecticut Dept of Mental Health and Addiction Services Program Quality Dashboard

Reporting Period: July 2016 - December 2016 (Data as of Mar 21, 2017)

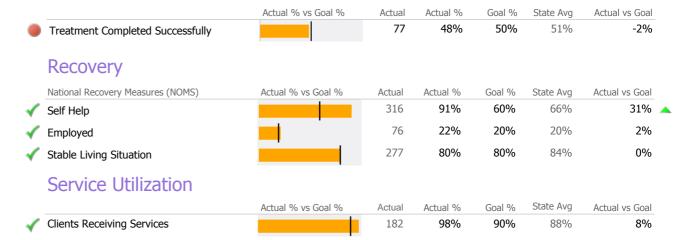
Program Activity

Measure	Actual	1 Yr Ago	Variance %	
Unique Clients	343	607	-43%	•
Admits	190	354	-46%	•
Discharges	161	350	-54%	•
Service Hours	3,920	7,527	-48%	•

Data Submission Quality



Discharge Outcomes



Data Submitted to DMHAS by Month

	Jul	Aug	Sep	Oct	Nov	Dec	% Months Submitted
Admissions							100%
Discharges							83%
Services							100%



^{*} State Avg based on 17 Active Standard Case Management Programs

GAInten.Case Mgmt780725

Advanced Behavioral Health

Addiction - Case Management - Intensive Case Management

Connecticut Dept of Mental Health and Addiction Services Program Quality Dashboard

Reporting Period: July 2016 - December 2016 (Data as of Mar 21, 2017)

Program Activity

Measure	Actual	1 Yr Ago	Variance %	
Unique Clients	626	903	-31%	•
Admits	375	552	-32%	•
Discharges	360	538	-33%	•
Service Hours	8,398	14,605	-42%	•

Data Submission Quality

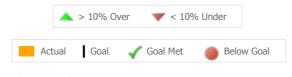
Data Entry	Actual	State Avg
√ Valid NOMS Data	97%	97%
On-Time Periodic	Actual	State Avg
6 Month Updates	55%	55%

Recovery

	National Recovery Measures (NOMS)	Actual % vs Goal %	Actual	Actual %	Goal %	State Avg	Actual vs Goal
\checkmark	Abstinence/Reduced Drug Use		441	68%	50%	69%	18% 🔺
1	Self Help		497	77%	60%	78%	17% 🔺
	Employed	<u> </u>	88	14%	20%	14%	-6%
	Stable Living Situation		417	65%	80%	66%	-15%
	Service Utilization						
		Actual % vs Goal %	Actual	Actual %	Goal %	State Avg	Actual vs Goal
	Clients Receiving Services		241	85%	90%	85%	-5%

Data Submitted to DMHAS by Month

	Jul	Aug	Sep	Oct	Nov	Dec	% Months Submitted
Admissions							100%
Discharges							100%
Services							100%
	1 or mo						



^{*} State Avg based on 1 Active Intensive Case Management Programs

NHDTP

Advanced Behavioral Health

Mental Health - Case Management - Standard Case Management

Connecticut Dept of Mental Health and Addiction Services Program Quality Dashboard

Reporting Period: July 2016 - December 2016 (Data as of Mar 21, 2017)

Program Activity

Measure	Actual	1 Yr Ago	Variance %
Unique Clients	0		
Admits	-	-	
Discharges	-	-	
Service Hours	_	_	

Data Submission Quality

Data Entry	Actual	State Avg
Valid NOMS Data	N/A	96%
On-Time Periodic	Actual	State Avg
6 Month Updates	N/A	62%

Discharge Outcomes

	Actual % vs Goal %	Actual	Actual %	Goal %	State Avg	Actual vs Goal	
Treatment Completed Successfully		N/A	N/A	50%	61%	N/A	
Recovery							
National Recovery Measures (NOMS)	Actual % vs Goal %	Actual	Actual %	Goal %	State Avg	Actual vs Goal	
Employed		N/A	N/A	20%	10%	-20%	_
Social Support	·	N/A	N/A	60%	61%	-60%	_
Stable Living Situation	· I	N/A	N/A	80%	77%	-80%	V
Service Utilization							
	Actual % vs Goal %	Actual	Actual %	Goal %	State Avg	Actual vs Goal	
Clients Receiving Services		N/A	N/A	90%	65%	N/A	_

Data Submitted to DMHAS by Month
Jul Aug Sep Oct Nov Dec % Months Submitted

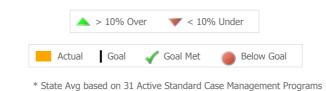
Admissions

Discharges

Jul Aug Sep Oct Nov Dec % Months Submitted

0%

0%



Womens Recovery Spec 780733

Advanced Behavioral Health

Addiction - Other - Conversion

Connecticut Dept of Mental Health and Addiction Services Program Quality Dashboard

Reporting Period: July 2016 - December 2016 (Data as of Mar 21, 2017)

Program Activity

Measure	Actual	1 Yr Ago	Variance %	
Unique Clients	216	251	-14%	•
Admits	76	113	-33%	•
Discharges	109	107	2%	

Data Submitted to DMHAS by Month

Duta	Jubili	ILLCU				Dy i	TOTTCTT
	Jul	Aug	Sep	Oct	Nov	Dec	% Months Submitted
Admissions							100%
Discharges							100%
1 or more Records Submitted to DMHAS							



^{*} State Avg based on 2 Active Conversion Programs