Natchaug Hospital

Mansfield Center, CT

Connecticut Dept of Mental Health and Addiction Services
Provider Quality Dashboard

Reporting Period: July 2016 - September 2016 (Data as of Jan 06, 2017)

Provider Activity

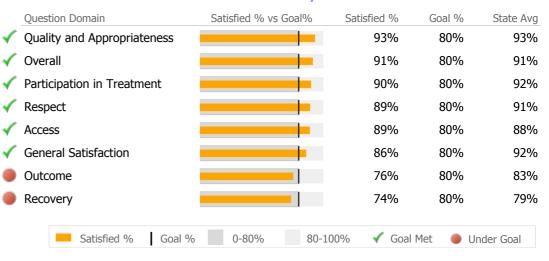




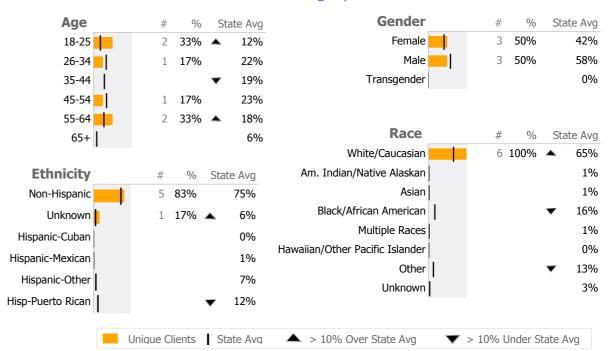
Clients by Level of Care

		Innatient Services	6	100 0%
Mental Health				
	Program Type	Level of Care Type	#	%

Consumer Satisfaction Survey (Based on 152 FY16 Surveys)



Client Demographics



189 Storrs Rd. AIP 849-110

Natchaug Hospital

Mental Health - Inpatient Services - Acute Psychiatric

Connecticut Dept of Mental Health and Addiction Services Program Quality Dashboard

Reporting Period: July 2016 - September 2016 (Data as of Jan 06, 2017)

Program Activity

Measure	Actual	1 Yr Ago	Variance %	
Unique Clients	3	5	-40%	\blacksquare
Admits	1	3	-67%	•
Discharges	-	4	-100%	•
Bed Days	215	149	44%	•

Discharge Outcomes

	Actual % vs Goal %	Actual	Actual %	Goal %	State Avg	Actual vs Goal
Treatment Completed Successfully		N/A	N/A	95%	66%	N/A
	Actual % vs Goal %	Actual	Actual %	Goal %	State Avg	Actual vs Goal
No Re-admit within 30 Days of Discharge		N/A	N/A	85%	91%	N/A
	Actual % vs Goal %	Actual	Actual %	Goal %	State Avg	Actual vs Goal
Follow-up within 30 Days of Discharge		N/A	N/A	90%	56%	N/A

Bed Utilization





^{*} State Avg based on 29 Active Acute Psychiatric Programs

Data Submitted to DMHAS by Month

	Ju	Aug	Sep	% Months Submitted
Admission	5			33%
Discharges	5			0%
1 or more Records Submitted to DMHAS				

23 Hour Obs Flex Bed 704602

Natchaug Hospital

Addiction - Inpatient Services - Observation Bed

Connecticut Dept of Mental Health and Addiction Services Program Quality Dashboard

Reporting Period: July 2016 - September 2016 (Data as of Jan 06, 2017)

Program Activity

Measure	Actual	1 Yr Ago	Variance %
Unique Clients	0		
Admits	-	-	
Discharges	-	_	

Data Submission Quality

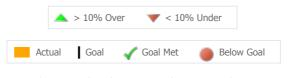
Data Entry	Actual	State Avg
Valid NOMS Data	N/A	NaN
Valid TEDS Data	N/A	NaN
On-Time Periodic	Actual	State Avg
6 Month Updates	N/A	N/A
'		
Cooccurring	Actual	State Avg
MH Screen Complete	N/A	N/A
SA Screen Complete	N/A	N/A

Data Submitted to DMHAS by Month Jul Aug Sep Month Months Submitted

Admissions 0%

Discharges 0%

1 or more Records Submitted to DMHAS



^{*} State Avg based on 0 Active Observation Bed Programs

Intermediate Care Contract

Natchaug Hospital

Mental Health - Inpatient Services - Acute Pyschiatric - Intermediate

Connecticut Dept of Mental Health and Addiction Services Program Quality Dashboard

Reporting Period: July 2016 - September 2016 (Data as of Jan 06, 2017)

Program Activity

Measure	Actual	1 Yr Ago	Variance %	
Unique Clients	3	6	-50%	•
Admits	1	4	-75%	•
Discharges	3	5	-40%	•
Bed Days	22	98	-78%	•

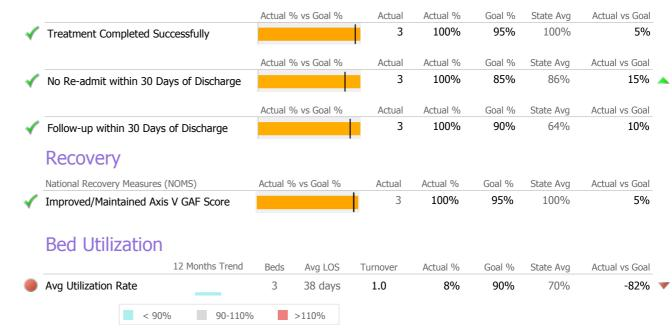
Data Submission Quality

Actual	State Avg
N/A	NaN
Actual	State Avg
N/A	N/A
Actual	State Avg
0%	0%
0%	0%
Actual	State Avg
100%	100%
100%	100%
	Actual N/A Actual 0% 0% Actual 100%

Data Submitted to DMHAS by Month



Discharge Outcomes





^{*} State Avg based on 1 Active Acute Pyschiatric - Intermediate Programs