Easter Seal Goodwill Ind. Rehab. Center Inc.

New Haven, CT

Connecticut Dept of Mental Health and Addiction Services Provider Quality Dashboard

Reporting Period: July 2016 - September 2016 (Data as of Jan 06, 2017)

Provider Activity



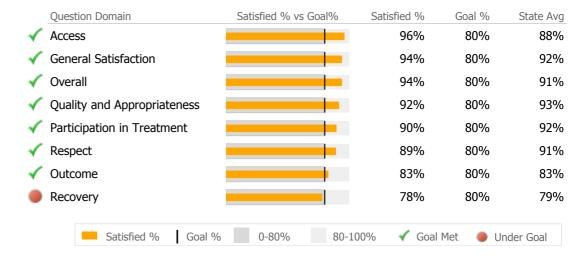


Clients by Level of Care

Program Type	Level of Care Type	#	%
Mental Health	١		
	Employment Services	119	100.0%

Consumer Satisfaction Survey (Based

(Based on 50 FY16 Surveys)



Client Demographics

Age		#	%	State Avg	Gender	#	%	State Avg
18-25		12	10%	12%	Male	75	64%	58%
26-34		29	24%	22%	Female 🔣	43	36%	42%
35-44		24	20%	19%	Transgender			0%
45-54		24	20%	23%				
55-64		27	23%	18%				
65+		3	3%	6%	Race	#	%	State Avg
					White/Caucasian	55	46%	▼ 65%
Ethnicity		#	%	State Avg	Black/African American	49	41%	1 6%
Non-Hispanic		105	88%	▲ 75%	Other	7	6%	13%
Hisp-Puerto Rican		11	9%	12%	Multiple Races	6	5%	1%
Hispanic-Other		3	3%	7%	Am. Indian/Native Alaskan	1	1%	1%
Hispanic-Cuban				0%	Asian	1	1%	1%
					Hawaiian/Other Pacific Islander			0%
Hispanic-Mexican				1%	Unknown			3%
Unknown				6%	,			
	Uni	ique Cl	lients	State Avg	▲ > 10% Over State Avg	> 10% \	Inder St	tate Avg

IDEA-Work Services New Haven 906-270

Easter Seal Goodwill Ind. Rehab. Center Inc.

Mental Health - Employment Services - Employment Services

Connecticut Dept of Mental Health and Addiction Services Program Quality Dashboard

Reporting Period: July 2016 - September 2016 (Data as of Jan 06, 2017)

Program Activity

Measure	Actual	1 Yr Ago	Variance %
Unique Clients	96	95	1%
Admits	13	13	0%
Discharges	15	22	-32% ▼
Service Hours	708	1,714	-59% ▼

Recovery

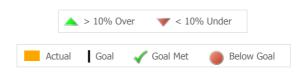
	National Recovery Measures (NOMS)	Actual % vs Goal %	Actual	Actual %	Goal %	State Avg	Actual vs Goal
	Employed		30	31%	35%	43%	-4%
	Service Utilization						
		Actual % vs Goal %	Actual	Actual %	Goal %	State Avg	Actual vs Goal
1	Clients Receiving Services		78	95%	90%	92%	5%

Data Submission Quality

Data Entry	Actual	State Avg
Valid NOMS Data	96%	97%
On-Time Periodic	Actual	State Avg
√ 6 Month Updates	100%	88%

Data Submitted to DMHAS by Month

	Jul	Aug	Sep	% Months Submitted
Admissions				100%
Discharges				100%
Services				100%
	1 or mo	re Recor	ds Subr	nitted to DMHAS



^{*} State Avg based on 40 Active Employment Services Programs

SHP-Work Services New Haven 906-271

Easter Seal Goodwill Ind. Rehab. Center Inc.

Mental Health - Employment Services - Employment Services

Connecticut Dept of Mental Health and Addiction Services Program Quality Dashboard

Reporting Period: July 2016 - September 2016 (Data as of Jan 06, 2017)

Program Activity

Measure	Actual	1 Yr Ago	Variance %	
Unique Clients	23	23	0%	
Admits	2	2	0%	
Discharges	1	2	-50%	•
Service Hours	229	239	-4%	

Recovery

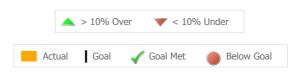
	National Recovery Measures (NOMS)	Actual % vs Goal %	Actual	Actual %	Goal %	State Avg	Actual vs Goal
1	Employed		12	52%	35%	43%	17%
	Service Utilization						
		Actual % vs Goal %	Actual	Actual %	Goal %	State Avg	Actual vs Goal
	Clients Receiving Services		22	100%	90%	92%	10%

Data Submission Quality

Data Entry	Actual	State Avg
√ Valid NOMS Data	100%	97%
On-Time Periodic	Actual	State Avg
6 Month Updates	94%	88%

Data Submitted to DMHAS by Month Submitted Month Submitted





^{*} State Avg based on 40 Active Employment Services Programs

TIC - Urban Initiative 323

Easter Seal Goodwill Ind. Rehab. Center Inc.

Mental Health - Case Management - Outreach & Engagement

Connecticut Dept of Mental Health and Addiction Services Program Quality Dashboard

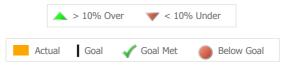
Reporting Period: July 2016 - September 2016 (Data as of Jan 06, 2017)

Program Activity

Measure	Actual	1 Yr Ago	Variance %
Unique Clients	0		
Admits	-	-	
Discharges	-	-	
Service Hours	-	-	

Data Submitted to DMHAS by Month

	Jul	Aug	Sep	% Months Submitted
Admissions				0%
Discharges				0%
	1 or mo	re Recor	ds Subr	mitted to DMHAS



^{*} State Avg based on 38 Active Outreach & Engagement Programs